

## SCHEMATIC DESIGN SET

AUGUST 26, 2019









EAST (BROAD ST.) ELEVATION

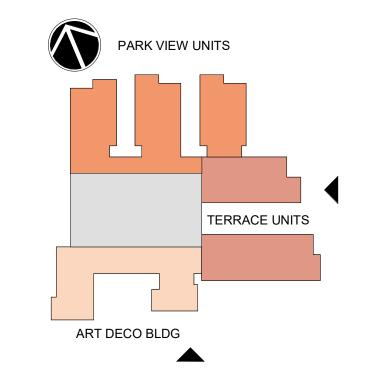
1/16" = 1'-0"

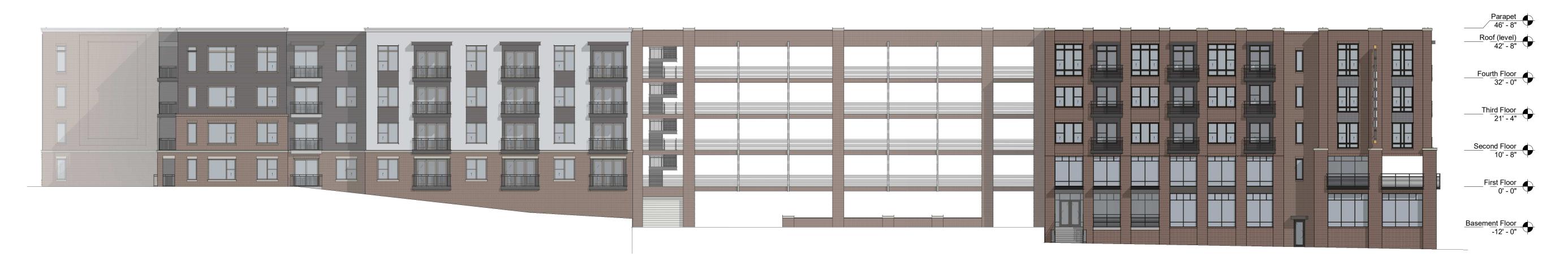
2



SOUTH (W. 1ST ST.) ELEVATION 1 1/16" = 1'-0"





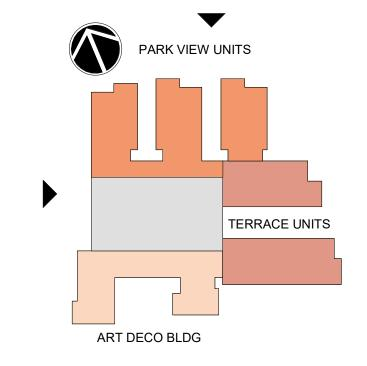


WEST (SECOND ST.) ELEVATION
1/16" = 1'-0"
2



NORTH (PARK) ELEVATION
1/16" = 1'-0"





**A2.4**