PERFORMANCE INDICATORS REPORT



4th Quarter FY 2017-18

PERFORMANCE INDICATORS REPORT 4th Quarter FY 2018

TABLE OF CONTENTS

SECTION ITEM

- I. Economic Vitality and Diversity
 - Economic Vitality and Diversity Performance Data
 - Economic Vitality and Diversity Key Work Item Summary
- II. Safe and Secure Community
 - Year-to-Date Crime Data Three Year Comparison
 - Safe and Secure Community Performance Data
 - Safe and Secure Community Key Work Item Summary
- III. Livable Neighborhoods
 - Code Enforcement Inspection and Abatement Data
 - Quarterly Permitted Construction Activity Data (>\$500,000 Value)
 - Livable Neighborhoods Performance Data
 - Livable Neighborhoods Key Work Item Summary
- IV. Healthy Environment
 - Healthy Environment Performance Data
 - Healthy Environment Key Work Item Summary
- V. Quality Transportation
 - Quality Transportation Performance Data
 - Quality Transportation Key Work Item Summary
- VI. Service Excellence
 - Purchasing Activity Data
 - City Link Dashboard
 - Human Resources Performance Summary
 - Financial Dashboard
 - Service Excellence Performance Data
 - Service Excellence Key Work Item Summary

PERFORMANCE INDICATORS REPORT 4th Quarter FY 2018

TABLE OF CONTENTS (continued)

VII. Appendix

- Violent Crime and Burglary Offenses with Firearms by Ward
- Full Quarter Code Enforcement Inspection and Abatement Reports
- Full Quarter Permitted Construction Activity Data and Report
- Quarterly Development Dashboard
- Quarterly Purchasing Approvals Between \$20,000-\$100,000
- Monthly City Link Dashboard Reports
- Human Resources Personnel Changes
- Full Key Work Item Report

SECTION I



Economic Vitality & Diversity

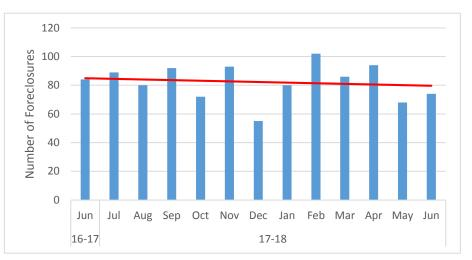
Departments:

- Business Inclusion and Advancement
- Public Assembly Facilities
- Department of Transportation Off Street Parking

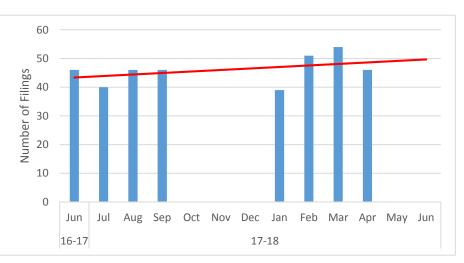
Economic Vitality and Diversity Performance Data

Forsyth County Foreclosures

- The number of residential foreclosures in Forsyth County, NC each month.
- This is a local economic indicator that indicates the number of foreclosure proceedings initiated in the local area. An increasing number of foreclosures may indicate local economic issues.



*County foreclosures are taken from statistics provided by the NC Court system.



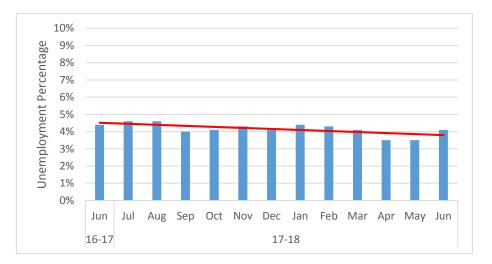
*Bankruptcy filing values are taken from statistics provided by the Federal Government.

Forsyth County Bankruptcy Filings

- The total number of bankruptcy filings (Chapter 7, 11, 12, and 13) in Forsyth County, NC.
- This is a local economic indicator that illustrates the number of bankruptcy filings. An increase in bankruptcy filings may indicate local economic issues.

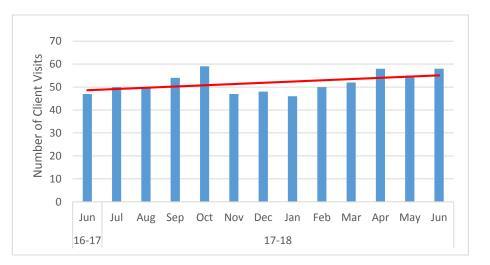
Winston-Salem Unemployment Rate

- City unemployment rate as reported by the Federal Bureau of Labor Statistics
- The local unemployment rate is considered one of the strongest local indicators of economic condition. Unemployment rates below 5% are considered good during sound economic times.



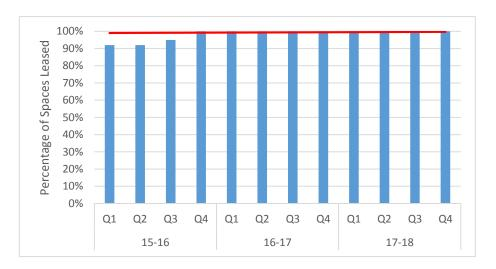
Number of Economic Development Client Visits

- This is the number of client visits recorded by Winston-Salem Business Inc. for potential economic development opportunities.
- The City seeks to diversify the local economy and provide jobs to residents. The number of client visits is an indicator of the potential for job-producing companies to begin operations in Winston-Salem.



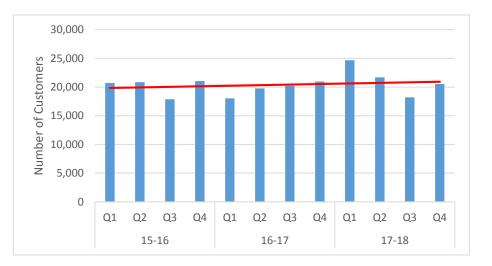
Monthly Leases in Parking Decks Department of Transportation

- Occupancy rate for leased space in City-owned parking decks
- This measure shows how well leased spaces are filled in City-owned decks. A high occupancy rate indicates strong demand for downtown parking.



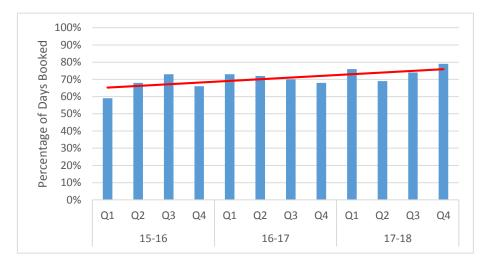
Parking Deck Hourly Customers Department of Transportation

- Number of hourly customers that use City-owned parking decks
- This measure shows the number of on-demand parking customers in City-owned decks. Increases in this measure suggest increased demand for downtown parking.



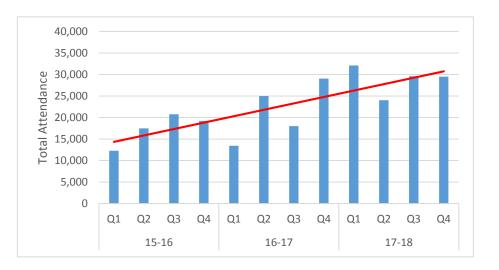
The Benton Convention Center Percent of Available Days Booked Public Assembly Facilities

- Percentage of days available that The Benton has events scheduled
- Increased bookings in The Benton help stimulate downtown economic growth and continue the revitalization of downtown. This measure also indicates the success of the marketing strategy for The Benton.

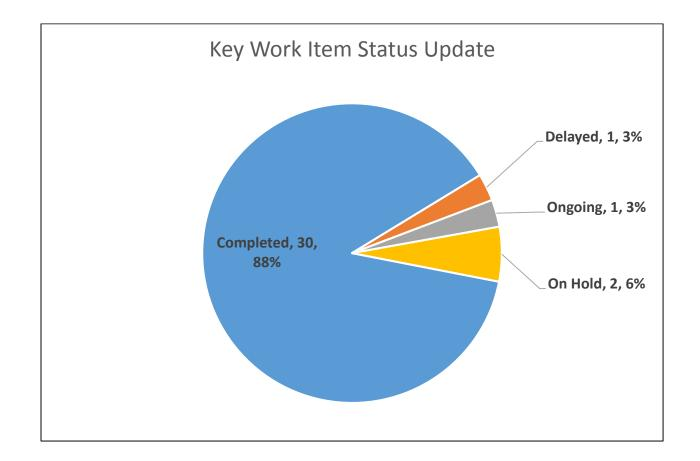


The Benton Convention Center Total Attendance Public Assembly Facilities

- Total attendance at The Benton from all events
- Increased bookings in The Benton help stimulate downtown economic growth and continue the revitalization of downtown. The number of attendees correlates with increased hotel usage and downtown foot traffic.



Economic Vitality and Diversity Key Work Item Summary



EVD Delayed or On Hold Key Work Items Listing							
<u>ID #</u>	ID # Key Work Item 5						
1515	1515 Draft proposal for M/WBE contract-based lending program						
1516	Recommend policy raising non-competitive spending threshold to \$30,000	On Hold					
1496	Report on options for reinstituting workforce development program	Delayed					

SECTION II



Safe & Secure Community

Departments:

- Fire Department
- Police Department
- Emergency Management



WINSTON-SALEM POLICE DEPARTMENT

- CRIME INCIDENTS _

CRIME STATS - THREE YEAR COMPARISON - JANUARY THROUGH JULY

		2018	2017	2016	18/17 % Chg	18/16 % Chg
		PAI	RT ONE VIOLENT	CRIMES		
MURDER		13	15	17	-13.3	-23.5
RAPE		56	69	70	-18.8	-20.0
ROBBERY		240	316	246	-24.1	-2.4
AGG. ASSAULT		1,077	1,000	825	7.7	30.5
	TOTAL	1,386	1,400	1,158	-1.0	19.7
		PAR	T ONE PROPERT	Y CRIMES		
BURGLARY		1,472	1,778	1,942	-17.2	-24.2
LARCENY		4,829	4,990	5,078	-3.2	-4.9
MV THEFT		702	758	458	-7.4	53.3
	TOTAL	7,003	7,526	7,478	-6.9	-6.4
PART ONE TOTAL		8,389	8,926	8,636	-6.0	-2.9
PART TWO TOTAL		19,135	19,995	20,068	-4.3	-4.6
TOTAL CRIME		27,524	28,921	28,704	-4.8	-4.1

Crime Review figures are preliminary. All crimes are reported based on categories and definitions conforming to Incident Based Reporting (IBR) standards. Murder, Rape, and Agg. Assault are a count of victims; MV Theft is a count of vehicles. All other crimes are a count of incident charges. Part two crimes are other crimes such as city ordinance violations, disorderly conduct, drug charges, trespassing, vandalism, weapon violations, etc. Many of these offenses are a result officers' proactive activity and investigations. For this report, the category of Murder also includes Justifiable Homicides.

Part I offenses include Murder, Rape, Robbery, Aggravated Assault, Burglary, Larceny and Motor Vehicle Theft. If any of these offenses have not occurred within the current year to date or previous year to date, that offense category will not be listed. Percentage change formula: New number minus old number divided by old number times one hundred. Listed as Not Calculable (NC) when old number is zero.

Prepared by WSPD Crime Analysis Unit

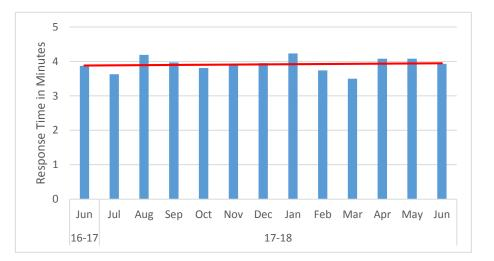
Safe and Secure Community Performance Data

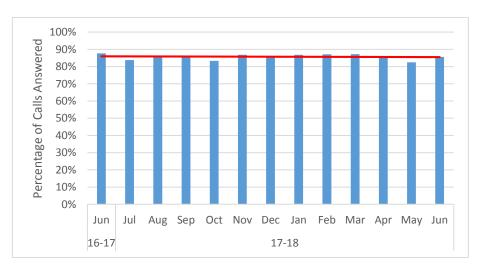
Average Police Priority 1 Call Response Time in Minutes Police Department

- Average monthly response time for the police department to priority 1 (high priority) calls for service. This is measured in minutes.
- Part of providing a Safe and Secure Community includes adequately responding to calls for service by residents and businesses located in the City. This measure shows, on average, how long it takes Police to arrive on scene.

Percentage of 911 Calls Answered within 10 Seconds Police Department

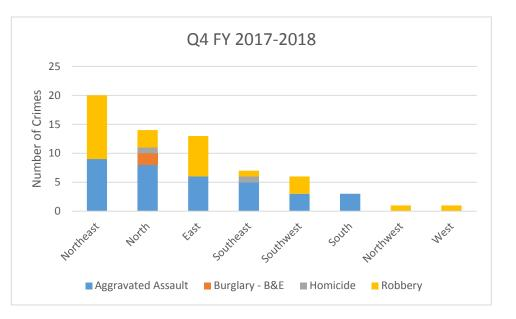
- Percentage of calls taken by Public Safety Emergency Communications that are answered within ten seconds. This is measured as a percentage of all emergency calls handled.
- In order to provide prompt service, emergency communicators need to be able to receive calls as they come in. This measure indicates how often callers have wait times longer than 10 seconds.





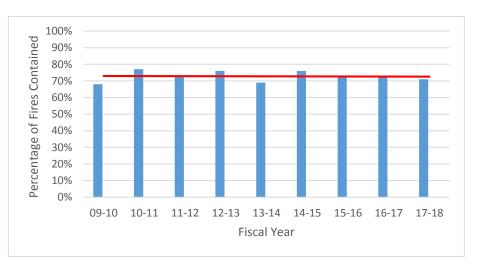
Violent Crimes and Burglary Offenses Involving a Firearm by Ward Police Department

- Number of violent crime offenses, by ward, where a firearm was reported during the crime. Color coding in the columns shows the different types of offenses.
- This data indicates the prevalence of firearms use in violent crimes. The City's Police Department implements strategies to reduce the use of firearms and violent crimes to provide a safer overall environment.



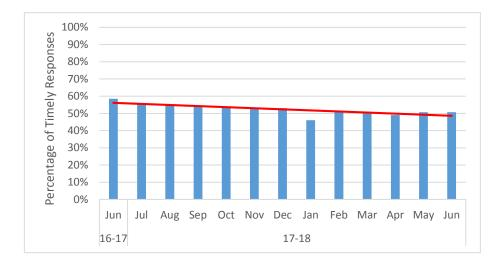
Percentage of Structure Fires Contained within the Room of Origin Fire Department

- Percentage of structure fires where the fire did not spread beyond the room of origin
- This measure illustrates how often fires are contained to the room in which they started. Containing the fire before flashover (engulfing additional rooms) significantly reduces the amount of property damage and the potential for injuries or fatalities.



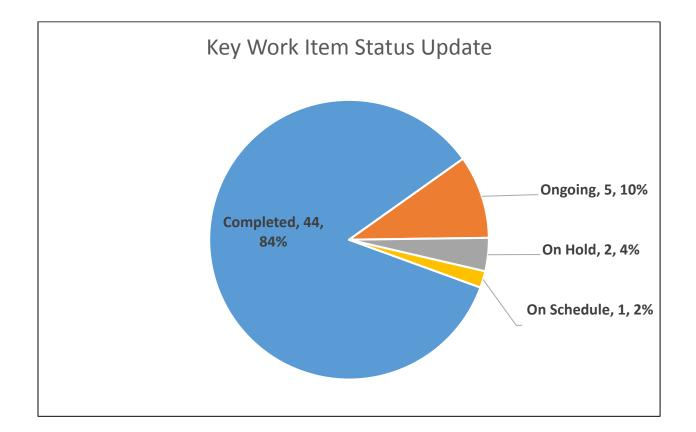
Percentage of Responses to Fire/Medical/Rescue Calls within Four Minutes Fire Department

- This is the percentage of time that the first responding unit from the Fire Department reaches the scene within four minutes of leaving the station.
- Quick, effective responses lead to better outcomes with respect to fire containment and emergency medical response.



Travel time increases in proportion to call volume, traffic volume, road construction projects, and the proliferation of traffic calming measures. Additionally, WSFD has experienced relatively high turnover in the fire engineer position. As new engineers are trained and become more comfortable with apparatus, this should be less of an issue. The Burke Mill Rd. / Hanes Mall area experiences call volume and extended travel times sufficient to skew citywide data; a new station is proposed in the 2018 bond referendum to address this deficiency.

Safe and Secure Community Key Work Item Summary



SSC Delayed or On Hold Key Work Items Listing							
<u>ID #</u>	ID # Key Work Item						
1717	Replace current obsolete Fire Department records management system.	On Hold					
1768	With assistance from the Office of Performance and Accountability, conduct a cost-benefit analysis of an in-house fire apparatus maintenance facility.	On Hold					

SECTION III



Livable Neighborhoods

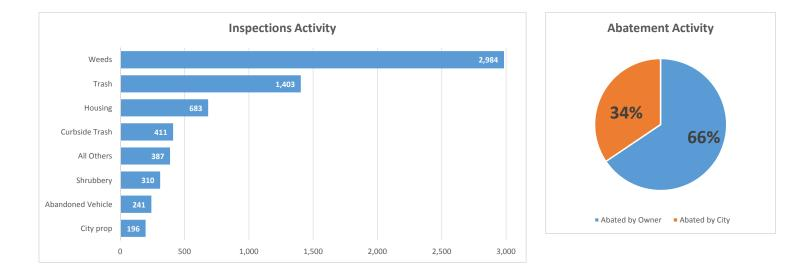
Departments:

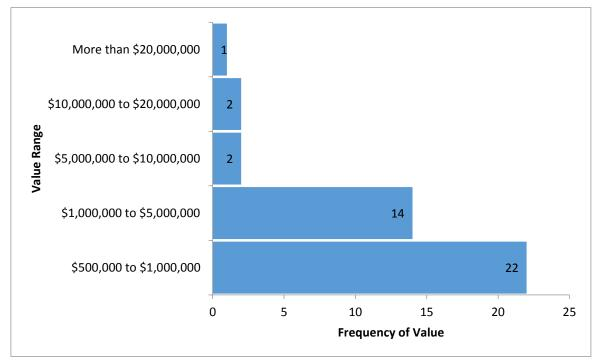
- Community Development
- Human Relations
- Recreation and Parks
- Planning and Development Services

Code Enforcement Inspection and Abatement Data

Inspections Activity - 4th Quarter Summary									
<u>Activity Type</u>	<u>East</u>	<u>North</u>	<u>Northeast</u>	<u>Northwest</u>	<u>South</u>	<u>Southeast</u>	<u>Southwest</u>	<u>West</u>	<u>Total</u>
Abondoned Vehicle - Highway	1	0	0	0	0	0	0	0	1
Abandoned Vehicle - Public Property	10	8	8	0	2	10	0	0	38
Abandoned Vehicle - Private Property	28	23	63	21	28	32	33	13	241
Animals	5	7	16	1	8	8	5	6	56
Brush	0	1	0	0	0	1	0	0	2
City Property	62	0	0	2	0	132	0	0	196
Commercial	0	0	1	0	0	0	0	0	1
Curbside Trash	46	46	116	46	48	59	27	23	411
Graffiti	7	7	4	1	3	4	1	0	27
House Number	3	3	5	1	0	3	0	0	15
Housing	146	169	136	29	71	84	34	14	683
Leaves	10	17	18	14	4	17	8	4	92
Mixed	0	0	0	0	0	0	0	0	0
No Dumping Sign	0	1	2	0	2	1	0	0	6
Rodents	4	0	4	2	5	5	8	4	32
Shrubbery	83	51	55	17	25	34	25	20	310
Sinkhole	1	0	0	0	0	0	0	0	1
Trash	168	255	553	20	75	297	23	12	1,403
Weeds	367	554	929	202	172	537	147	76	2,984
Rooming/Boarding House	1	0	0	0	0	0	0	0	1
Occupancy	0	0	0	0	0	0	0	0	0
Signs in Right-of-Way	27	8	3	2	5	13	3	1	62
Motor Vehicle Storage Yard	10	8	7	0	5	18	3	2	53
Total	979	1,158	1,920	358	453	1,255	317	175	6,615

Abatement Activity - 4th Quarter Summary									
Activity Type	East	<u>North</u>	<u>Northeast</u>	<u>Northwest</u>	<u>South</u>	<u>Southeast</u>	<u>Southwest</u>	West	<u>Total</u>
Abated by Owner	293	458	571	122	145	605	81	36	2,311
Abated by City	228	170	404	15	47	314	28	7	1,213
Total	521	628	975	137	192	919	109	43	3,524



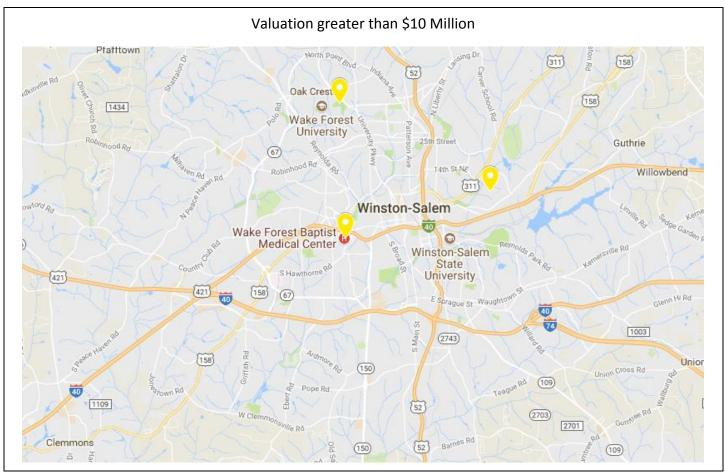


Permitted Construction Activity By Value

Permitted Construction Activity by Location





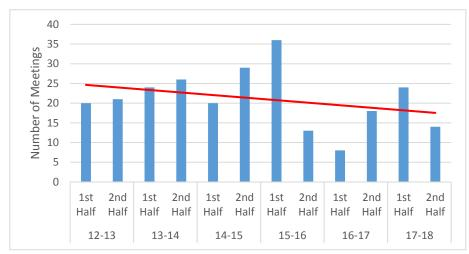


Livable Neighborhoods Performance Data

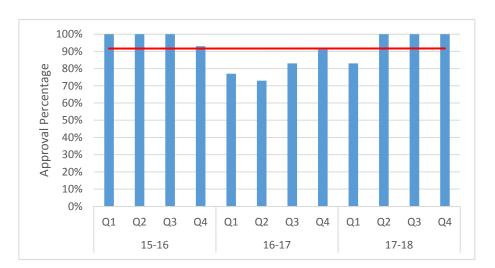
Community Outreach Meetings

Planning and Development Services

- The number of public meetings by the Planning Division where City staff provide information to and receive input from attendees
- This measure indicates how often the Planning Department is engaging the community in planning efforts. The measure can fluctuate greatly depending on the projects undertaken.



The Planning Department holds regular public meetings monthly with several boards and commissions. The data reported in this measure includes all specially scheduled meetings held outside of the regular monthly meetings. The number of special meetings fluctuates over time based on the number and types of projects considered. Special meetings are often due to community demand and/or requests for more information related to the impact of a particular project. There have been fewer meeting requests recently due to the completion of the recent area plans. Staff expects to see an increase in future years.



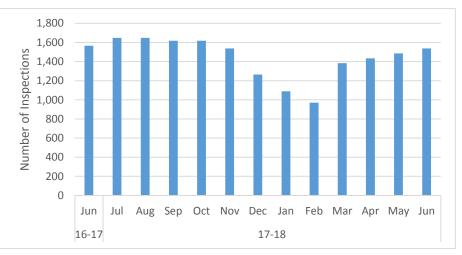
Percentage of Approved Rezonings Meeting Goals & Policies of the Legacy Comprehensive Plan (or Other Applicable Plan/Policy) Planning and Development Services

- Measures the percentage of rezoning cases decided by the elected bodies consistent with approved plans and current legislation
- This measure indicates how often decisions are made that are consistent with stated policies. Lower percentages may suggest that plan goals and policies need to be revisited.

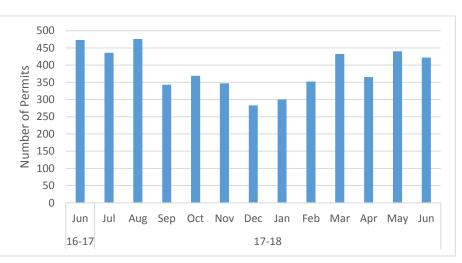
* The red line on the graph is a trend line.

Number of Field Inspections Conducted for Building Construction Work Performed Planning and Development Services

- Measures the number of inspections conducted by city inspectors each month
- The number of inspections performed is a local economic indicator of construction activity. This measure varies seasonally.



*No trending included due to seasonality of work.



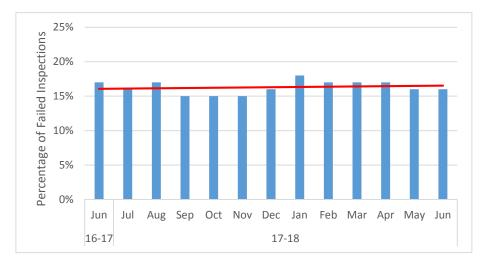
*No trending included due to seasonality of work.

Number of Building Permits Issued Planning and Development Services

- This chart shows the number of permits issued by the Permit Office for construction projects.
- The number of inspections performed is a local economic indicator of construction activity. This measure varies seasonally.

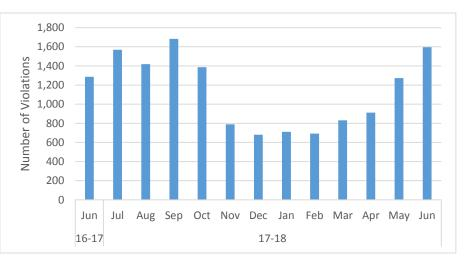
Percentage of All Construction Inspections that Fail to Meet Minimum Requirements Planning and Development Services

- A measurement of the percentage of inspections that fail to meet the minimum requirements of City Code
- Inspections that fail require re-inspections. Limiting the number of reinspections reduces workload and creates a more efficient process for the City and the building community.



Environmental Violations Corrected by the City Community Development

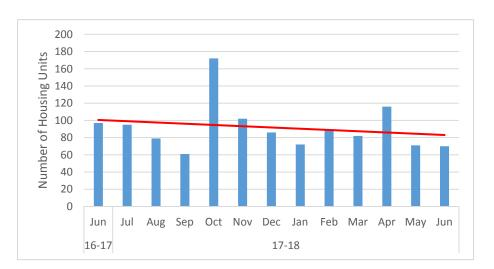
- The number of environmental violations abated by the Community Development Department.
- This chart shows how many environmental ordinance violations are being remedied by City staff (and contractors). It varies seasonally, but is an indicator of neighborhood safety and cleanliness.



*No trending included due to seasonality of work.

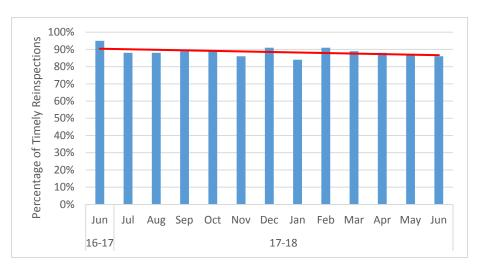
Housing Units Brought Into Compliance through Repair Community Development

- This measures the number of housing units below minimum house code that are brought into compliance through repairs by the property owner.
- This measure indicates the number of livable housing units that are repaired, rather than demolished. Keeping housing stock provides more opportunities for those seeking affordable housing.



Percentage of Re-inspections Occurring within Five Business Days Community Development

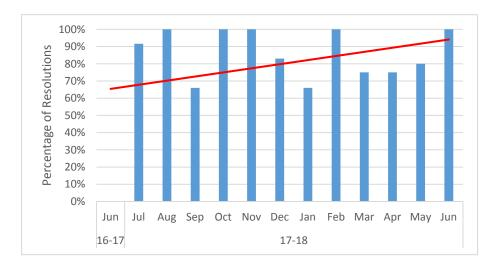
- Percentage of ordinance violations found by Community Development Department where reinspection takes place within five business days
- In addressing environmental and other ordinance violations, it is important to re-inspect properties in a timely fashion to ensure violations have been corrected or to determine if additional action is needed.



* The red line on the graph is a trend line.

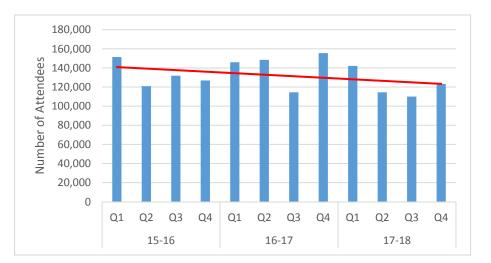
Percentage of Landlord/Tenant Investigations Resolved Successfully by City Staff Human Relations

- Percentage of investigations that are resolved successfully by City staff.
- This measures the investigators' effectiveness in successful resolutions for cases closed each month.



Total Number of Attendees at the City's 17 Recreation Centers Recreation and Parks

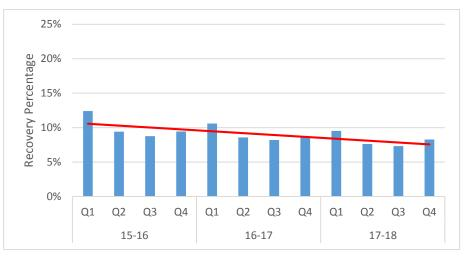
- Total attendance, by quarter, for all community and neighborhood centers operated by the City's Recreation and Parks Department
- Measuring the number of users is an indicator of demand for service. The City seeks to increase usage by providing quality programming at its centers.



* The red line on the graph is a trend line.

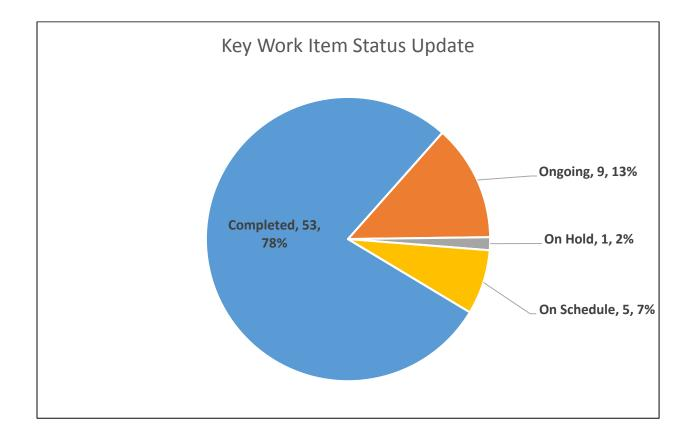
Percentage of Actual Recreation and Parks Expenditures That Are Recovered Through Service Fees Recreation and Parks

- Percentage based on revenues divided by total expenses
- The Recreation and Parks Department charges user fees for many of its services. This metric shows to what extent those user fees cover operating costs.



Operating revenues in the Recreation and Parks department have been stagnant (0.4% increase), partially due to the closing of Salem Lake for construction. During the period shown, decreased revenues in certain activity centers were mostly offset by increased revenue in other areas. Operating expenses increased by more than 10% during the period shown, which included operating costs associated with bond-funded projects and increases from the recent pay study (including minimum wage increases). FY 2018 also saw a rise in contracted pool operations costs, which should be reduced in the future. The effect of increased costs and stagnant revenues is reflected in the trend in overall cost recovery.

Livable Neighborhoods Key Work Item Summary



LN Delayed or On Hold Key Work Items Listing						
<u>ID #</u>	Key Work Item	<u>Status</u>				
1638	Incorporate recommendations from the housing study onto the Consolidated Housing and Community Development Plan	On Hold				

SECTION IV



Healthy Environment

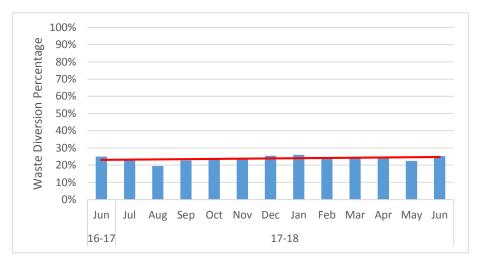
Departments:

- Utilities
- Sanitation
- Sustainability
- Traffic Field Operations Stormwater

Healthy Environment Performance Data

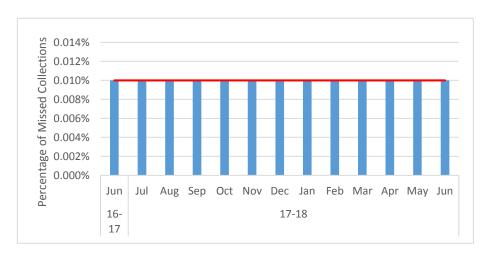
Percentage of Recycling Tons Collected Compared to Refuse Tons Collected Sustainability

- This chart shows the percentage of recycling tons collected as compared total residential waste (refuse and recycling combined).
- Diverting reclaimable material from the landfill extends the lifespan of the landfill and provides economic and environmental benefits to the community.



Missed Residential Refuse Collection Sanitation

- This is the percentage of missed collections from the total number of residential collections.
- City sanitation crews currently provide residential refuse collection service to 81,589 homes. This measures the effectiveness of collections by counting the number of missed collection points.

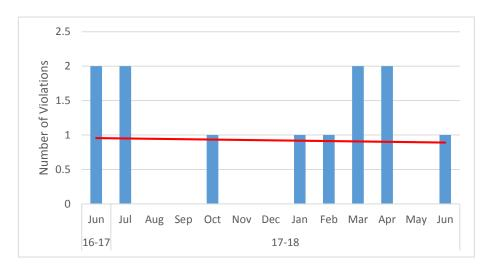


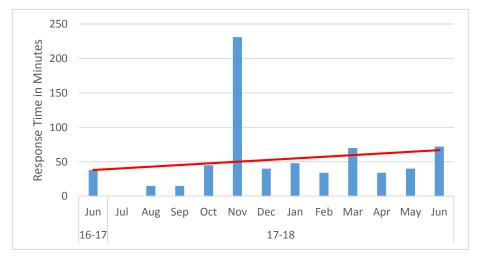
Reported Violations of the Wastewater Collection System Permit Utilities

- This information reports the number of notices of violation issued each month.
- Wastewater treatment plants operated by the city are permitted by the state and routinely inspected for safety. A violation is issued when a guideline has been violated or unsanitary event has occurred.



- Reports the average response time for City utilities crews to be onsite for a sanitary sewer overflow
- A sanitary sewer overflow is a breach in the containment of raw sewage. Crews are required by the state to respond within 2 hours. Response time is critical in containing the volume of spillage.

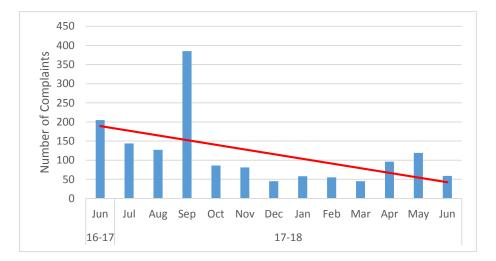




One event caused the November 2017 average response time rise significantly. All other average response times are well below the internal target of 90 minutes and the permit requirement of 120 minutes. Average response times for FY 2017-18 were slightly less than FY 2016-17, and would have been significantly lower had it not been for the November event.

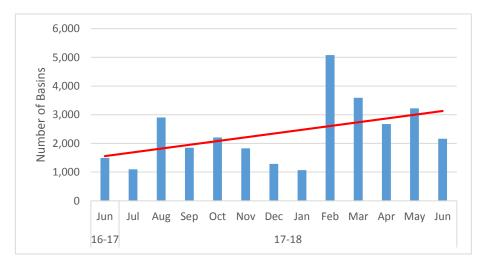
Number of Drainage Complaints Traffic Filed Operations

- This chart shows the number of complaints occurring on private property as well as within the public right-of-way.
- This measure indicates the number of calls for service for drainage issues throughout the City. Properly functioning drainage systems and proactive programs should reduce the number of complaints.



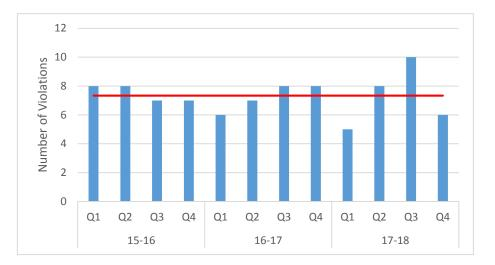
Number of Catch Basins Cleaned Traffic Filed Operations

- This chart shows the total number of catch basins cleaned in city street right-of-way.
- The number of catch basins cleaned is an indicator of operational workload performance. Keeping catch basins clear of debris should result in a better functioning stormwater management system.



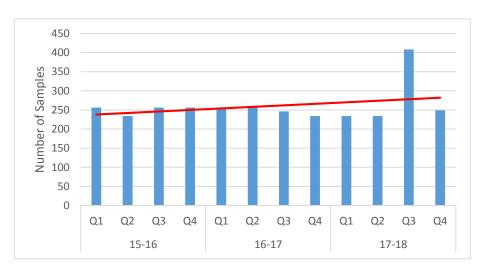
Stormwater Notices of Violation Issued Traffic Filed Operations

- The total number of initial and follow-up Notice of Violations issued for illicit discharges, dumping, and releases.
- This measure reports the number of violations issued by the department and indicates the amount of illegal activity occurring that was found and for which mitigation should take place.



Number of Water Quality Samples Taken Traffic Filed Operations

- The total number of water quality samples collected from selected runoff locations
- Samples taken are analyzed by a NC certified laboratory to determine pollutant loads of the surface waters. Sampling for water quality informs residents about the amount of pollutants and contaminants in local waterways and helps ensure waterways remain safe for public use.



Healthy Environment Key Work Item Summary



HE Delayed or On Hold Key Work Items Listing						
<u>ID #</u>	Key Work Item	<u>Status</u>				
	None					

SECTION V



Quality Transportation

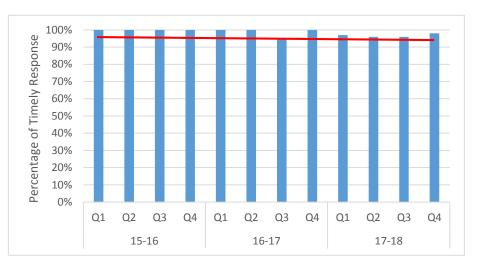
Departments:

- Department of Transportation
- Traffic Field Operations
- WSTA

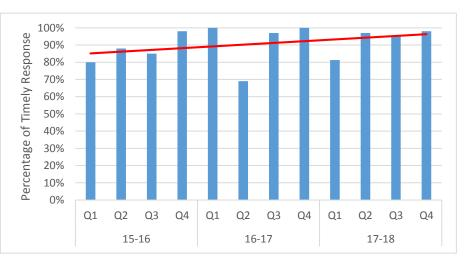
Quality Transportation Performance Data

Respond To 95% Of Critical Signs Calls Within 30 Minutes (Stop, Yield, & Keep Right signs) Traffic Field Operations

- Measures how often City staff respond to critical traffic sign maintenance requests within 30 minutes of notification
- It is imperative that traffic signage be maintained adequately to ensure the proper flow of traffic and to reduce accidents. Fast response times are critical for stop, yield, and keep right signage.



All data points for critical sign response times are above the internal goal of 95%. Traffic Field Operations will continue to monitor this effectiveness measure to ensure that any decline in performance is evaluated and necessary action steps are taken if needed.

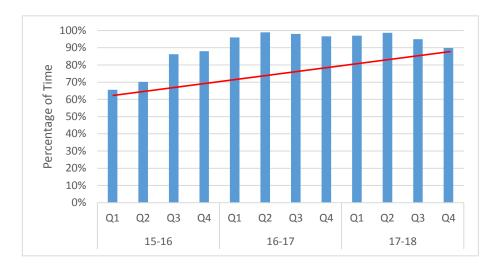


Respond to 95% of traffic signal outage Calls within 30 minutes Traffic Field Operations

- Measures how often City staff respond to traffic signal outage calls within 30 minutes
- It is imperative that traffic signals be maintained adequately to ensure the proper flow of traffic and to reduce accidents. Fast response times are critical to ensure safety.

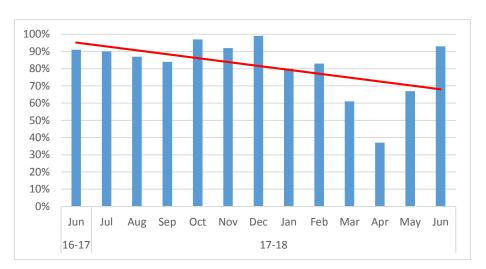
Maintain Normal Mode of Operation for the Traffic Signal System Department of Transportation

- This measures the percentage of time that the traffic signal system is operating normally.
- It is imperative that traffic signal system be properly functioning to ensure the proper flow of traffic and to reduce accidents.



Percentage of Potholes Repaired within 24 Hours Traffic Field Operations

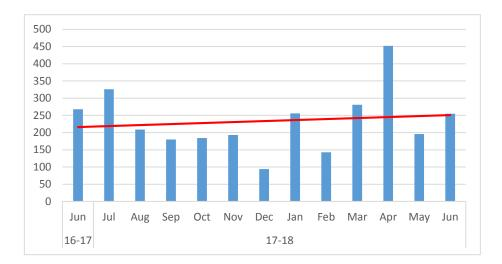
- This measures the percentage of reported potholes that are repaired within one day of notification.
- Timely response to pothole notifications ensures that city streets are maintained adequately to provide a smoother ride and reduce the occurrence of accidents and property damage.



The drop in pothole repair response times correlates with increased inclement weather activity. Crews who would normally be assigned to pothole repair duties spent significantly more time treating for and plowing during snow and ice conditions. In addition, inclement weather conditions produced more potholes. The total number of potholes repaired in March, April, and May was higher than any other three month period in the preceding twelve months.

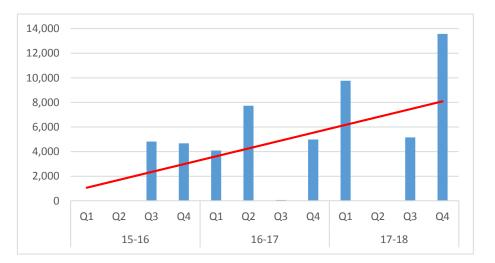
Number of Potholes Repaired Per Month Traffic Field Operations

- This is the number of potholes repaired by City staff each month
- This workload indicator shows how many repairs are made city-wide in an effort to provide for better transportation.



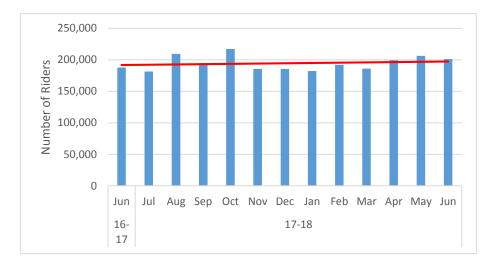
Square Feet of Sidewalk Repaired or Replaced Department of Transportation

- This measures the square footage of sidewalk repaired or replaced
- Rehabilitating and creating new pedestrian transportation infrastructure allows residents to move more freely throughout the city and provides safe, alternative transportation options.



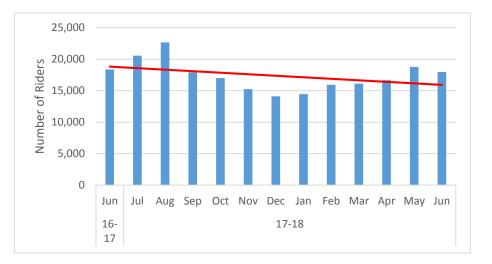
WSTA Fixed Route Ridership Department of Transportation

- Measures the number of fixed route riders of the City's bus system
- This is a measure of system demand and can indicate if routes are optimally devised. Enhancing transit service is a City Council identified strategic priority.

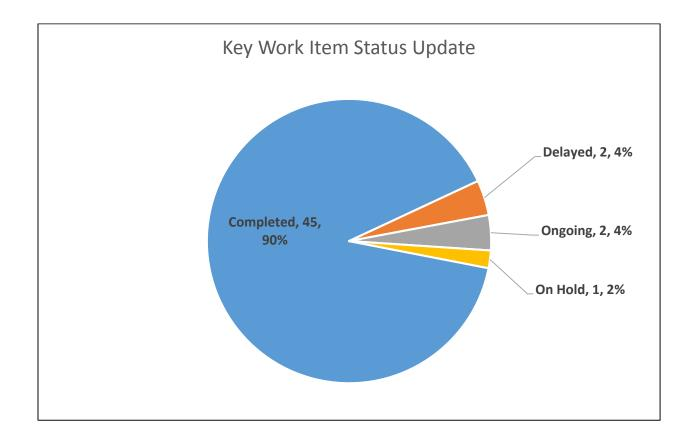


WSTA Trans-AID Ridership Department of Transportation

- Measures the number of Trans-AID riders of the City's bus system (City and County)5)
- This is a measure of system demand. Enhancing transit service is a City Council identified strategic priority.



Quality Transportation Key Work Item Summary



QT Delayed or On Hold Key Work Items Listing						
<u>ID #</u>	Key Work Item	<u>Status</u>				
1680Send out RFQ for artist for MLK Jr. StreetscapeDelayed						
1758	Request municipal agreement for work on Robinhood Road connecting sidewalk to greenway	Delayed				
1759	Award Curb Cuts project on Liberty St and Main Street (MLK Jr. Dr to 6th St)	On Hold				

SECTION VI



Service Excellence

Departments:

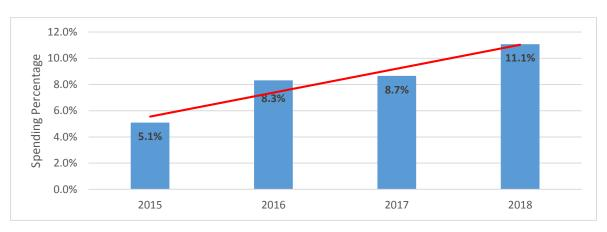
- Budget and Evaluation
- City Attorney
- City Link
- City Manager's Office
- City Secretary
- Financial Management Services
- Information Services
- Human Resources

- Marketing and Communications
- Municipal Engineering
- Performance and Accountability
- Property and Facilities Management

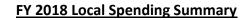
Purchasing Activity Report – M/WBE and Local Spending Summary

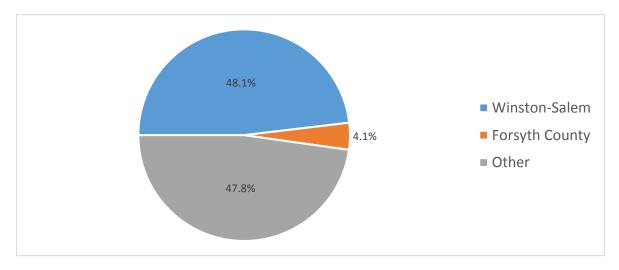
FY 2018 Minority and Woman Owned Business Spending Summary									
	<u>Total</u> Spending	MBE	<u>WBE</u>	Combined <u>M/WBE</u>	<u>M/WBE</u> <u>%</u>				
Subcontracting	\$81,941,243	\$6,679,559	\$7,356,416	\$14,035,975	17.1%				
Purchase Card Spending	\$3,493,234	\$46,613	\$86,476	\$133,089	3.8%				
Purchase Order Spending									
Construction & Repair	\$48,236,766	\$764,087	\$5,655,247	\$6,419,334	13.3%				
Goods & Services	\$102,109,384	\$5,442,731	\$63,811	\$5,506,542	5.4%				
Total Spending*	\$235,780,627	\$12,932,990	\$13,161,950	\$26,094,940	11.1%				

*Subcontracting includes all projects closed in FY 2018.



Percentage of Spending With M/WBE Owned Businesses





City Link Dashboard Report

2017-2018 - 4th Quarter

	<u>4th Quarter</u>	<u> 3rd Quarter</u>		<u>4th Quarter</u>	<u>3rd Quarter</u>
Total # Inbound Calls Handled:	83,693	81,585	Web Requests	: 1,431	1,416
Total # Service Requests Created:	103,676	97,733	CityLink 311:	13,373	14,075
Total # Outbound Calls Handled:	19,363	17,481	Chats:	278	254
Total # of Agents:	66	72	See Click Fix:	404	265
Average # of Calls Per Agent:	4,690	4,127			
Average Length Call Per Customer (Seconds):	711	716			
Average Hold Time Per Customer (Seconds):	149	155			
Total Open Requests @ End of Month:	1,483	847			

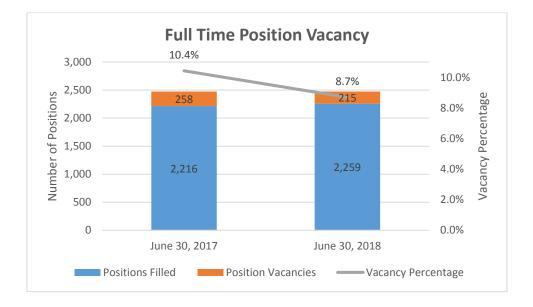
Service Requests by Location	Created	Open	Service Requests by Department							
			City/County Utilities						5	1,162
General Inquiry - Ward Not Specified	36,663	27	City Link			18,520				
Unincorp	13,783	172	Sanitation		10,765					
East	8,750	220	Non City Service	6,2	06					
North	6,966	121	Recreation & Parks	3,515						
Northeast	8,303	169	All others	3,501						
Northwest	5,292	151	Unknown	2,435						
South	6,619	162	Community Development	2,345						
Southeast	7,128	129	City/County Planning	2,322						
Soutwest	5,782	204	Finance	1,728						
West	4,388	128	Department of Transportation	1 ,177						
	103,674	1,483		0 10,	000 20	0,000 3	0,000	40,000	50,000	60,00

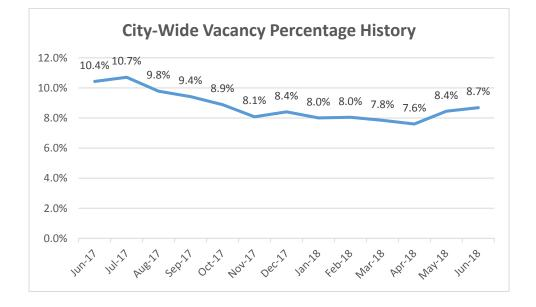
Number of Service	Requests b	y Ward
-------------------	------------	--------

	East	North	<u>Northeast</u>	Northwest	<u>South</u>	Southeast	<u>Southwest</u>	West
Community Development	353	334	464	203	296	334	234	105
City Link	201	94	140	98	132	96	127	80
City/County Utilities	6,018	4,935	5,828	3,226	4,723	5,351	3,852	2,718
Department of Transportation	183	54	71	128	76	47	73	44
Entineering	26	11	22	17	10	12	13	13
Finance	135	6	11	13	6	6	10	9
Human Resources	66	0	0	0	0	0	1	0
Other	35	23	26	12	31	18	17	6
City/County Planning	20	2	3	3	5	4	7	6
Property & Facilities Management	71	49	58	52	45	31	52	35
Public Safety	5	3	2	4	4	4	6	4
Recreation and Parks	285	24	34	61	24	17	114	34
Sanitiation	967	1,174	1,296	1,149	958	954	965	1,053
Traffic Field Operations	65	57	80	63	77	55	79	61
Unknown	320	200	268	263	232	199	232	222
Ward Totals:	8,750	6,966	8,303	5,292	6,619	7,128	5,782	4,390

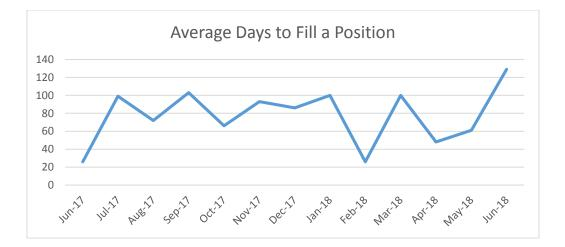
Quarterly HR Performance Summary

City-Wide Position and Vacancy Data						
	<u>June 30, 2017</u>	<u>June 30, 2018</u>				
Authorized Full Time Positions	2,474	2,474				
Position Vacancies	258	215				
Vacancy Percentage	10.4%	8.7%				





Quarterly Recruitment Data							
	4th Quarter FY 2017	<u>4th Quarter FY 2018</u>					
Number of Positions Posted	146	97					
Number of Applications Processed	7,543	5,576					
Applications Processed per Position	51.7	57.5					
Average Time to Fill Positions (in Days)	70	79					
Number of New Hires	84	168					
Number of Promotions	32	76					





City of Winston-Salem

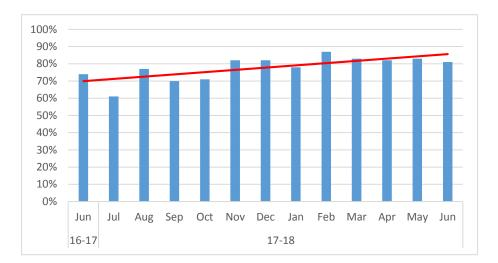
Monthly Financial Dashboard

Financial information for the end of fiscal year 2017-2018 will not be presented until audited financial statements are available. Providing audited financial information at year end is a generally accepted best practice and will coincide the production of the Comprehensive Annual Financial Report.

Service Excellence Performance Data

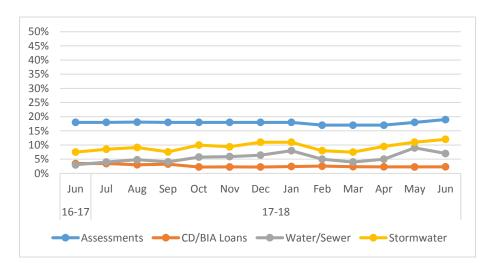
Answer 70% of City Link Calls with 30 Seconds City Link

- Percentage of calls to the City's 311 center that are answered within 30 seconds
- This measure shows how long, on average, a caller is on hold before resolution begins to take place. The City strives to answer calls quickly and work efficiently to provide answers to residents' issues.



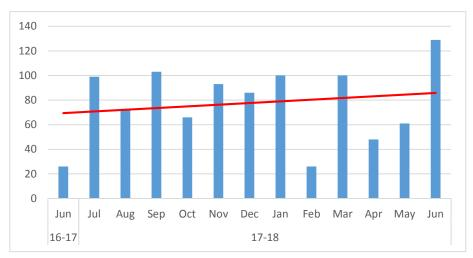
Delinquency Rates Financial Management Services

- Past due account (delinquency) rates for major revenue categories collected by the City's Revenue Division
- Timely collection of revenues ensures adequate cash flow and limits the amount of penalties and interest charged to residents and users.



Average Number of Days to Fill an Open Position Human Resources

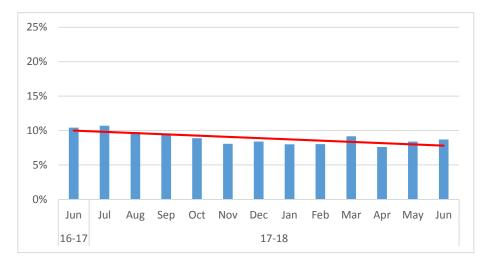
- This measures the average number of days it takes to fill a position, from position request until the person starts
- Organizations seek to fill most vacancies quickly in order to maintain operations. In some cases, hiring freezes are instituted, which can affect the average length of time a position is vacant or in recruitment.



The increase for the month of June, which significantly affects the 13-month trend, is due to the number of positions that had been held longer in the approval process associated with the soft hiring freeze. The City instituted a soft hiring freeze for financial reasons, and as positions that have been frozen are filled, this metric will increase. After the hiring freeze has been discontinued for several months, we would expect a flattening in the trend for this measure.

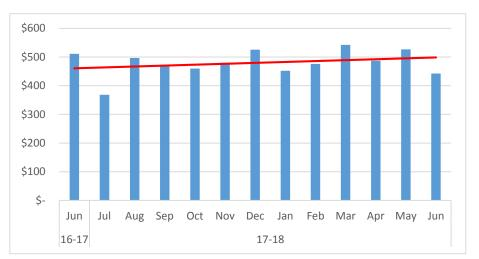
Vacancy Percentage Human Resources

- This is the percentage of City positions vacant across the entire organization.
- This measure allows the City to review turnover rates over time. Managing the number of vacancies and ability to fill jobs is a crucial aspect of organizational excellence.

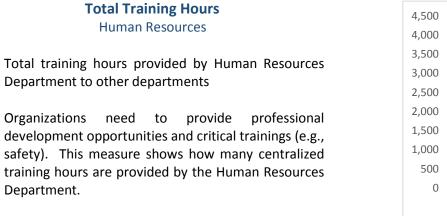


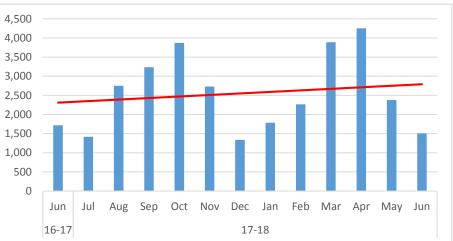
Average Cost of Claims per Member Human Resources

- This is the average cost per month of medical claims per member.
- The City strives to mitigate increases in healthcare costs. This measure shows how much on average each member costs the system on a monthly basis.



The fluctuations in costs of claims per member are associated with high cost claims (over \$50,000) and, in general, are consistent with national trends in health care costs. The sporadic nature of high cost claims can skew the trend line based on which month they are paid.

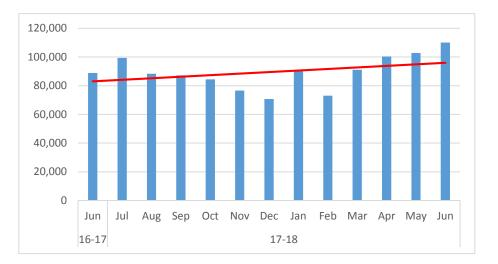




٠

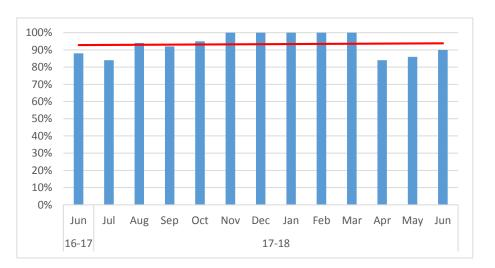
Monthly Visitors to the City Website Marketing and Communications

- Number of visitors on a monthly basis to the City's website
- The City seeks to provide information on services through its website. An increase in hits to the website may be an indicator that more people are using the site to gather information about services.



Percentage of Mowing Cycles Completed On Time Property and Facilities Management

- Percentage of mowing cycles managed by the Vegetation Management Division that are completed on time
- On-time mowings create a safer and more aesthetically pleasing environment. This measures whether in-house and contracted mowing schedules are being adhered to.

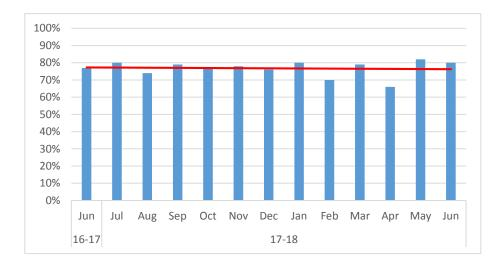


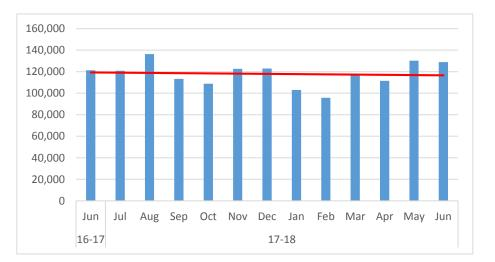
Percentage of Vehicle and Equipment Repairs Completed within 72 Hours Property and Facilities Management

- This measures the percentage of vehicles brought to Fleet Services for repair that are completed in 72 hours.
- The ability of the Fleet Services Division to manage the maintenance and repair needs of the City's fleet directly affects departments' ability to meet their operational goals.

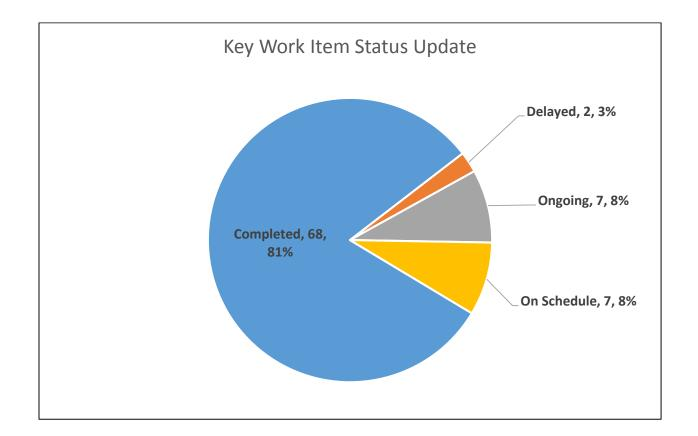
Gallons of Unleaded Gasoline, Diesel Fuel, Biodiesel, Gallon Equivalents of CNG Property and Facilities Management

- This measures total gallons (and equivalent units) of fuel purchased by departments from Fleet Services.
- The City strives to use vehicles and equipment in an efficient fashion to save money and to reduce carbon emissions. This indicator illustrates energy consumption in City cars, trucks, and motor-powered equipment.





Service Excellence Key Work Item Summary



SE Delayed or On Hold Key Work Items Listing							
ID # Key Work Item Status							
1689	PRe-design monthly performance indicators reportDelayed						
1690	Establish focus area and objective-level key performance indicators	Delayed					

SECTION VII



Appendix

ACGRAVATED ASSAULT IS IRF 81674 DATE 44/2018 TIME 0.029 417 BUCK ST IRF 81891 DATE 44/2018 TIME 0.447 1.68 EFFIT ST DUDLETH AV IRF 81890 DATE 44/2018 TIME 0.11 9.11 HERT DUDLETH AV IRF 82300 DATE 4/2018 TIME 0.11 9.11 HEWT NUCLEAV IRF 182300 DATE 5/20208 TIME 2.10 4.0 MOUNT VIRNOR AV IRF 182300 DATE 5/22018 TIME 2.11 4.0 MOUNT VIRNOR AV IRF 182324 DATE 5/22018 TIME 2.11 4.0 MOUNT VIRNOR AV IRF 182302 DATE 5/22018 TIME 1.41 4.15 ROUNT VIRNOR AV IRF 182302 DATE 5/22018 TIME 1.40 MOUNT VIRNOR AV IRF 182302 DATE 6/22018 TI	EAST WAI	<u>RD</u>						
IPP181372 1917DATE41/2018TME1442 1918200 1917POWEN BYIPP1819700 1918DATE41/2018TME0121 19121921 1912HIGHLAND AVIPP1819700 1918DATE42/2018TME0211 19120211 1912HIGHLAND AVIPP182032 1913DATE42/2018TME0211 19121912HIGHLAND AVIPP182032 1913DATE42/2018TME22/40 1914750 1914FERRELL CTIPP1823510 1914DATE52/2018TME23/91 1914410 1914MOUNT VIRNON AVIPP1833510 1917DATE52/2018TME1914 19142015 1914FTATEIPP183352 1917DATE52/2018TME1914 19142015 1914FTATEIPP183352 1918DATE52/2018TME1914 19142015 1914FTATEIPP183352 1918DATE62/2018TME1914 19142015 1914HIRE1916 1914HIREIPP183350 1918DATE62/2018TME1917 1914HIRE1916 1914HIRE1916 1914HIRE1917 1914IPP183350 192355DATE62/2018 1916TME1916 1916HIRE1916 1916HIRE1917 1914HIRE1916 1916IPP183372 192355DATE52/2018 1916TME1		AGGRAVA	ATED ASSAUL	Г	18			
INFINFINTEPATE	IR#				TIME:	0029	417	BUICK ST
INFINF:4/32.008TMR:0.2119.21INGILAND AVINF0.3120.3120.3120.3120.3120.3120.3120.3120.312INF0.32300.ATE4/32.008TMR:2.346750FERRELL CT0.312INF1.323000.ATE5.123.018TMR:2.340750FERRELL CT0.312INF1.323000.ATE5.123.018TMR:1.3416750TMR:0.312INF1.323020.ATE5.320.018TMR:1.3142.300.00000000000000000000000000000000000	IR#	1815732	DATE:	4/16/2018	TIME:	1442	2300	BOWEN BV
INCINC.INC.OIDINC.INC.OIDINC.<								
INC1830994DATE4 282018TIME2240700FERRELL CTIRP183305DATE5 122018TIME10516TMALCAVIRP1823057DATE5 122018TIME2011101MOLATV VENNON AVIRP1832365DATE5 242018TIME2141415ROSS STIRP1832383DATE5 242018TIME2141415ROSS STIRP1832789DATE5 3202018TIME2130400NCAMEONA AVIRP1832072DATE6 3202018TIME214426NTAE STIRP183202DATE6 242018TIME214205NEW ALKERTOWN RDIRP183202DATE6 242018TIME214205NEW ALKERTOWN RDIRP1832305DATE6 242018TIME214205NEW ALKERTOWN RDIRP18737DATE6 242018TIME214205NEW ALKERTOWN RDIRP18737DATE6 242018TIME1561508E FRIST STIRP18737DATE5 162018TIME1561508E FRIST STIRP18738DATE6 220108TIME1561508E FRIST STIRP186080DATE6 220108TIME1001BRACK STSTIRP186787DATE6 220108TIME1001BRACK STSTIRP18680DATE4120 <td< th=""><th></th><th></th><th></th><th></th><th></th><th></th><th></th><th></th></td<>								
IRG18.3380DATE:5/102.018TIME:21.3029.11NEW WALKERFOWS RDIRG18.25810DATE:5/22.0208TIME:23.0141.0MOURT VERNON AVIRG18.25810DATE:5/22.0208TIME:21.1441.5ROSS STIRG18.25800DATE:5/22.0208TIME:10021009N CAMERON AVIRG18.25280DATE:5/22.0208TIME:11.41208STATE STIRG18.3587DATE:5/30.2018TIME:11.41208STATE STIRG18.3586DATE:6/292.018TIME:12.14208STATE STIRG18.3586DATE:6/292.018TIME:11.14208STATE STIRG18.3586DATE:6/292.018TIME:13.14203STATE STIRG18.3586DATE:6/292.018TIME:21.0114.38WILLAMSON STIRG18.3500DATE:5/12.028TIME:15.015.015.0IRG18.3737DATE:5/12.028TIME:15.015.015.0IRG18.3737DATE:5/12.028TIME:15.016.017.15.0IRG18.1737DATE:6/12.028TIME:1705.016.017.15.0IRG18.1737DATE:6/12.028TIME:1705.017.118.0IRG18.1737DATE:6/12.008TIME:10.0								
INV IRS2307 DATE 5/12/2018 TIME 10:5 6 TUNLC AV IRV IRS2054 DATE 5/24/2018 TIME 2114 415 ROSS ST IRV IRS2848 DATE 5/24/2018 TIME 2140 415 ROSS ST IRV IRS2848 DATE 5/24/2018 TIME 2140 MOUNT VERNON AV IRV IRS2724 DATE 5/29/2018 TIME 2130 400 MOUNT VERNON AV IRV IRS2724 DATE 6/29/2018 TIME 2120 407 MOUNT VERNON AV IRV IRS2300 DATE 6/29/2018 TIME 100 123 NELLANSON AV IRV IRS3300 DATE 5/22/2018 TIME 1050 308 REUTANSON AV IRV IRS4112 DATE 5/22/2018 TIME 1051 308 EIRENT ST IRV IRS4142 DATE 5/12/2018 TIME 1055 508 EIRENT ST								
Inc18281823810DATE:5/22.018TIME:230410MOURT VERNON A/VIRE1828853DATE:5/28.2018TIME:14021009N CAMERON A/VIRE1828853DATE:5/28.2018TIME:1414208STATE: STIRE1827289DATE:5/30.2018TIME:1314208STATE: STIRE1832734DATE:5/30.2018TIME:1314208STATE: STIRE1833020DATE:6/24.2018TIME:1314208STATE: STIRE1833020DATE:6/24.2018TIME:210144.64AMBETY MAK RDIRE1833020DATE:6/24.2018TIME:210144.64AMBETY MAK RDIRE1833020DATE:6/22.2018TIME:2101700BARABAA JANE A/VIRE1833020DATE:5/22.2018TIME:1050808FIRST STIRE183737DATE:5/22.2018TIME:1050808FIRST STIRE183745DATE:5/22.2018TIME:1050808FIRST STIRE183745DATE:5/22.2018TIME:1050808FIRST STIRE183765DATE:4/12.2018TIME:1050808FIRST STIRE183866DATE:4/12.2018TIME:1050808FIRST STIRE1838600DATE:4/12.2018TIME:1050808FIRST ST </th <th></th> <th></th> <th></th> <th></th> <th></th> <th></th> <th></th> <th></th>								
IRFIR2G254DATE:5/24/2018TIME:214415ROSS STIRFIRS2784DATE:5/29/2018TIME:14/21009N CAMERON AVIRFIRS7276DATE:5/29/2018TIME:1314205STATE STIRFIRS7284DATE:5/29/2018TIME:1314205STATE STIRFIRS7284DATE:6/29/2018TIME:12294647ABBEY PARK RDIRFIRS3262DATE:6/29/2018TIME:21412235INTEW WALKERTOWN RDIRFIRS3262DATE:6/29/2018TIME:21412235INTEW WALKERTOWN RDIRFIRS3262DATE:6/29/2018TIME:21412235INTEW WALKERTOWN RDIRFIRS3265DATE:6/29/2018TIME:10461712S MARTIN LUTHER KING IR DRIRFIRS375DATE:6/29/2018TIME:01091528ERICT STIRFIRS375DATE:6/20/2018TIME:01091528ERICT STIRFIRS480DATE:6/20/2018TIME:01091028RICT STIRFIRS480DATE:6/20/2018TIME:1024700RARTIN LUTHER KING IR DRIRFIRS480DATE:4/11/2018TIME:1024700RARTIN LUTHER KING IR DRIRFIRS480DATE:4/11/2018TIME:1024700RARTIN LUTHER KING IR DRIRFIRS490DATE:4/11/2								
IRE182683DATE:5/28/2018TIME:14021009N CAMERON AVIRE1837260DATE:5/30/2018TIME:1314205STATE STIRE1837260DATE:5/30/2018TIME:1431205STATE STIRE183207DATE:6/24/2018TIME:14272020NEW WALKERTOWN RDIRE183207DATE:6/24/2018TIME:22204644BEEY PARK RDIRE183207DATE:6/22/2018TIME:2101142.8WULLAMSON STIRE183206DATE:6/22/2018TIME:1010142.8WULLAMSON STIRE183206DATE:6/22/2018TIME:1050BARBARA JANE AVIRE1832660DATE:5/16/2018TIME:10561398ELEVENTH ST/FILE STIRE1832660DATE:6/22/2018TIME:10091528BRUCE STIRE184600DATE:6/22/2018TIME:1005300PERIMETER POINT BVIRE184575DATE:4/12/2018TIME:1005300PERIMETER POINT BVIRE184570DATE:4/12/2018TIME:1005300PERIMETER POINT BVIRE184570DATE:4/12/2018TIME:1005300PERIMETER POINT BVIRE184570DATE:4/12/2018TIME:1005300PERIMETER POINT BVIRE184570DATE:4/12/2018TIME:10								
IkeIK27200DATE:S30/2018TIME:1314205STATE STIKEIK27244DATE:S/2018TIME:14272020NEW WALKERTOWN RDIKEIK33072DATE:G/22018TIME:2201H228NEW WALKERTOWN RDIKEIK33072DATE:G/22018TIME:2314225NEW WALKERTOWN RDIKEIKEG/22018TIME:199IS00BKUCE STIKEIKES/2018TIME:199IS00BARBARA JANE AVIKEIKES/2018TIME:1056IS08EHENT STIKEIK23660DATE:S/16/2018TIME:1056IS08EHENT STIKEIK24412DATE:S/16/2018TIME:1056IS08EHENT STIKEIK3600DATE:G/23/2018TIME:1079IS28BKUCE STIKEIK6000DATE:G/23/2018TIME:1079IS28BKUCE STIKEIK6000DATE:G/23/2018TIME:1007IS28BKUCE STIKEIK6000DATE:G/23/2018TIME:1007IS28BKUCE STIKEIK6000DATE:G/23/2018TIME:1007IS28BKUCE STIKEIK6000DATE:G/23/2018TIME:1007IS28BKUCE STIKEIK6000DATE:G/23/2018TIME:1007IS28BKUCE STIKEIK6000DATE:G/23/2018T							1009	N CAMERON AV
IRFIRTSAUCUINTME:IAF2020NEW WALKERTOWN RDIRF1832962DATE:6/29/2018TME:22294647ASBEN NSTIRF1833020DATE:6/29/2018TME:23412225NEW WALKERTOWN RDIRF1833020DATE:6/29/2018TME:23412225NEW WALKERTOWN RDIRF1833020DATE:6/29/2018TME:23412255NEW WALKERTOWN RDIRF1830020DATE:5/28/2018TME:23412255NEW WALKERTOWN RDIRF1830050DATE:6/28/2018TME:056NAREN JANEA AVIRF183750DATE:6/12/2018TME:10561398ELEVENTFUER STIRF1833050DATE:6/28/2018TME:17092981NARTIN LUTHER KING JR DRIRF1833050DATE:6/28/2018TME:1005309ELEVENTFUER STIRF1834060DATE:4/15/2018TME:1016304RENDEMERE INIRF1834060DATE:4/15/2018TME:1011416NARDEMERE INIRF183407DATE:4/3/2018TME:10212988NATE: NOVA V/IRF183407DATE:5/16/2018TME:1231628VFOURTEREWAY AVIRF183407DATE:5/16/2018TME:1231628NEDEWAY AVIRF183407DATE:5/16/2018TME:1231628N	IR#	1827174	DATE:	5/29/2018	TIME:	2320	409	MOUNT VERNON AV
IRF1832072DATE:6/24/2018TIME:22294647ABBEL YARK RDIRF1832856DATE:6/24/2018TIME:2/31225NEWLAKERTOWN RDIRF1832856DATE:6/23/2018TIME:2/31225NEWLAKERTOWN RDIRF18329601DATE:6/23/2018TIME:2/31225NEWLEKERTOWN RDIRF18329601DATE:5/23/2018TIME:2/317/32NAREA JANE AVIRF1832412DATE:5/16/2018TIME:0/361/508E FLEVENTH STELLES TIRF1833913DATE:6/23/2018TIME:1/361/308E FLEVENTH STELLES TIRF18330660DATE:6/23/2018TIME:1/301/32BRUCE STSIRF1831875DATE:4/22/018TIME:1/301/30BRANDEMERE INIRF1831680DATE:4/12/018TIME:2/147/01BRANDEMERE INIRF1831680DATE:4/12/018TIME:2/147/01BRANDEMERE INIRF1831680DATE:4/12/018TIME:2/147/01BRANDEMERE INIRF1831680DATE:4/12/018TIME:2/147/01BRANDEMERE INIRF1831680DATE:4/12/018TIME:2/147/01BRANDEMERE INIRF1831680DATE:4/12/018TIME:2/147/01BRANDEMERE INIRF1831680DATE:5/	IR#						205	STATE ST
IRF183382 183392DATE:6/29/2018TIME:19191428WILLANON STIRF1833920DATE:6/29/2018TIME:19191500BRUCNON RDIRF1833920DATE:6/29/2018TIME:211700BARBARA JANE AVIRF1820961DATE:5/20/2018TIME:15161712S MARTIN LUTHER KING JR DRIRF1817737DATE:5/16/2018TIME:15461712S MARTIN LUTHER KING JR DRIRF1837873DATE:6/12/2018TIME:10561586E FLAVENTH ST/FILE STIRF1831873DATE:6/22/2018TIME:1005300PERIMETER IN GIR DRIRF183660DATE:4/22/2018TIME:1105300PERIMETER IN GIR DRIRF184600DATE:4/12/2018TIME:1015300PERIMETER IN TRIRF184600DATE:4/12/2018TIME:1015300PERIMETER IN TRIRF184600DATE:4/12/2018TIME:1012300PERIMETER IN TRIRF184600DATE:4/12/2018TIME:1021218RETER STIRF1848184500DATE:4/2/2018TIME:1021218IRF1849184192DATE:5/2/2018TIME:10141001ANA AVIRF1849184192DATE:5/2/2018TIME:217118IRF184241DATE:5/2/2018								
IRF133285DATE:6/28/201TME:2/3412825NEW CENTON RODHOMICINEIIROBERT5/2001TME:2/310SROBERT5/2001TME:0.50615/80REVCE STROBERT5/2001TME:0.50615/80EleventSROBERT0.1160.50615/80EleventFIFLE STRF1831875DATE:6/23/2018TME:17/9015/28REUCE STREUCE STRF1831875DATE:6/23/2018TME:10/9015/28REUCE STSRF1831875DATE:4/12/2018TME:10/9115/28REUCE STSRF181680DATE:4/12/2018TME:10/9113/88REUCE STSRF181680DATE:4/12/2018TME:10/9113/81RANDEMERE INRF181680DATE:4/12/2018TME:10/9120/91RANDEMERE INRF181690DATE:4/12/2018TME:10/9120/91RANDEMERE INRF181690DATE:4/12/2018TME:10/9120/91RANDEMERE INRF181690DATE:4/12/2018TME:10/9120/91RANDEMERE INRF181690DATE:4/12/2018TME:10/9120/91RANDEMERE INRF181690DATE:4/12/2018T								
IRF1833020NATE:6/20/201TIME:19971000RUCLESTIRF1820961OATE:5/20/201TIME:2/11700BARBARA JANE AVIRF1820961OATE:5/20/201TIME:15/617/12S MARTIN LUTHER KING JR DRIRF1824412DATE:5/16/2018TIME:15/615/8E FIRSTSTIRF1831873DATE:6/12/2018TIME:105615/8E FIRSTSTIRF1831873DATE:6/12/2018TIME:107915/2BRUCESTIRF183650DATE:6/22/2018TIME:1005300PERIMETER POINT BVIRF181670DATE:4/12/2018TIME:1015300RENDERELINIRF181670DATE:4/12/2018TIME:1016300SPENM YIRF181670DATE:4/12/2018TIME:120247001RANDERELINIRF181670DATE:4/12/2018TIME:1202218GREEMAY AVIRF181670DATE:5/2/2018TIME:1217138HOLLY CTIRF181670DATE:5/2/2018TIME:2131628NOTHERSON AVE THIRTETH STIRF181671DATE:5/2/2018TIME:2010218NOTESON AVE THIRTETH STIRF182442DATE:5/2/2018TIME:2131628NOTHEND BVIRF182443DATE:5/2/2018TIME:2131628<								
HOME UP:1IRBHOME UP:528/2018TME:211201ARBARA JANE AVROBBEN'2211SREF11/2018TME:15461712S MARTIN LUTHER KING JR DRIRF18/2014DATE:4/11/2018TME:15461712S MARTIN LUTHER KING JR DRIRF18/2014DATE:6/12/2018TME:15361398E FIRST STFILE STIRF18/306DATE:6/12/2018TME:15361398E FIRST STFILE STROGRAVATED ASSILT<								
INFIS20961DATE:528/2018TIME:211700BARCA JANE AVIR#IN1777DATE:4/11/2018TIME:15461712S MARTIN LUTHER KING JR DRIR#1824412DATE:5/16/2018TIME:03561508EFLEVENT STFILE STIR#1831875DATE:6/22/2018TIME:17091528BRUCE STIR#1831875DATE:6/22/2018TIME:17091528BRUCE STIR#181600DATE:4/12/2018TIME:105300PERIMETER POINT BVIR#1816705DATE:4/12/2018TIME:02417001BRADEMERE RAIR#1818705DATE:4/12/2018TIME:105300PERIMETER POINT BVIR#1818705DATE:4/12/2018TIME:1031300PERIMETER POINT BVIR#1818705DATE:4/12/2018TIME:1031300PERIMETER POINT BVIR#1818705DATE:5/2/2018TIME:1031300ASPEN WYIR#1818870DATE:5/2/2018TIME:12371385IDAUX CTIR#1818870DATE:5/2/2018TIME:1231138IDAUX CTIR#182421DATE:5/2/2018TIME:1231138IDAUX CTIR#182423DATE:5/2/2018TIME:1231128IDUE NAV CTIR#1824241DATE:5/2/2018TIME:1231	1K#			0/29/2018		1939	1300	BRUCE SI
NOBERY5BR182.4412DATE:5/18/2018TIME:0.0361508E ELEVENTI ST./FILE STBR1831813DATE:6/12/2018TIME:1.0361.938E ELEVENTI ST./FILE STBR183183DATE:6/22/018TIME:1.0701.28BAUCE STBR183266DATE:6/22/018TIME:1.002901NMARTIN LUTHER KING JR DRRM181360DATE:4/12/018TIME:1.105300PERIMETER POINT BVSOGRAV-VTED ASSAULT5RR181680DATE:4/12/018TIME:1.105300PERIMETER POINT BVRR181575DATE:4/12/018TIME:1.105300PERIMETER POINT BVRR181575DATE:4/202018TIME:1.105300PERIMETER NON AV/E THIRTERT STRR181570DATE:4/202018TIME:1.105300PERIMETER NON AV/E THIRTERT STRR182575DATE:5/2018TIME:1.101300PERIMETER NON AV/E THIRTERT STRR182675DATE:5/2018TIME:1.2014.3022.1014.101RR182578DATE:5/2018TIME:1.2014.3032.1011.401RR182474DATE:5/12018TIME:1.2014.304NOETH POINT BVRR1823473DATE:5/12018TIME:1.2016.30NOETH POINT BVRR1823489<	ID#			5/20/2010		2211	700	DADDADA IANE AV
INF 181723 DATE: 411/2018 TME: 1546 1712 S MARTIN LUTHER KING JR DR INF 1839414 DATE: 616/2018 TME: 1536 1398 E FURST ST INF 1832961 DATE: 622/2018 TME: 1700 1528 BRUCE ST INF 1832966 DATE: 622/2018 TME: 1700 1528 BRUCE ST INF 1832966 DATE: 622/2018 TME: 1105 300 PERIMETER POINT BV INF 181670 DATE: 4/6/2018 TME: 1105 300 PERIMETER POINT BV INF 1818670 DATE: 4/16/2018 TME: 1105 300 PERIMETER POINT BV INF 1818670 DATE: 4/16/2018 TME: 1237 1388 MOLLY CT TME: INF 1818670 DATE: 5/2/2018 TME: 1231 628 W FOURTERSON A/// ETHINTETH ST INF 182/441 DATE: 5/6/2018 </th <th>1K#</th> <th></th> <th></th> <th>5/26/2018</th> <th></th> <th>2211</th> <th>700</th> <th>DARDARA JANE AV</th>	1K#			5/26/2018		2211	700	DARDARA JANE AV
ING182412DATE:5/16/2018TIME:00561508EFRST STING183914DATE:6/12/2018TIME:17091528BRUCE STING1831857DATE:6/23/2018TIME:10791528BRUCE STING1832666DATE:6/23/2018TIME:10791528BRUCE STNOTTE:VARTIN LUTHER KING JR DRNOTTE:VARTIN LUTHER KING JR DRNOTTE:4/16/2018TIME:1003300PERIMETER POINT BVING1818460DATE:4/16/2018TIME:10247001BRANDEMEL INING1818460DATE:4/16/2018TIME:10247001BRANDEMEL INING1818470DATE:4/16/2018TIME:10247001BRANDEMEL INING181870DATE:4/16/2018TIME:10371385HOLLYCTING182974DATE:5/2/2018TIME:11114116INDANA AVING182358DATE:5/2/2018TIME:2131628W POURTEENTISTING182421DATE:5/1/2018TIME:02347350MORTH POINT EVING1824444DATE:5/1/2018TIME:1031628W POURTEENTISTING1824453DATE:5/1/2018TIME:1040MANLY STING1824454DATE:5/1/2018TIME:1031628W POURTEENTISTING1824454DATE: <th>ID#</th> <th>-</th> <th></th> <th>4/11/2019</th> <th></th> <th>1546</th> <th>1710</th> <th>C MADTINI LUTHED KING ID DD</th>	ID#	-		4/11/2019		1546	1710	C MADTINI LUTHED KING ID DD
INGIS2961DATE:6/12/2018TIME:15361398E LEVENTH STFILL STINGIS3266DATE:6/23/2018TIME:0029801NMARTIN LUTHER KING JR DRNORTH WARDAGGRAVED25AGGRAVED ASSAULT25REF105300PERIMETER POINT BVREF1105300PERIMETER POINT BVREF181705DATE:4/6/2018TIME:103300PERIMETER POINT BVRF1818690DATE:4/16/2018TIME:1042218CREENALY AVRF1818690DATE:4/16/2018TIME:1021300PERIMETER POINT BVRF1818690DATE:4/16/2018TIME:1023301ASPEN WYRF1818690DATE:4/16/2018TIME:1237138HOLLY CTRF182457DATE:5/4/2018TIME:01114/16INDEIAN AVRF1824583DATE:5/4/2018TIME:021328CRETENTINT STRF1824543DATE:5/16/2018TIME:021328CRETENTINT STRF1824545DATE:5/16/2018TIME:02321INDEINAAVRF1824549DATE:5/16/2018TIME:0232324RF1824549DATE:5/16/2018TIME:0232324RF1824549DATE:5/16/2018								
INF IRF1831875 1832666DATE:6/23/2018TME:17091528 1528RUCCE STNORTH WARDAGCRAVATED ASSAUT2AGCRAVATED ASSAUT2IRF1816800DATE:4/6/2018TME:1105300PERIMETER POINT BVIRF181795DATE:4/11/2018TME:10247001BRANDEMEEL NIRF18184670DATE:4/16/2018TME:06311901ASSPEN WYIRF18184670DATE:4/16/2018TME:10302998NPATTERSON AVE THRTTETH STIRF182057DATE:4/26/2018TME:10114116NDIANA AVIRF1821974DATE:5/4/2018TME:01114116INDIANA AVIRF1821974DATE:5/16/2018TME:013288MOUTENCTH STIRF182481DATE:5/16/2018TME:0134116INDIANA AVIRF1824847DATE:5/16/2018TME:023211INVERNESS STIRF1824849DATE:5/16/2018TME:023715IDLEWILDE DRIRF1826959DATE:5/26/2018TME:14211006MANLY STIRF1826959DATE:5/31/2018TME:13713719MOIANA AVIRF1826959DATE:5/31/2018TME:1371058MEUVETENTI STIRF1826959DATE: <td< th=""><th></th><th></th><th></th><th></th><th></th><th></th><th></th><th></th></td<>								
IR#1832660DATE:628/2018TIME:0029801N MARTIN LUTHER KING JR DRAGGRAVTED ASSAULT25R#1816800DATE:41/2018TIME:105300PERIMETER POINT BVIR#181795DATE:41/2018TIME:1022014AGGRAVAVAVIR#1818469DATE:41/2018TIME:1022918GREENWAVAVIR#1818670DATE:41/2018TIME:12371385HOLLY CTIR#1821857DATE:5/2018TIME:12371385HOLLY CTIR#1821874DATE:5/2018TIME:10114116HIDRINS STIR#182487DATE:5/2018TIME:1031418HORNESS STIR#182487DATE:5/162018TIME:1031428HOURTERSNT STIR#182487DATE:5/162018TIME:1040835NOUTRENTH STIR#1824484DATE:5/162018TIME:1040835NOURTERNT STIR#1826349DATE:5/202018TIME:1031608BETHABARA PARK BV/UNIVERSITY PWIR#1826349DATE:5/20218TIME:1031608BETHABARA PARK BV/UNIVERSITY PWIR#1826349DATE:6/20218TIME:1031608BETHABARA PARK BV/UNIVERSITY PWIR#1826349DATE:6/20218TIME:1031608BETHABARA PARK BV/UNIVER								
NORTH WARD 25 IRF 1816800 DATE: 44/2018 TIME: 105 300 PERIMETER POINT BV IRF 1817795 DATE: 44/2018 TIME: 1024 7001 BRANDEMERE LIN IRF 1818469 DATE: 44/52018 TIME: 0243 GREWAY AV IRF 182057 DATE: 4262018 TIME: 1237 1388 HOLLY CT IRF 182057 DATE: 5/2018 TIME: 1237 1388 HOLLY CT IRF 1821974 DATE: 5/2018 TIME: 1231 628 WFOURTEENTH ST IRF 182421 DATE: 5/2018 TIME: 0203 21 INVERNESS ST IRF 1824449 DATE: 5/15/2018 TIME: 0213 628 WFOURTEENTH ST IRF 1824490 DATE: 5/16/2018 TIME: 0214 1006 MANLY ST IRF 1826595 DATE: 5/26/								
AGGRAVATED ASSAULT 25 IR# 1816800 DATE: 4/6/2018 TIME: 1105 300 PERIMETER POINT BV IR# 1818460 DATE: 4/15/2018 TIME: 2024 7001 BRANDEMERE LN IR# 1818469 DATE: 4/15/2018 TIME: 0631 1901 ASPEN WY IR# 1820557 DATE: 4/16/2018 TIME: 1070 2998 N PATTERSON AVE THRITETH ST IR# 1821588 DATE: 5/2/2018 TIME: 0111 4116 INDIAN AV IR# 1821588 DATE: 5/2/2018 TIME: 0203 21 INVERNESS ST IR# 1824448 DATE: 5/15/2018 TIME: 0225 175 IDLEWLED FN IR# 182453 DATE: 5/2/2018 TIME: 040 835 W ELVENTH ST IR# 1826555 DATE: 5/2/2018 TIME: 041 1006 MANLY ST IR# 182/2610								
IR#1816800DATE:4/02/018TIME:1105300PERIMETER POINT BVIR#1817955DATE:4/112/018TIME:0.20247001BRANDEMERE LNIR#1818469DATE:4/115/2018TIME:0.66311901ASPEN VYIR#1818670DATE:4/16/2018TIME:14292.218GREENWAY AVIR#1820557DATE:5/2/2018TIME:17002998N PATTERSON AV/E THIRTIETH STIR#1821574DATE:5/2/2018TIME:12371385HOLLY CTIR#1821974DATE:5/4/2018TIME:0.0332.1INVERNESS STIR#1824387DATE:5/15/2018TIME:0.9247836NORTH POINT BVIR#1824387DATE:5/16/2018TIME:0.9247836NORTH POINT BVIR#1826349DATE:5/25/2018TIME:14211006MANLY STIR#1826595DATE:5/26/2018TIME:14211006MANLY STIR#1826595DATE:5/31/2018TIME:13573719INDIANA AVIR#182449DATE:5/31/2018TIME:1031628W FOURTEENTH STIR#182449DATE:6/3/2018TIME:1030517W TWENTY-FIFTH STIR#182449DATE:6/3/2018TIME:1030517W TWENTY-FIFTH STIR#182449DATE:6/2/2018TIME:	NORTH W	ARD						
IR#181705DATE:4/11/2018TIME:2024701BRANDEMERE LNIR#1818670DATE:4/15/2018TIME:06311901ASPEN WYIR#182057DATE:4/16/2018TIME:14292218GREENWAY AVIR#182058DATE:5/2/2018TIME:1700298N PATTERSON AVE THIRTIETH STIR#1821588DATE:5/2/2018TIME:10114116INDIANA AVIR#182421DATE:5/6/2018TIME:01114116INDIANA AVIR#1824321DATE:5/16/2018TIME:020321INVERNESS STIR#1824434DATE:5/16/2018TIME:0924783W ELEVENTH STIR#1824535DATE:5/16/2018TIME:14211006MANLY STIR#1826595DATE:5/2/2018TIME:14211006MANLY STIR#1826595DATE:5/2/2018TIME:14211006MANLY STIR#1826490DATE:5/3/2018TIME:13373719INDIANA AVIR#1827491DATE:6/3/2018TIME:2031609BETHABARA PARK BV/UNIVERSITY PWIR#1827491DATE:6/3/2018TIME:1200234N CHERY STIR#182249DATE:6/3/2018TIME:1200234N CHERY STIR#182249DATE:6/3/2018TIME:1200231 <th></th> <th>AGGRAVA</th> <th>ATED ASSAUL</th> <th>Г</th> <th>25</th> <th></th> <th></th> <th></th>		AGGRAVA	ATED ASSAUL	Г	25			
IR#1818469DATE:4/15/2018TIME:06311901ASPEN WYIR#1818670DATE:4/16/2018TIME:14/292218GREENWAY AVIR#1820557DATE:4/26/2018TIME:17002998N PATTERSON AVE THIRTETH STIR#1821974DATE:5/4/2018TIME:12371385HOLLY CTIR#1822974DATE:5/4/2018TIME:01114116INDIANA AVIR#1824948DATE:5/1/5/2018TIME:020321INVERNESS STIR#1824387DATE:5/1/5/2018TIME:164085W FOURTEENTH STIR#1826349DATE:5/1/5/2018TIME:164085W FOURTEENTH STIR#1826359DATE:5/2/2018TIME:19211006MANLY STIR#1826359DATE:5/2/2018TIME:19211006MANLY STIR#1826349DATE:6/2/2018TIME:20316098BETHABARA PARK BV/UNIVERSITY PWIR#182449DATE:6/2/2018TIME:20316098BETHABARA PARK BV/UNIVERSITY PWIR#182941DATE:6/2/2018TIME:20362334N CHERRY STIR#182942DATE:6/2/2018TIME:2036234N CHERRY STIR#182945DATE:6/2/2018TIME:2036234N CHERRY STIR#182946DATE:6/1/2018TI	IR#	1816800	DATE:	4/6/2018	TIME:	1105	300	PERIMETER POINT BV
IR#1818670DATE:4/16/2018TIME:1/4292218GREENWAY AVIR#1820557DATE:4/26/2018TIME:1/7002998N PATTERSON AV/E THIRTIETH STIR#1821588DATE:5/2/2018TIME:1/114116INDIANA AVIR#1821421DATE:5/2/2018TIME:0/114116INDIANA AVIR#1822421DATE:5/6/2018TIME:0/21INVERNESS STIR#18244387DATE:5/16/2018TIME:0/21628W FOURTEENTH STIR#1824523DATE:5/16/2018TIME:0/92775IDLEWILDE DRIR#1826595DATE:5/2/2018TIME:1/4211006MANLY STIR#1826595DATE:5/2/2018TIME:1/4211006MANLY STIR#1827401DATE:5/3/2018TIME:1/3211/00MANLY STIR#182849DATE:6/2/2018TIME:1/3211/00MANLY STIR#182849DATE:6/3/2018TIME:1/3211/00MANLY STIR#182849DATE:6/3/2018TIME:1/3011/101/10IR#182947DATE:6/3/2018TIME:1/3022/34N CHERNY STIR#182947DATE:6/1/2018TIME:1/3022/31N GLENN AVIR#182946DATE:6/1/2018TIME:1/3022/31N GLENN AV </th <th>IR#</th> <th>1817795</th> <th>DATE:</th> <th>4/11/2018</th> <th>TIME:</th> <th>2024</th> <th>7001</th> <th>BRANDEMERE LN</th>	IR#	1817795	DATE:	4/11/2018	TIME:	2024	7001	BRANDEMERE LN
IR#182057DATE:4/26/2018TIME:17002998N PATTERSON AV/E THIRTIETH STIR#1821588DATE:5/2/2018TIME:12371385HOLLY CTIR#1821974DATE:5/4/2018TIME:01114116INDIANA AVIR#1824847DATE:5/6/2018TIME:020321INVERNESS STIR#1824848DATE:5/16/2018TIME:09247836NORTH POINT BVIR#1826349DATE:5/16/2018TIME:09247836NORTH POINT BVIR#1826595DATE:5/26/2018TIME:1640833W EUVERNESS TIR#1826595DATE:5/26/2018TIME:14211006MANLY STIR#1826595DATE:5/31/2018TIME:14211006MANLY STIR#1827401DATE:5/31/2018TIME:1031628W FOURTEENTH STIR#1827491DATE:6/3/1018TIME:20316098BETHABAR PARK BVUNIVERSITY PWIR#1829439DATE:6/3/2018TIME:2030234N CHERRY STIR#1829457DATE:6/3/2018TIME:20362318NGLENN AVIR#183926DATE:6/1/2018TIME:1003517W SEVENTEENTH STIR#1832426DATE:6/1/2018TIME:1033517W SEVENTEENTH STIR#1832426DATE:6/2/2018TIME:	IR#	1818469			TIME:		1901	ASPEN WY
IR#1821988DATE:5/2/2018TIME:12371385HOLLY CTIR#1821974DATE:5/4/2018TIME:01114116INDIANA AVIR#1822421DATE:5/6/2018TIME:20321INVERNESS STIR#1824437DATE:5/15/2018TIME:0247836NORTH POINT BVIR#1824438DATE:5/16/2018TIME:0925175DLEWILD DRIR#1826395DATE:5/26/2018TIME:1640835W ELEVENTH STIR#1826395DATE:5/26/2018TIME:14211006MANLY STIR#1827401DATE:5/31/2018TIME:13573719INDIANA AVIR#1828449DATE:6/4/2018TIME:1203234N CHERNY STIR#182849DATE:6/4/2018TIME:2003234N CHERNY STIR#182947DATE:6/1/2018TIME:2003211N GLENN AVIR#182947DATE:6/1/2018TIME:1003517W SEVENTEENTH STIR#183246DATE:6/2/2018TIME:1243507W TWENTY-FIFTH STIR#183247DATE:6/1/2018TIME:1243507W TWENTY-FIFTH STIR#183246DATE:6/1/2018TIME:1243507W TWENTY-FIFTH STIR#183246DATE:6/1/2018TIME:1243507W TWENT								
IR#1821974DATE:5/4/2018TIME:01114116INDIANA AVIR#1822421DATE:5/6/2018TIME:020321INVERNESS STIR#1824387DATE:5/16/2018TIME:020321INVERNESS STIR#1824387DATE:5/16/2018TIME:09247836NORTH POINT BVIR#1826349DATE:5/16/2018TIME:0925175IDLEWILDE DRIR#1826595DATE:5/26/2018TIME:14211006MANLY STIR#1826595DATE:5/26/2018TIME:14211006MANLY STIR#1827401DATE:5/31/2018TIME:1031628W FOURTEENTH STIR#1827401DATE:5/31/2018TIME:10316098BETHABARA PARK BV/UNIVERSITY PWIR#1828499DATE:6/3/2018TIME:1200444W TWENTY-FIFTH STIR#1828490DATE:6/3/2018TIME:1200444W TWENTY-FIFTH STIR#1832450DATE:6/10/2018TIME:1003517W SEVENTEENTH STIR#1832450DATE:6/10/2018TIME:1033517W SEVENTEENTH STIR#1832456DATE:6/17/2018TIME:1033517W SEVENTEENTH STIR#183256DATE:6/26/2018TIME:15117835NORTH POINT BVIR#183256DATE:6/26/2018 <td< th=""><th></th><th></th><th></th><th></th><th></th><th></th><th></th><th></th></td<>								
IR#182421DATE:5/6/2018TIME:020321INVERNESS STIR#18244387DATE:5/15/2018TIME:2131628WFOURTEENTH STIR#1824448DATE:5/15/2018TIME:10247836NORTH POINT BVIR#1826349DATE:5/16/2018TIME:1640835WELEVENTH STIR#1826355DATE:5/26/2018TIME:16411006MANLY STIR#1826595DATE:5/26/2018TIME:14211006MANLY STIR#1827491DATE:5/31/2018TIME:13573719INDIANA AVIR#182849DATE:6/4/2018TIME:20316098BETHABARA PARK BV/UNIVERSITY PWIR#182849DATE:6/2018TIME:20032334N CHERRY STIR#1829212DATE:6/10/2018TIME:1003517W SUENTEENTH STIR#1829430DATE:6/10/2018TIME:1003517W SUENTEENTH STIR#1829426DATE:6/10/2018TIME:1003517W SUENTEENTH STIR#1832050DATE:6/10/2018TIME:1003517W SUENTEENTH STIR#1832050DATE:6/10/2018TIME:1035NORTH POINT BVIR#1832050DATE:6/10/2018TIME:1036218M CHERY STIR#1832050DATE:6/26/2018TIME:1030 <t< th=""><th></th><th></th><th></th><th></th><th></th><th></th><th></th><th></th></t<>								
IR#1824387DATE:5/15/2018TIME:2131628W FOURTEENTH STIR#1824428DATE:5/16/2018TIME:09247836NORTH POINT BVIR#1824523DATE:5/16/2018TIME:0925175IDLEWILDE DRIR#1826595DATE:5/26/2018TIME:14211006MANLY STIR#1826595DATE:5/26/2018TIME:14211006MANLY STIR#1827401DATE:5/31/2018TIME:13773719IDDIANA AVIR#1828349DATE:6/4/2018TIME:20316098BETHABARA PARK BV/UNIVERSITY PWIR#1828449DATE:6/12/2018TIME:1200444W TWENTY-FIFTH STIR#1829212DATE:6/10/2018TIME:1003517W SEVENTEENTH STIR#1830716DATE:6/17/2018TIME:1003517W SEVENTEENTH STIR#1833226DATE:6/26/2018TIME:1033517W SEVENTEENTH STIR#1833226DATE:6/30/2018TIME:12334826OLD TOWNE VILLAGE CRIR#1832276DATE:6/30/2018TIME:1243507W TWENTY-THIRD STIR#182260DATE:6/30/2018TIME:1243507W TWENTY-THIRD STIR#1823260DATE:6/30/2018TIME:1243507W TWENTY-THIRD STIR#1823070DATE: <th></th> <th></th> <th></th> <th></th> <th></th> <th></th> <th></th> <th></th>								
IR#1824448DATE:5/16/2018TIME:09247836NORTH POINT BVIR#1826349DATE:5/16/2018TIME:1640835W ELEVENTH STIR#1826395DATE:5/26/2018TIME:1040835W ELEVENTH STIR#1826595DATE:5/26/2018TIME:14211006MANLY STIR#1826595DATE:5/26/2018TIME:14211006MANLY STIR#1827401DATE:5/31/2018TIME:13573719INDIANA AVIR#1828449DATE:6/3/2018TIME:20316098BETHABARA PARK BV/UNIVERSITY PWIR#1828449DATE:6/3/2018TIME:2004444W WENTY-FIFTH STIR#182947DATE:6/10/2018TIME:2100231N GLENN AVIR#182947DATE:6/11/2018TIME:1003517W SEVENTEENTH STIR#1832426DATE:6/2/2018TIME:1033517W SEVENTEENTH STIR#1832276DATE:6/2/2018TIME:1033517W SEVENTEENTH STIR#183226DATE:6/3/2018TIME:12334826OLD TOWNE VILLAGE CRIR#183226DATE:6/3/2018TIME:1243507W TWENTY-THIRD STIR#182050DATE:5/1/2018TIME:0001518MEREHUNT CTIR#182050DATE:5/1/2018TIME								
IR#1824523DATE:5/16/2018TIME:1640835W ELEVENTH STIR#1826595DATE:5/25/2018TIME:0925175IDLEWILDE DRIR#1826595DATE:5/26/2018TIME:14211006MANLY STIR#1826595DATE:5/26/2018TIME:14211006MANLY STIR#1827401DATE:5/31/2018TIME:13573719INDIANA AVIR#1828349DATE:6/4/2018TIME:20316098BETHABARA PARK BV/UNIVERSITY PWIR#1828449DATE:6/9/2018TIME:20032344N CHERKY STIR#182947DATE:6/10/2018TIME:2100231N GLENN AVIR#1829483DATE:6/10/2018TIME:20362344N CHERKY STIR#1830216DATE:6/10/2018TIME:2036218GREENWAY AVIR#183226DATE:6/30/2018TIME:19234826OLD TOWNE VILLAGE CRIR#183226DATE:6/30/2018TIME:19234826OLD TOWNE VILLAGE CRIR#1822760DATE:5/7/2018TIME:2143507W TWENTY-THIRD STIR#1822760DATE:5/7/2018TIME:2031510M EREHUNT CTIR#1822760DATE:5/1/2018TIME:00015108M EREHUNT CTIR#1822760DATE:5/1/2018TIME: <th></th> <th></th> <th></th> <th></th> <th></th> <th></th> <th></th> <th></th>								
IR#1826595DATE:5/26/2018TIME:14211006MANLY STIR#1826595DATE:5/26/2018TIME:14211006MANLY STIR#1827401DATE:5/31/2018TIME:1031628W FOURTEENTH STIR#1827491DATE:6/31/2018TIME:13573719INDIANA AVIR#1828349DATE:6/4/2018TIME:20316098BETHABARA PARK BV/UNIVERSITY PWIR#1828449DATE:6/9/2018TIME:20302334N CHERRY STIR#182912DATE:6/10/2018TIME:2100231N GLENN AVIR#1829483DATE:6/11/2018TIME:2100231N GLENN AVIR#1830716DATE:6/11/2018TIME:20362218GREENWAY AVIR#1833226DATE:6/26/2018TIME:19234826OLD TOWNE VILLAGE CRIR#1833226DATE:6/3/2018TIME:19234826OLD TOWNE VILLAGE CRIR#182760DATE:5/1/2018TIME:2143507W TWENTY-THIRD STIR#182070DATE:5/1/2018TIME:2036218GREENWAY AVIR#1816401DATE:5/1/2018TIME:2143507W TWENTY-THIRD STIR#1825700DATE:5/1/2018TIME:2036218GREENWAY AVIR#1816401DATE:5/1/2018TIME: <th></th> <th></th> <th></th> <th></th> <th></th> <th></th> <th></th> <th></th>								
IR#1826595DATE:5/26/2018TIME:14211006MANLY STIR#1827401DATE:5/31/2018TIME:00316.28W FOURTEENTH STIR#1827491DATE:5/31/2018TIME:13573719INDIANA AVIR#1828449DATE:6/4/2018TIME:20316098BETHABARA PARK BV/UNIVERSITY PWIR#1828449DATE:6/5/2018TIME:1200444W TWENTY-FIFTH STIR#182912DATE:6/9/2018TIME:1200231N CHERRY STIR#1829547DATE:6/10/2018TIME:2100231N CHERRY STIR#1830716DATE:6/11/2018TIME:1403300VISTA CRIR#183226DATE:6/26/2018TIME:19234826OLD TOWNE VILLAGE CRIR#183226DATE:6/30/2018TIME:19234826OLD TOWNE VILLAGE CRIR#183226DATE:5/1/2018TIME:2143507W TWENTY-FIRD STIR#1846019DATE:5/1/2018TIME:21434826OLD TOWNE VILLAGE CRIR#1846039DATE:5/1/2018TIME:20362188MEREHUNT CTIR#1840619DATE:5/22/2018TIME:20373112INDIANA AVIR#1840619DATE:5/22/2018TIME:2037312BETHABARA POIR#1820570DATE:6/8/2018<	IR#	1826349	DATE:	5/25/2018	TIME:	0925	175	IDLEWILDE DR
IR#1827401DATE:5/31/2018TIME:0031628W FOURTEENTH STIR#1827491DATE:5/31/2018TIME:13573719INDIANA AVIR#1828349DATE:6/4/2018TIME:20316098BETHABARA PARK BV/UNIVERSITY PWIR#1828449DATE:6/5/2018TIME:1200444W TWENTY-FIFTH STIR#1829483DATE:6/10/2018TIME:20032334N CHERRY STIR#1829487DATE:6/11/2018TIME:1003517W SEVENTEENTH STIR#1830716DATE:6/17/2018TIME:1003517W SEVENTEENTH STIR#1830276DATE:6/2018TIME:1408300VISTA CRIR#183226DATE:6/27/2018TIME:15517835NORTH POINT BVIR#183226DATE:6/30/2018TIME:19234826OLD TOWNE VILLAGE CRIR#186039DATE:5/7/2018TIME:10005108MEREHUNT CTIR#1816401DATE:4/2/2018TIME:00015108MEREHUNT CTIR#181639DATE:5/1/2018TIME:20213112INDIANA AVIR#182500DATE:5/1/2018TIME:20352367BETHABARA RDIR#182509DATE:5/1/2018TIME:20315108MEREHUNT CTIR#1826907DATE:6/8/2018TIME: <th>IR#</th> <th>1826595</th> <th>DATE:</th> <th>5/26/2018</th> <th>TIME:</th> <th>1421</th> <th>1006</th> <th>MANLY ST</th>	IR#	1826595	DATE:	5/26/2018	TIME:	1421	1006	MANLY ST
IR#1827491DATE:5/31/2018TIME:13573719INDIANA AVIR#1828349DATE:6/4/2018TIME:20316098BETHABARA PARK BV/UNIVERSITY PWIR#1828449DATE:6/5/2018TIME:2030234N CHERRY STIR#1829121DATE:6/10/2018TIME:2030231N GLENN AVIR#1829483DATE:6/10/2018TIME:2100231N GLENN AVIR#1829547DATE:6/11/2018TIME:1003517W SEVENTEENTH STIR#1830716DATE:6/17/2018TIME:1408300VISTA CRIR#183226DATE:6/26/2018TIME:15517835NORTH POINT BVIR#183226DATE:6/27/2018TIME:12324826OLD TOWNE VILLAGE CRIR#183226DATE:5/7/2018TIME:2143507W TWENTY-THIRD STIR#1816039DATE:4/2/2018TIME:00005108MEREHUNT CTIR#1816039DATE:4/2/2018TIME:0235236BETHABARA RDIR#1825709DATE:6/2/2018TIME:02013112INDIANA AVIR#1826511DATE:6/2/2018TIME:0235237BETHABARA RDIR#182650DATE:6/2/2018TIME:0235237BETHABARA RDIR#182067DATE:6/2/2018TIME:0235<	IR#							
IR# 1828349 DATE: 6/4/2018 TIME: 2031 6098 BETHABARA PARK BV/UNIVERSITY PW IR# 1828449 DATE: 6/5/2018 TIME: 1200 444 W TWENTY-FIFTH ST IR# 1829212 DATE: 6/9/2018 TIME: 1200 2334 N CHERRY ST IR# 1829483 DATE: 6/10/2018 TIME: 2100 231 N GLENN AV IR# 1830716 DATE: 6/11/2018 TIME: 1408 300 VISTA CR IR# 1832426 DATE: 6/27/2018 TIME: 1408 300 VISTA CR IR# 1832266 DATE: 6/27/2018 TIME: 151 7855 NORTH POINT BV IR# 183226 DATE: 6/30/2018 TIME: 1923 4826 OLD TOWNE VILLAGE CR IR# 1816039 DATE: 5/7/2018 TIME: 2143 507 W TWENTY-FHIRD ST IR# 1816401 DATE: 4/2/2018 TIME: 1923 4826 OLD TOWNE VILLAGE CR IR# 1816401								
IR# 1828449 DATE: 6/5/2018 TIME: 1200 444 W TWENTY-FIFTH ST IR# 1829212 DATE: 6/9/2018 TIME: 0203 2334 N CHERRY ST IR# 1829483 DATE: 6/10/2018 TIME: 1003 517 W SEVENTEENTH ST IR# 1830716 DATE: 6/17/2018 TIME: 1003 517 W SEVENTEENTH ST IR# 1830716 DATE: 6/17/2018 TIME: 1003 517 W SEVENTEENTH ST IR# 1830716 DATE: 6/2/2018 TIME: 1003 00 VISTA CR IR# 1832426 DATE: 6/2/2018 TIME: 1923 4826 OLD TOWNE VILLAGE CR IR# 1832576 DATE: 6/3/2018 TIME: 1923 4826 OLD TOWNE VILLAGE CR IR# 1822760 DATE: 5/7/2018 TIME: 1923 4826 OLD TOWNE VILLAGE CR IR# 186039 DATE: 5/7/2018 TIME: 1433 507 W TWENTY-THIRD ST IR# 1816040 <th></th> <th></th> <th></th> <th></th> <th></th> <th></th> <th></th> <th></th>								
IR# 1829212 DATE: 6/9/2018 TIME: 0203 2334 N CHERRY ST IR# 1829483 DATE: 6/10/2018 TIME: 2100 231 N GLENN AV IR# 1829547 DATE: 6/11/2018 TIME: 1003 517 W SEVENTEENTH ST IR# 1830716 DATE: 6/17/2018 TIME: 1003 500 VISTA CR IR# 1832426 DATE: 6/26/2018 TIME: 2036 2218 GREENWAY AV IR# 1832266 DATE: 6/27/2018 TIME: 1923 4826 OLD TOWNE VILLAGE CR IR# 1832260 DATE: 6/30/2018 TIME: 1923 4826 OLD TOWNE VILLAGE CR IR# 1822760 DATE: 5/7/2018 TIME: 1923 4826 OLD TOWNE VILLAGE CR IR# 1816039 DATE: 4/2/2018 TIME: 1923 4826 OLD TOWNE VILLAGE CR IR# 1816401 DATE: 4/2/2018 TIME: 0143 112 INDIANA AV IR# 1820570								
IR# 1829483 DATE: 6/10/2018 TIME: 2100 231 N GLENN AV IR# 1829547 DATE: 6/11/2018 TIME: 1003 517 W SEVENTEENTH ST IR# 1830716 DATE: 6/17/2018 TIME: 1408 300 VISTA CR IR# 1830716 DATE: 6/26/2018 TIME: 2036 2218 GREENWAY AV IR# 183226 DATE: 6/26/2018 TIME: 1923 4826 OLD TOWNE VILLAGE CR IR# 183226 DATE: 6/30/2018 TIME: 1923 4826 OLD TOWNE VILLAGE CR IR# 1822760 DATE: 5/7/2018 TIME: 1923 4826 OLD TOWNE VILLAGE CR IR# 1820760 DATE: 5/7/2018 TIME: 1043 507 W TWENTY-THIRD ST IR# 1816039 DATE: 5/7/2018 TIME: 001 5108 MEREHUNT CT IR# 1816040 DATE: 4/2/2018 TIME: 0021 3112 INDANA AV IR# 1816039 DA								
IR# 1829547 DATE: 6/11/2018 TIME: 1003 517 W SEVENTEENTH ST IR# 1830716 DATE: 6/17/2018 TIME: 1408 300 VISTA CR IR# 1832426 DATE: 6/26/2018 TIME: 2036 2218 GREENWAY AV IR# 1832576 DATE: 6/27/2018 TIME: 1551 7835 NORTH POINT BV IR# 1832576 DATE: 6/27/2018 TIME: 1923 4826 OLD TOWNE VILLAGE CR IR# 18322760 DATE: 5/7/2018 TIME: 2143 507 W TWENTY-THIRD ST IR# 1820700 DATE: 5/7/2018 TIME: 0000 5108 MEREHUNT CT IR# 1816039 DATE: 4/2/2018 TIME: 0021 3112 INDIANA AV IR# 1816401 DATE: 5/1/2018 TIME: 0235 2367 BETHABARA RD IR# 1825709 DATE: 5/1/2018 TIME: 0437 498 W TWENTY-FOURTH ST/N CHERRY ST IR# 1829067								
IR# 1830716 DATE: 6/17/2018 TIME: 1408 300 VISTA CR IR# 1832426 DATE: 6/26/2018 TIME: 2036 2218 GREENWAY AV IR# 1832276 DATE: 6/27/2018 TIME: 1551 7835 NORTH POINT BV IR# 1833226 DATE: 6/30/2018 TIME: 1923 4826 OLD TOWNE VILLAGE CR BURGLARY - B&E I I Image: 1923 4826 OLD TOWNE VILLAGE CR IR# 1822760 DATE: 5/7/2018 TIME: 1923 4826 OLD TOWNE VILLAGE CR IR# 1822760 DATE: 5/7/2018 TIME: 12 VISTA CR VIENTY-THIRD ST IR# 1816039 DATE: 5/7/2018 TIME: 0001 5108 MEREHUNT CT IR# 1816040 DATE: 4/2/2018 TIME: 0021 3112 INDIANA AV IR# 1825709 DATE: 5/1/2018 TIME: 1437 498 W TWENTY-FOURTH ST/N CHERRY ST IR# 182067 DAT								
IR# 1832576 DATE: 6/27/2018 TIME: 1551 7835 NORTH POINT BV IR# 1833226 DATE: 6/30/2018 TIME: 1923 4826 OLD TOWNE VILLAGE CR BURGLARY - B&E I I I I III 1923 507 W TWENTY-THIRD ST IR# 1822760 DATE: 5/7/2018 TIME: 2143 507 W TWENTY-THIRD ST IR# 1816039 DATE: 5/7/2018 TIME: 0000 5108 MEREHUNT CT IR# 1816401 DATE: 4/2/2018 TIME: 0021 3112 INDIANA AV IR# 1821511 DATE: 5/1/2018 TIME: 0235 2367 BETHABARA RD IR# 1825709 DATE: 6/8/2018 TIME: 1437 498 W TWENTY-FOURTH ST/N CHERRY ST IR# 1828991 DATE: 6/8/2018 TIME: 1437 498 W TWENTY PW/LONG DR IR# 1829067 DATE: 6/11/2018 TIME: 1437 498 W TWENTY PW/LONG DR IR#			DATE:					
IR#1833226DATE:6/30/2018TIME:19234826OLD TOWNE VILLAGE CRBURGLARY - B&EIIR#1822760DATE:5/7/2018TIME:2143507W TWENTY-THIRD STROBBERYI2IR#1816039DATE:4/2/2018TIME:00005108MEREHUNT CTIR#1816401DATE:4/4/2018TIME:00213112INDIANA AVIR#1825709DATE:5/1/2018TIME:22352367BETHABARA RDIR#1825709DATE:5/2/2/018TIME:1437498W TWENTY-FOURTH ST/N CHERRY STIR#1828991DATE:6/8/2018TIME:1437498UNIVERSITY PW/LONG DRIR#1829067DATE:6/8/2018TIME:1437498UNIVERSITY PW/LONG DRIR#1830062DATE:6/11/2018TIME:1003517W SEVENTEENTH STIR#1830062DATE:6/13/2018TIME:23015201OLD OAK DRIR#1830074DATE:6/13/2018TIME:234231N GLENN AVIR#1830989DATE:6/13/2018TIME:01361301THURMOND STIR#183089DATE:6/13/2018TIME:16252502DRUID HILLS DR	IR#	1832426	DATE:	6/26/2018	TIME:	2036	2218	GREENWAY AV
BURGLARY - B&E1IR#1822760DATE:5/7/2018TIME:2143507W TWENTY-THIRD STROBBERY12IR#1816039DATE:4/2/2018TIME:00005108MEREHUNT CTIR#1816401DATE:4/4/2018TIME:00013112INDIANA AVIR#1821511DATE:5/1/2018TIME:22352367BETHABARA RDIR#1825709DATE:5/22/2018TIME:1437498W TWENTY-FOURTH ST/N CHERRY STIR#1828991DATE:6/8/2018TIME:1437498UNIVERSITY PW/LONG DRIR#1829067DATE:6/8/2018TIME:13481237BETHABARA POINTE CRIR#1830062DATE:6/11/2018TIME:1003517W SEVENTEENTH STIR#1830074DATE:6/13/2018TIME:234231N GLENN AVIR#1830989DATE:6/13/2018TIME:01361301THURMOND STIR#183089DATE:6/13/2018TIME:01361301THURMOND STIR#1831865DATE:6/23/2018TIME:16252502DRUID HILLS DR	IR#	1832576	DATE:	6/27/2018	TIME:	1551	7835	NORTH POINT BV
IR# 1822760 DATE: 5/7/2018 TIME: 2143 507 W TWENTY-THIRD ST ROBBERY I2 IR# 1816039 DATE: 4/2/2018 TIME: 0000 5108 MEREHUNT CT IR# 1816401 DATE: 4/2/2018 TIME: 0021 3112 INDIANA AV IR# 1821511 DATE: 5/1/2018 TIME: 2235 2367 BETHABARA RD IR# 1825709 DATE: 5/1/2018 TIME: 1437 498 W TWENTY-FOURTH ST/N CHERRY ST IR# 1828991 DATE: 6/8/2018 TIME: 1437 498 UNIVERSITY PW/LONG DR IR# 1829067 DATE: 6/8/2018 TIME: 1438 1237 BETHABARA POINTE CR IR# 182062 DATE: 6/11/2018 TIME: 1003 517 W SEVENTEENTH ST IR# 1830062 DATE: 6/13/2018 TIME: 2301 5201 OLD OAK DR IR# 1830	IR#			6/30/2018		1923	4826	OLD TOWNE VILLAGE CR
ROBBERY 12 IR# 1816039 DATE: 4/2/2018 TIME: 0000 5108 MEREHUNT CT IR# 1816401 DATE: 4/4/2018 TIME: 0021 3112 INDIANA AV IR# 1821511 DATE: 5/1/2018 TIME: 2235 2367 BETHABARA RD IR# 1825709 DATE: 5/1/2018 TIME: 1437 498 W TWENTY-FOURTH ST/N CHERRY ST IR# 1828991 DATE: 6/8/2018 TIME: 1437 498 UNIVERSITY PW/LONG DR IR# 1829067 DATE: 6/8/2018 TIME: 1438 1237 BETHABARA POINTE CR IR# 1829067 DATE: 6/11/2018 TIME: 1003 517 W SEVENTEENTH ST IR# 1830062 DATE: 6/13/2018 TIME: 2301 5201 OLD OAK DR IR# 1830074 DATE: 6/13/2018 TIME: 234 231 N GLENN AV IR# 1830989 <th></th> <th></th> <th></th> <th></th> <th></th> <th></th> <th></th> <th></th>								
IR# 1816039 DATE: 4/2/2018 TIME: 0000 5108 MEREHUNT CT IR# 1816401 DATE: 4/4/2018 TIME: 0021 3112 INDIANA AV IR# 1821511 DATE: 5/1/2018 TIME: 2235 2367 BETHABARA RD IR# 1825709 DATE: 5/12/2018 TIME: 1437 498 W TWENTY-FOURTH ST/N CHERRY ST IR# 1828991 DATE: 6/8/2018 TIME: 0655 3798 UNIVERSITY PW/LONG DR IR# 1829067 DATE: 6/8/2018 TIME: 1348 1237 BETHABARA POINTE CR IR# 1829547 DATE: 6/11/2018 TIME: 1003 517 W SEVENTEENTH ST IR# 1830062 DATE: 6/13/2018 TIME: 2301 5201 OLD OAK DR IR# 1830074 DATE: 6/13/2018 TIME: 234 231 N GLENN AV IR# 1830989 DATE: 6/19/2018 TIME: 0136 1301 THURMOND ST IR# 1831865	IR#			5/7/2018		2143	507	W TWENTY-THIRD ST
IR# 1816401 DATE: 4/4/2018 TIME: 0021 3112 INDIANA AV IR# 1821511 DATE: 5/1/2018 TIME: 2235 2367 BETHABARA RD IR# 1825709 DATE: 5/22/2018 TIME: 1437 498 W TWENTY-FOURTH ST/N CHERRY ST IR# 1828991 DATE: 6/8/2018 TIME: 1655 3798 UNIVERSITY PW/LONG DR IR# 1829067 DATE: 6/8/2018 TIME: 1348 1237 BETHABARA POINTE CR IR# 1829547 DATE: 6/11/2018 TIME: 1003 517 W SEVENTEENTH ST IR# 1830062 DATE: 6/13/2018 TIME: 2301 5201 OLD OAK DR IR# 1830074 DATE: 6/13/2018 TIME: 231 N GLENN AV IR# 1830989 DATE: 6/19/2018 TIME: 0136 1301 THURMOND ST IR# 1831865 DATE: 6/23/2018 TIME: 1625 2502 DRUID HILLS DR <th></th> <th></th> <th></th> <th></th> <th></th> <th></th> <th></th> <th></th>								
IR# 1821511 DATE: 5/1/2018 TIME: 2235 2367 BETHABARA RD IR# 1825709 DATE: 5/22/2018 TIME: 1437 498 W TWENTY-FOURTH ST/N CHERRY ST IR# 1828991 DATE: 6/8/2018 TIME: 0655 3798 UNIVERSITY PW/LONG DR IR# 1829067 DATE: 6/8/2018 TIME: 1348 1237 BETHABARA POINTE CR IR# 1829547 DATE: 6/11/2018 TIME: 1003 517 W SEVENTEENTH ST IR# 1830062 DATE: 6/13/2018 TIME: 2301 5201 OLD OAK DR IR# 1830074 DATE: 6/13/2018 TIME: 234 231 N GLENN AV IR# 1830989 DATE: 6/12/2018 TIME: 0136 1301 THURMOND ST IR# 1831865 DATE: 6/23/2018 TIME: 1625 2502 DRUID HILLS DR								
IR# 1825709 DATE: 5/22/2018 TIME: 1437 498 W TWENTY-FOURTH ST/N CHERRY ST IR# 1828991 DATE: 6/8/2018 TIME: 0655 3798 UNIVERSITY PW/LONG DR IR# 1829067 DATE: 6/8/2018 TIME: 1348 1237 BETHABARA POINTE CR IR# 1829547 DATE: 6/11/2018 TIME: 1003 517 W SEVENTEENTH ST IR# 1830062 DATE: 6/13/2018 TIME: 2301 5201 OLD OAK DR IR# 1830074 DATE: 6/13/2018 TIME: 2234 231 N GLENN AV IR# 1830989 DATE: 6/19/2018 TIME: 0136 1301 THURMOND ST IR# 1831865 DATE: 6/23/2018 TIME: 1625 2502 DRUID HILLS DR								
IR# 1828991 DATE: 6/8/2018 TIME: 0655 3798 UNIVERSITY PW/LONG DR IR# 1829067 DATE: 6/8/2018 TIME: 1348 1237 BETHABARA POINTE CR IR# 1829547 DATE: 6/11/2018 TIME: 1003 517 W SEVENTEENTH ST IR# 1830062 DATE: 6/13/2018 TIME: 2301 5201 OLD OAK DR IR# 1830074 DATE: 6/13/2018 TIME: 2234 231 N GLENN AV IR# 1830989 DATE: 6/19/2018 TIME: 0136 1301 THURMOND ST IR# 1831865 DATE: 6/23/2018 TIME: 1625 2502 DRUID HILLS DR								
IR# 1829067 DATE: 6/8/2018 TIME: 1348 1237 BETHABARA POINTE CR IR# 1829547 DATE: 6/11/2018 TIME: 1003 517 W SEVENTEENTH ST IR# 1830062 DATE: 6/13/2018 TIME: 2301 5201 OLD OAK DR IR# 1830074 DATE: 6/13/2018 TIME: 2234 231 N GLENN AV IR# 1830989 DATE: 6/19/2018 TIME: 0136 1301 THURMOND ST IR# 1831865 DATE: 6/23/2018 TIME: 1625 2502 DRUID HILLS DR								
IR# 1829547 DATE: 6/11/2018 TIME: 1003 517 W SEVENTEENTH ST IR# 1830062 DATE: 6/13/2018 TIME: 2301 5201 OLD OAK DR IR# 1830074 DATE: 6/13/2018 TIME: 2234 231 N GLENN AV IR# 1830989 DATE: 6/19/2018 TIME: 0136 1301 THURMOND ST IR# 1831865 DATE: 6/23/2018 TIME: 1625 2502 DRUID HILLS DR								
IR# 1830062 DATE: 6/13/2018 TIME: 2301 5201 OLD OAK DR IR# 1830074 DATE: 6/13/2018 TIME: 2234 231 N GLENN AV IR# 1830989 DATE: 6/19/2018 TIME: 0136 1301 THURMOND ST IR# 1831865 DATE: 6/23/2018 TIME: 1625 2502 DRUID HILLS DR								
IR# 1830074 DATE: 6/13/2018 TIME: 2234 231 N GLENN AV IR# 1830989 DATE: 6/19/2018 TIME: 0136 1301 THURMOND ST IR# 1831865 DATE: 6/23/2018 TIME: 1625 2502 DRUID HILLS DR								
IR# 1831865 DATE: 6/23/2018 TIME: 1625 2502 DRUID HILLS DR								
		1830989						
IR# 1833075 DATE: 6/30/2018 TIME: 0038 2515 COLLINS ST								
	1R#	1833075	DATE:	6/30/2018	TIME:	0038	2515	COLLINS ST

REPORT ONLY INDICATES A FIREARM WAS PRESENT DURING THE INCIDENT. PRESENCE OF A FIREARM DOES NOT INDICATE THE VICTIM WAS SHOT. Page 52

NORTHEA	ST WARD						
		ATED ASSAUL	Т	33			
IR#	1816582	DATE:	4/4/2018	TIME:	2311	5381	NITA DR
IR#	1816752	DATE:	4/6/2018	TIME:	0238	4619	OAK RIDGE DR
IR#	1818936	DATE:	4/17/2018	TIME:	2300	5299	N CHERRY ST/UNIVERSITY PW
IR#	1819701	DATE:	4/22/2018	TIME:	0223	3006	CARR CT
IR#	1820042	DATE:	4/24/2018	TIME:	0017	2747	PIEDMONT CR
IR#	1820407	DATE:	4/25/2018	TIME:	2210	2700	PIEDMONT CR
IR#	1821318	DATE:	4/30/2018	TIME:	2200	1102	NEW HOPE LN
IR#	1821742	DATE:	5/2/2018	TIME:	2339	5357	PINE VIEW DR
IR#	1821959	DATE:	5/3/2018	TIME:	2245	3020	CARVER SCHOOL RD
IR#	1821961	DATE:	5/3/2018	TIME:	2334	2730	PIEDMONT CR
IR#	1822561	DATE:	5/6/2018	TIME:	2151	3300	N LIBERTY ST
IR#	1822517	DATE:	5/6/2018	TIME:	1619	3936	COTTINGTON DR
IR#	1822643	DATE: DATE:	5/7/2018	TIME: TIME:	1218	4678 1498	OLD WALKERTOWN RD/CARVER SCHOOL RD E TWENTY-FOURTH ST/N DUNLEITH AV
IR# IR#	1823366 1824620	DATE:	5/10/2018 5/17/2018	TIME:	2218 0143	2238	IVY AV
IR#	1824620	DATE:	5/16/2018	TIME: TIME:	1142	3500	CARVER SCHOOL RD
IR#	1825255	DATE:	5/19/2018	TIME:	2357	1826	PINEDALE DR
IR#	1825235	DATE:	5/19/2018	TIME:	1112	3130	BUTTERFIELD DR
IR#	1825379	DATE:	5/20/2018	TIME:	1912	2399	N CLEVELAND AV/E TWENTY-FOURTH ST
IR#	1825351	DATE:	5/20/2018	TIME:	1540	4838	OLD RURAL HALL RD
IR#	1825291	DATE:	5/20/2018	TIME:	0738	2412	IVY AV
IR#	1825466	DATE:	5/21/2018	TIME:	1016	3023	BON AIR AV
IR#	1825466	DATE:	5/21/2018	TIME:	1016	3023	BON AIR AV
IR#	1827177	DATE:	5/29/2018	TIME:	2333	1500	E TWENTY-FIRST ST
IR#	1827272	DATE:	5/30/2018	TIME:	1307	1039	E SEVENTEENTH ST
IR#	1827609	DATE:	5/31/2018	TIME:	2242	2709	PIEDMONT CR
IR#	1828398	DATE:	6/5/2018	TIME:	0503	6428	UNIVERSITY PW
IR#	1828373	DATE:	6/4/2018	TIME:	2228	100	STAGECOACH RD
IR#	1830810	DATE:	6/18/2018	TIME:	0039	3021	N PATTERSON AV
IR#	1830996	DATE:	6/19/2018	TIME:	0321	4349	JOSEPH SAMUELS DR/PROMISE LAND CT
IR#	1831208	DATE:	6/20/2018	TIME:	1222	3951	NORTHAMPTON DR
IR#	1832069	DATE:	6/24/2018	TIME:	2214	1198	E SEVENTEENTH ST/N CLEVELAND AV
IR#	1832388	DATE:	6/26/2018	TIME:	1727	2612	CLAREMONT AV
	BURGLAI			1			
IR#	1828317	DATE:	6/4/2018	TIME:	1704	3521	CARVER SCHOOL RD
	ROBBERY			14			
IR#	1818022	DATE:	4/13/2018	TIME:	0226	653	AKRON DR
IR#	1818116	DATE:	4/13/2018	TIME:	1431	2399	N LIBERTY ST/E TWENTY-FOURTH ST
IR#	1818579	DATE:	4/16/2018	TIME:	0504	6205	UNIVERSITY PW
IR#	1818739	DATE:	4/16/2018	TIME:	2131	1146	E FIFTEENTH ST
IR#	1819720	DATE:	4/22/2018	TIME:	0532	3150	NEW WALKERTOWN RD
IR# IR#	1820637 1820948	DATE: DATE:	4/27/2018 4/28/2018	TIME: TIME:	0451 1826	6205 1141	UNIVERSITY PW MOTOR RD
IR#	1820948	DATE:	5/3/2018	TIME:	1536	5399	NITA DR/NOEL DR
IR#	1822165	DATE:	5/4/2018	TIME:	2036	1610	TWENTY-SECOND ST
IR#	1829081	DATE:	6/8/2018	TIME:	1502	340	MOTOR RD
IR#	1830088	DATE:	6/14/2018	TIME:	0320	653	AKRON DR
IR#	1831038	DATE:	6/19/2018	TIME:	1108	4349	GROVE AV
IR#	1831337	DATE:	6/20/2018	TIME:	2310	3810	N PATTERSON AV
IR#	1831542	DATE:	6/22/2018	TIME:	0029	2769	PIEDMONT CR
NORTHW	EST WARD						
	AGGRAV	ATED ASSAUL	Т	5			
IR#	1816407	DATE:	4/4/2018	TIME:	0201	820	W SEVENTH ST
IR#	1819150	DATE:	4/19/2018	TIME:	0000	3515	YARBROUGH AV
IR#	1824213	DATE:	5/15/2018	TIME:	0711	705	BROOKSTOWN AV
IR#	1825249	DATE:	5/19/2018	TIME:	2245	3836	REYNOLDA RD
IR#	1829214	DATE:	6/9/2018	TIME:	0301	625	W SIXTH ST
	ROBBERY			5			
IR#	1816056	DATE:	4/2/2018	TIME:	0653	101	S BROAD ST
IR#	1816410	DATE:	4/4/2018	TIME:	0355	3652	REYNOLDA RD
IR#	1817819	DATE:	4/11/2018	TIME:	2349	473	WEST END BV
IR#	1827178	DATE:	5/29/2018	TIME:	2327	635	COLISEUM DR
IR#	1827179	DATE:	5/29/2018	TIME:	2327	635	COLISEUM DR

REPORT ONLY INDICATES A FIREARM WAS PRESENT DURING THE INCIDENT. PRESENCE OF A FIREARM DOES NOT INDICATE THE VICTIM WAS SHOT._{Page 53}

SOUTH	WARD

<u>SOUTH W</u>							
	AGGRAV	ATED ASSAUL	Т	10			
IR#	1816051	DATE:	4/2/2018	TIME:	0505	407	GRANVILLE DR
IR#	1820967	DATE:	4/28/2018	TIME:	1909	3588	HEATHROW DR
IR#	1822589	DATE:	5/7/2018	TIME:	0149	2051	SAPONI VILLAGE CT
IR#	1825213	DATE:	5/19/2018	TIME:	2037	999	SALISBURY RIDGE RD
IR#	1824042	DATE:	5/14/2018	TIME:	0951	1200	SILAS CREEK PW
IR#	1826465	DATE:	5/25/2018	TIME:	1928	3399	BURKE MILL RD/GRIFFITH RD
IR#	1829515	DATE:	6/10/2018	TIME:	2351	1798	RALEE DR/ARDMORE RD
IR#	1831487	DATE:	6/21/2018	TIME:	1926	3169	PETERS CREEK PW/SOUTHPARK BV
IR#	1832238	DATE:	6/25/2018	TIME:	2134	2238	HOLLYROOD ST
IR#	1833022	DATE:	6/29/2018	TIME:	2012		EB 40/S STRATFORD RD
	HOMICID			1			
IR#	1822589	DATE:	5/7/2018	TIME:	0149	2051	SAPONI VILLAGE CT
1117			5/1/2018	9	0149	2031	SALONI VILLAGE CI
	ROBBERY		4/12/2010		10.40		DANA OT
IR#	1818179	DATE:	4/13/2018	TIME:	1842	511	DANA CT
IR#	1819670	DATE:	4/21/2018	TIME:	2239	1724	CARRIAGE COVE LN
IR#	1820125	DATE:	4/24/2018	TIME:	1330	1111	SALEM VALLEY RD
IR#	1820428	DATE:	4/26/2018	TIME:	0300	800	HANES MALL BV
IR#	1821421	DATE:	5/1/2018	TIME:	1501	898	COTTON ST/S GREEN ST
IR#	1824200	DATE:	5/15/2018	TIME:	0221	855	HANES MALL BV
IR#	1825823	DATE:	5/23/2018	TIME:	0252	1755	POPE RD
IR#	1827087	DATE:	5/29/2018	TIME:	1456	2017	S BROAD ST
IR#	1831538	DATE:	6/21/2018	TIME:	2340	1067	HUTTON ST
<u>SOUTHEA</u>	ST WARD						
	AGGRAV	ATED ASSAUL	Т	21			
IR#	1816743	DATE:	4/5/2018	TIME:	2336	837	GOLDFLOSS ST
IR#	1819806	DATE:	4/22/2018	TIME:	1948	4152	SALEM SPRINGS CT
IR#	1819979	DATE:	4/23/2018	TIME:	1637	1412	VERDUN ST
IR#	1821099	DATE:	4/29/2018	TIME:	1622	3510	PLAZA RIDGE CR
IR#	1821704	DATE:	5/2/2018	TIME:	2001	1606	OAK CROFT DR
IR#	1822310	DATE:	5/5/2018	TIME:	1559	2632	PEACHTREE ST
IR#	1822975	DATE:	5/8/2018	TIME:	2230	2319	SINK ST
IR#	1823298	DATE:	5/10/2018	TIME:	1612	2503	WATERBURY ST
IR#	1824406	DATE:	5/16/2018	TIME:	0018	808	E DEVONSHIRE ST
IR#	1824538	DATE:	5/16/2018	TIME:	1720	1546	ARGONNE BV
IR#	1825048	DATE:	5/18/2018	TIME:	2152	2200	NISSEN AV
IR#	1826490	DATE:	5/25/2018	TIME:	2034	4820	REGALWOOD DR
IR#	1826858	DATE:	5/28/2018	TIME:	1049	900	CASSELL ST
IR#	1827045	DATE:	5/29/2018	TIME:	1111	4075	GREENE HAVEN DR
IR#	1828415	DATE:	6/5/2018	TIME:	0807		SB 52/S MAIN ST
IR#	1829469	DATE:	6/10/2018	TIME:	1846	2901	WAUGHTOWN ST
IR#	1829626	DATE:	6/11/2018	TIME:	1635		EB 40/E CLEMMONSVILLE RD
IR#	1829844	DATE:	6/12/2018	TIME:	1723	1606	OAK CROFT DR
IR#	1830628	DATE:	6/17/2018	TIME:	0030	3016	HIGH POINT RD
IR#	1831715	DATE:	6/22/2018	TIME:	2018		WB 40/NB 311_WB 40 RA
IR#	1832226	DATE:	6/25/2018	TIME:	1818	3221	SWAIM RD
	BURGLAI			1			
IR#	1829844	DATE:	6/12/2018	TIME:	1723	1606	OAK CROFT DR
1117	HOMICID		0/12/2010	2	1725	1000	on the choir i bh
TD //			5/05/0010		2024	40.20	DEC 11 WOOD DD
IR#	1826490	DATE:	5/25/2018	TIME:	2034	4820	REGALWOOD DR
IR#	1827192	DATE:	5/30/2018	TIME:	0054	1339	PLEASANT ST
	ROBBERY			6			
IR#	1817358	DATE:	4/9/2018	TIME:	1531	3003	S MAIN ST
IR#	1820190	DATE:	4/24/2018	TIME:	1906	2398	URBAN ST/E DEVONSHIRE ST
IR#	1825824	DATE:	5/23/2018	TIME:	0311	800	WOODCOTE DR
IR#	1825849	DATE:	5/23/2018	TIME:	0840	3635	CASH DR
IR#	1828798	DATE:	6/7/2018	TIME:	0252	3715	PETERS CREEK PW
IR#	1832078	DATE:	6/25/2018	TIME:	0102	3600	S MAIN ST

REPORT ONLY INDICATES A FIREARM WAS PRESENT DURING THE INCIDENT. PRESENCE OF A FIREARM DOES NOT INDICATE THE VICTIM WAS SHOT._{Page 54}

SOUTHWI	EST WARD						
	AGGRAV	ATED ASSAUL	Т	12			
IR#	1817478	DATE:	4/9/2018	TIME:	2200		NB 421/CLOVERDALE AV_NB 421 RA
IR#	1819143	DATE:	4/18/2018	TIME:	2211	2624	PHILIP ST
IR#	1823395	DATE:	5/11/2018	TIME:	0345	600	PETERS CREEK PW
IR#	1823790	DATE:	5/12/2018	TIME:	2147	508	DUKE ST
IR#	1823267	DATE:	5/10/2018	TIME:	1329	2185	BURKE MEADOWS RD
IR#	1823575	DATE:	5/11/2018	TIME:	2053	273	OLDE VINEYARD CT
IR#	1828802	DATE:	6/7/2018	TIME:	0442	3411	OLD VINEYARD RD
IR#	1828822	DATE:	6/7/2018	TIME:	0813	1743	S HAWTHORNE RD
IR#	1830000	DATE:	6/13/2018	TIME:	1637	498	S STRATFORD RD/KNOLLWOOD ST
IR#	1828942	DATE:	6/7/2018	TIME:	1900	100	HANES MALL BV
IR#	1831581	DATE:	6/22/2018	TIME:	0750	106	WEATHERWOOD CT
IR#	1831847	DATE:	6/23/2018	TIME:	1437	2698	QUEEN ST/KNOLLWOOD ST
	BURGLAI	RY - B&E		1			
IR#	1832252	DATE:	6/25/2018	TIME:	2336	114	WEATHERWOOD CT
	ROBBERY	Ϋ́		4			
IR#	1818918	DATE:	4/17/2018	TIME:	2029	799	S STRATFORD RD
IR#	1830373	DATE:	6/15/2018	TIME:	1451	2713	INCA LN
IR#	1831339	DATE:	6/20/2018	TIME:	2342	705	ANSON ST
IR#	1832252	DATE:	6/25/2018	TIME:	2336	114	WEATHERWOOD CT
UNK							
	ACCRAV	ATED ASSAUL	т	2			
ID#	·			-	0220	652	AKDON DD
						055	
IN#	1051504	DATE.	0/22/2010	TIML.	0500		55 +21/05 +21
WEST WA	RD						
	AGGRAV	ATED ASSAUL	Т	1			
IR#	1816512	DATE:	4/4/2018	TIME:	1610	5318	SILAS CREEK PW/ROBINHOOD RD_SB SILAS CRE
	ROBBERY	Y		2			
IR#	1818937	DATE:	4/17/2018	TIME:	2258	3460	ROBINHOOD RD
IR#	1831752	DATE:	6/22/2018	TIME:	2335	50	MILLER ST
IR# IR# <u>WEST WA</u> IR# IR#	1820851 1831564 RD AGGRAV 1816512 ROBBERY 1818937	DATE: Y DATE:	4/28/2018 6/22/2018 T 4/4/2018 4/17/2018	TIME: 2 TIME:	2258	3460	- ROBINHOOD RD

1

Total

REPORT ONLY INDICATES A FIREARM WAS PRESENT DURING THE INCIDENT. PRESENCE OF A FIREARM DOES NOT INDICATE THE VICTIM WAS SHOT. Page 55

INSPECTION ACTIVITY - EAST WARD											
JUNE , 201	18 SUMMARY										
VIOLATION CATEGORY	# OF INSPECTIONS										
ABV-INTER											
ABV-OTHER	4										
ABV-PRIV	15										
ANIMALS	2										
BRUSH											
CITY PROP	19										
COMMERCIAL											
CURBSIDE	10										
GRAFFITI	3										
HOUSE NUMB											
HOUSING	95										
LEAVES	5										
MIXED											
NO DUMPING SIGN											
RODENTS	4										
SHRUBBERY	38										
SINKHOLE											
TRASH	59										
WEEDS	119										
Z-HOUSING											
Z-OCCU											
Z-SIGNS											
Z-VEHICLES	3										
TOTAL INSPECTIONS:	376										

						FY 17-1	8 INSPEC	TION A	CTIVIT	Y - EAS	T WAR	D							
				First				Second					Third				Fourth	Second	Total
VIOLATION CATEGORY	July	August	September	Quarter	October	November	December	Quarter	First Half	January	February	March	Quarter	April	May	June	Quarter	Half	Annual
ABV-INTER				0				0	0				0	1			1	1	1
ABV-OTHER	6	16	12	34	3	3	1	7	41	1	15	8	24	4	2	4	10	34	75
ABV-PRIV	4	4	5	13	3	2	11	16	29	1	8	17	26	7	6	15	28	54	83
ANIMALS				0		1		1	1	4	1	2	7	1	2	2	5	12	13
BRUSH				0				0	0				0				0	0	0
CITY PROP	20	24	12	56	16	10	13	39	95	7	9	11	27	19	24	19	62	89	184
COMMERCIAL				0			2	2	2				0				0	0	2
CURBSIDE	21	24	16	61	16	18	13	47	108	8	11	10	29	27	9	10	46	75	183
GRAFFITI	1	3	8	12	1	4	3	8	20	2	3	4	9	4		3	7	16	36
HOUSE NUMB	4	8	2	14	3		1	4	18	6	22	37	65	2	1		3	68	86
HOUSING	42	73	36	151	40	44	28	112	263	25	30	25	80	21	30	95	146	226	489
LEAVES	2	2	1	5		6	6	12	17		2	1	3	3	2	5	10	13	30
MIXED				0				0	0				0				0	0	0
NO DUMPING SIGN	1			1	1			1	2	1			1				0	1	3
RODENTS	4	1		5		1	1	2	7		1	1	2			4	4	6	13
SHRUBBERY	28	25	23	76	11	2		13	89		3	3	6	16	29	38	83	89	178
SINKHOLE				0				0	0				0	1			1	1	1
TRASH	82	83	60	225	50	44	73	167	392	57	95	69	221	65	44	59	168	389	781
WEEDS	177	171	138	486	83	15	6	104	590		15		15	91	157	119	367	382	972
Z-HOUSING	3		1	4			1	1	5	1			1	1			1	2	7
Z-OCCU	1			1				0	1				0				0	0	1
Z-SIGNS	2	1		3		1		1	4		15		15	27			27	42	46
Z-VEHICLES	2	3	3	8	3	3	3	9	17	1	3	2	6	4	3	3	10	16	33
TOTAL INSPECTIONS:	400	438	317	1155	230	154	162	546	1701	114	233	190	537	294	309	376	979	1516	3217

					F	Y 17-18	CREV	V ABA'	TEME	NT/MA	INTEN	JANCE	ACTI	VITY -	EAST	WAR	D							
	JULY August Septemb				Sentembe	r	First O	arter Aba	atements		October			November			December		Second (Duarter A	batements			
VIOLATION CATEGORY	Crew	Owner	Total	Crew	Owner	Total	Crew	Owner	Total	Crew	Owner	Total	Crew	Owner	Total	Crew	Owner	Total	Crew	Owner	Total		Owner	
ANIMALS		1	1			0			0	0	1	1			0			0			0	0	0	0
BRUSH			0			0			0	0	0	0			0			0			0	0	0	0
CITY PROP	21		21	13		13	21		21	55	0	55	15		15	12		12	10		10	37	0	37
COMMERCIAL			0			0			0	0	0	0			0			0			0	0	0	0
CURBSIDE	9		9	5		5	4		4	18	0	18	8	2	10	6	2	8	4	2	6	18	6	24
GRAFFITI	4		4		1	1	1	1	2	5	2	7		3	3		4	4		3	3	0	10	10
LEAVES			0		1	1			0	0	1	1			0		1	1		2	2	0	3	3
MIXED			0			0			0	0	0	0			0			0			0	0	0	0
SHRUBBERY	10	5	15	4	9	13	5	6	11	19	20	39	4	10	14		11	11			0	4	21	25
SINKHOLE			0			0				0	0	0			0			0			0	0	0	0
TRASH	11	38	49	13	54	67	6	46	52	30	138	168	13	54	67	9	34	43	10	39	49	32	127	159
WEEDS	46	59	105	61	78	139	50	80	130	157	217	374	24	58	82	28	17	45	5	7	12	57	82	139
ZONING SIGNS	1		1			0		1	1	1	1	2			0			0			0	0	0	0
TOTAL ABATEMENTS:	102	103	205	96	143	239	87	134	221	285	380	665	64	127	191	55	69	124	29	53	82	148	249	397

Abatemen	its	
Crew	Owner	Total
0	1	1
0	0	0
92	0	92
0	0	0
36	6	42
5	12	17
0	4	4
0	0	0
23	41	64
0	0	0
62	265	327
214	299	513
1	1	2
433	629	1062
	Crew 0 0 0 92 0 36 5 0 0 23 0 62 214 1 1	$\begin{array}{c ccccccccccccccccccccccccccccccccccc$

	FY 17-18 ABATEMENT ACTIVITY - EAST WARD																							
		January			February			March		Third Q	uarter Ab	atements		April			May			June		Fourth (Quarter A	batements
VIOLATION CATEGORY	Crew	Owner	Total	Crew	Owner	Total	Crew	Owner	Total	Crew	Owner	Total	Crew	Owner	Total	Crew	Owner	Total	Crew	Owner	Total	Crew	Owner	Total
ANIMALS		2	2			0		1	1	0	3	3			0			0		1	1	0	1	1
BRUSH			0			0			0	0	0	0			0			0			0	0	0	0
CITY PROP	10		10	8		8	11		11	29	0	29	9		9	27		27	23		23	59	0	59
COMMERCIAL			0			0			0	0	0	0			0			0			0	0	0	0
CURBSIDE	4		4	2		2	4		4	10	0	10	5		5			0			0	5	0	5
GRAFFITI	2	1	3		3	3		4	4	2	8	10		3	3			0	1		1	1	3	4
LEAVES			0			0		2	2	0	2	2		2	2		2	2		3	3	0	7	7
MIXED			0			0			0	0	0	0			0			0			0	0	0	0
SHRUBBERY			0	2	1	3			0	2	1	3		1	1	4	5	3	17	6	23	21	12	33
SINKHOLE			0			0			0	0	0	0			0			0			0	0	0	0
TRASH	7	41	48	13	30	43	30	88	118	50	159	209	17	46	63	10	35	45	15	39	54	42	120	162
WEEDS	6	4	10	2	3	5			0	8	7	15	2	18	20	15	64	79	57	68	125	74	150	224
ZONING SIGNS			0	14		14			0	14	0	14	25		25	1		1			0	26	0	26
TOTAL ABATEMENTS:	29	48	77	41	37	78	45	95	140	115	180	295	58	70	128	57	106	157	113	117	230	228	293	521

Second Half	Abateme	nts		Annu	al Abater	nents
Violation Category	Crew	Owner	Total	Crew	Owner	Total
ANIMALS	0	1	1	0	2	2
BRUSH	0	0	0	0	0	0
CITY PROP	88	0	88	180	0	180
COMMERCIAL	0	0	0	0	0	0
CURBSIDE	15	0	15	51	6	57
GRAFFITI	3	3	6	8	15	23
LEAVES	0	7	7	0	11	11
MIXED	0	0	0	0	0	0
SHRUBBERY	23	12	35	46	53	99
SINKHOLE	0	0	0	0	0	0
TRASH	92	120	212	154	385	539
WEEDS	82	150	232	296	449	745
ZONING SIGNS	40	0	40	41	1	42
TOTAL ABATEMENTS:	343	473	816	776	1102	1878

INSPECTION ACTIVITY - NORTH WARD										
JUNE, 20	18 SUMMARY									
VIOLATION CATEGORY	# OF INSPECTIONS									
ABV-INTER										
ABV-OTHER	3									
ABV-PRIV	14									
ANIMALS	2									
BRUSH	1									
CITY PROP										
COMMERCIAL										
CURBSIDE	25									
GRAFFITI	3									
HOUSE NUMB	1									
HOUSING	125									
LEAVES	6									
MIXED										
NO DUMPING SIGN										
RODENTS										
SHRUBBERY	22									
SINKHOLE										
TRASH	107									
WEEDS	170									
Z-HOUSING										
Z-OCCU										
Z-SIGNS	5									
Z-VEHICLES	5									
TOTAL INSPECTIONS:	489									

]	FY 17-18	INSPECT	TION AC	TIVITY	- NORT	TH WAR	D							
				First				Second					Third				Fourth	Second	Total
VIOLATION CATEGORY	July	August	September	Quarter	October	November	December	Quarter	First Half	January	February	March	Quarter	April	May	June	Quarter	Half	Annual
ABV-INTER				0				0	0				0				0	0	0
ABV-OTHER	3	2	5	10	4			4	14	1	6	3	10	3	2	3	8	18	32
ABV-PRIV	5	7	11	23	3	3	2	8	31	5	7	6	18	6	3	14	23	41	72
ANIMALS	2	1	3	6	1	2		3	9	3	2		5	3	2	2	7	12	21
BRUSH		1	2	3	1			1	4				0			1	1	1	5
CITY PROP		1		1	1			1	2				0				0	0	2
COMMERCIAL	1			1	1			1	2		1		1				0	1	3
CURBSIDE	8	12	21	41	12	6	5	23	64	9	16	18	43	8	13	25	46	89	153
GRAFFITI		3	1	4	2	4		6	10		2	1	3	1	3	3	7	10	20
HOUSE NUMB	5	3	2	10	4	1	1	6	16	3	1		4	2		1	3	7	23
HOUSING	32	53	37	122	27	26	18	71	193	25	17	27	69	15	29	125	169	238	431
LEAVES	5	9	4	18	2	7	4	13	31		3	3	6	7	4	6	17	23	54
MIXED				0				0	0				0				0	0	0
NO DUMPING SIGN		1		1				0	1	1			1	1			1	2	3
RODENTS	1	7	4	12				0	12				0				0	0	12
SHRUBBERY	23	43	24	90	9	5	1	15	105	1	1	6	8	11	18	22	51	59	164
SINKHOLE				0				0	0				0				0	0	0
TRASH	99	119	94	312	110	118	106	334	646	109	132	83	324	89	59	107	255	579	1225
WEEDS	169	210	237	616	84	4	1	89	705	2			2	85	299	170	554	556	1261
Z-HOUSING				0				0	0				0				0	0	0
Z-OCCU				0				0	0				0				0	0	0
Z-SIGNS	1	4	11	16	3	18	2	23	39	8	54	21	83		3	5	8	91	130
Z-VEHICLES	3	2	2	7		1	5	6	13	1	3	4	8	2	1	5	8	16	29
TOTAL INSPECTIONS:	357	478	458	1293	264	195	145	604	1897	168	245	172	585	233	436	489	1158	1743	3640

					FY	17-18	CREW	ABAT	EMEN	T/MA	INTEN	ANCE	ACTIV	TTY - I	NORTI	H WAR	RD							
					August		:	Septembe	r	First Qu	arter Ab	atements		October			November	•		December		Second (Quarter A	Abatements
VIOLATION CATEGORY	Crew	Owner	Total	Crew	Owner	Total	Crew	Owner	Total	Crew	Owner	Total	Crew	Owner	Total	Crew	Owner	Total	Crew	Owner	Total	Crew	Owner	Total
ANIMALS		1	1			0			0	0	1	1			0			0			0	0	0	0
BRUSH		1	1			0		1	1	0	2	2		1	1	1		1			0	1	1	2
CITY PROP	1		1			0	3		3	4	0	4	1		1	1		1			0	2	0	2
COMMERCIAL			0			0			0	0	0	0			0			0			0	0	0	0
CURBSIDE			0		1	1	1	1	2	1	2	3		1	1			0			0	0	1	1
GRAFFITI	1	2	3	1		1			0	2	2	4			0		2	2	1		1	1	2	3
LEAVES		2	2		2	2		4	4	0	8	8		3	3			0		2	2	0	5	5
MIXED			0			0			0	0	0	0			0			0			0	0	0	0
SHRUBBERY	15	9	24	3	12	15	17	16	33	35	37	72	2	8	10	4	4	8			0	6	12	18
SINKHOLE			0			0				0	0	0			0			0			0	0	0	0
TRASH	24	72	96	16	82	98	10	89	99	50	243	293	33	75	108	31	88	119	23	55	78	87	218	305
WEEDS	46	121	167	45	86	131	54	149	203	145	356	501	49	107	156	14	31	45		3	3	63	141	204
ZONING SIGNS			0	4		4	9	2	11	13	2	15	3		3	16		16			0	19	0	19
TOTAL ABATEMENTS:	87	208	295	69	183	252	94	262	356	250	653	903	88	195	283	67	125	192	24	60	84	179	380	559

First Half A	Abatemen	ts	
Violation Category	Crew	Owner	Total
ANIMALS	0	1	1
BRUSH	1	3	4
CITY PROP	6	0	6
COMMERCIAL	0	0	0
CURBSIDE	1	3	4
GRAFFITI	3	4	7
LEAVES	0	13	13
MIXED	0	0	0
SHRUBBERY	41	49	90
SINKHOLE	0	0	0
TRASH	137	461	598
WEEDS	208	497	705
ZONING SIGNS	32	2	34
TOTAL ABATEMENTS:	429	1033	1462

							FY	17-18 A	ABATE	EMENT	ACTI	VITY -	NORT	H WA	RD									
		January			February			March		Third Q	uarter Ab	atements		April			May			June		Fourth	Quarter A	batements
VIOLATION CATEGORY	Crew	Owner	Total	Crew	Owner	Total	Crew	Owner	Total	Crew	Owner	Total	Crew	Owner	Total	Crew	Owner	Total	Crew	Owner	Total	Crew	Owner	Total
ANIMALS			0		2	2			0	0	2	2			0			0			0	0	0	0
BRUSH			0			0			0	0	0	0			0			0			0	0	0	0
CITY PROP			0			0			0	0	0	0			0			0			0	0	0	0
COMMERCIAL			0			0			0	0	0	0			0			0			0	0	0	0
CURBSIDE			0	1		1			0	1	0	1			0			0		1	1	0	1	1
GRAFFITI			0			0		1	1	0	1	1			0		1	1		2	2	0	3	3
LEAVES		4	4		2	2			0	0	6	6		4	4		1	1		2	2	0	7	7
MIXED			0			0			0	0	0	0			0			0			0	0	0	0
SHRUBBERY			0			0			0	0	0	0		4	4	4	2	6	5	6	11	9	12	21
SINKHOLE			0			0			0	0	0	0			0			0			0	0	0	0
TRASH	13	90	103	25	83	108	16	91	107	54	264	318	18	88	106	9	42	51	25	73	98	52	203	255
WEEDS	1	6	7		2	2			0	1	8	9	1	12	13	32	71	103	69	149	218	102	232	334
ZONING SIGNS	5		5	54		54	22		22	81	0	81			0	2		2	5		5	7	0	7
TOTAL ABATEMENTS:	19	100	119	80	89	169	38	92	130	137	281	418	19	108	127	47	117	164	104	233	337	170	458	628

Second Half	Abateme	nts		Annu	al Abater	nents
Violation Category	Crew	Owner	Total	Crew	Owner	Total
ANIMALS	0	0	0	0	1	1
BRUSH	0	0	0	1	3	4
CITY PROP	0	0	0	6	0	6
COMMERCIAL	0	0	0	0	0	0
CURBSIDE	1	1	2	2	4	6
GRAFFITI	0	3	3	3	7	10
LEAVES	0	7	7	0	20	20
MIXED	0	0	0	0	0	0
SHRUBBERY	9	12	21	50	61	111
SINKHOLE	0	0	0	0	0	0
TRASH	106	203	309	243	664	907
WEEDS	103	232	335	311	729	1040
ZONING SIGNS	88	0	88	120	2	122
TOTAL ABATEMENTS:	307	739	1046	736	1772	2508

INSPECTION ACTI	VITY - NORTHEAST WARD
JUNE, 2	2018 SUMMARY
VIOLATION CATEGORY	# OF INSPECTIONS
ABV-INTER	
ABV-OTHER	3
ABV-PRIV	12
ANIMALS	4
BRUSH	
CITY PROP	
COMMERCIAL	
CURBSIDE	32
GRAFFITI	2
HOUSE NUMB	
HOUSING	54
LEAVES	4
MIXED	
NO DUMPING SIGN	
RODENTS	1
SHRUBBERY	28
SINKHOLE	
TRASH	143
WEEDS	292
Z-HOUSING	
Z-OCCU	
Z-SIGNS	3
Z-VEHICLES	1
TOTAL INSPECTIONS:	579

				First				Second					Third				Fourth	Second	Total
VIOLATION CATEGORY	July	August	September	Ouarter	October	November	December		First Half	Ionuory	February	March	Ouarter	April	May	June	Ouarter	Half	Annua
ABV-INTER	July	August	September	Quarter	October	November	December	Quarter		January	reditialy	March	Quarter	Артп	Way	Julle	Quarter	0 0	Ainiua
ABV-INTER ABV-OTHER		2	3	5	7	1		8	v	1	1	1	3		5	3	8	v	24
ABV-OTHER ABV-PRIV	7	9	30		18	1	9	38	13	15	8	27	50	10	41	12	-	11 113	<u> </u>
ABV-PRIV	2	9	30	40	18	11	9	<u> </u>	84	15	0	27	50	10		12	63		46
	<u></u>		4	0	/	4	0	1/	23	Z	4	1	/	4	8	4	16	23 0	40
BRUSH	l			0	(U	1				0				0	v	1
CITY PROP	1			0	6			0	6	1			0		1		0	0	6
COMMERCIAL	1	24	27	1	22	20	22	0	1	1	20	20	1	20	1	22	11(2	3
CURBSIDE	34	34	27	95 7	22	29	23	74	169	25	30	30	85	38	46	32	116	201	370
GRAFFITI	4	1	2	/		3	1	4	11		8	9	17	l	1	2	4	21	32
HOUSE NUMB		2		2	1			1	3				0	2	3		5	5	8
HOUSING	27	25	32	84	55	36	21	112	196	27	33	24	84	40	42	54	136	220	416
LEAVES	2			2	4	1	1	6	8	1	2	7	10	10	4	4	18	28	36
MIXED				0				0	0				0				0	0	0
NO DUMPING SIGN				0	2	1		3	3	1	1		2	1	1		2	4	7
RODENTS	2	5	2	9	5	1		6	15	1		1	2	2	1	1	4	6	21
SHRUBBERY	24	35	10	69	7	4		11	80	2	2	1	5	13	14	28	55	60	140
SINKHOLE				0				0	0				0				0	0	0
TRASH	167	235	147	549	219	197	271	687	1236	232	244	210	686	244	166	143	553	1239	2475
WEEDS	330	413	345	1088	221	23	2	246	1334			2	2	154	483	292	929	931	2265
Z-HOUSING				0	1	1		2	2				0				0	0	2
Z-OCCU				0				0	0				0				0	0	0
Z-SIGNS	1			1	2	1	1	4	5		3	2	5			3	3	8	13
Z-VEHICLES	5	4	3	12	7	5	2	14	26	5	6	12	23	3	3	1	7	30	56
TOTAL INSPECTIONS:	607	765	605	1977	584	318	337	1239	3216	313	342	327	982	522	819	579	1920	2902	6118

					FY 17	-18 CR	EW AI	BATEM	IENT/I	MAINT	ENAN	CE AC	TIVIT	Y-NO	RTHE	AST W	ARD							
		July			August			Septembe	r	First Qu	arter Ab	atements		October			November	r		December	r	Second (Quarter A	Abatements
VIOLATION CATEGORY	Crew	Owner	Total	Crew	Owner	Total	Crew	Owner	Total	Crew	Owner	Total	Crew	Owner	Total	Crew	Owner	Total	Crew	Owner	Total	Crew	Owner	Total
ANIMALS		1	1			0			0	0	1	1		2	2		1	1		1	1	0	4	4
BRUSH			0			0			0	0	0	0			0			0			0	0	0	0
CITY PROP			0			0			0	0	0	0	4		4			0			0	4	0	4
COMMERCIAL			0			0			0	0	0	0			0			0			0	0	0	0
CURBSIDE		2	2	3	2	5		1	1	3	5	8		2	2	1	1	2	1		1	2	3	5
GRAFFITI	1		1		1	1			0	1	1	2		1	1			0	1		1	1	1	2
LEAVES		1	1		1	1			0	0	2	2			0	1		1			0	1	0	1
MIXED			0			0			0	0	0	0			0			0			0	0	0	0
SHRUBBERY	12	7	19	5	7	12	8	2	10	25	16	41	3		3	1	2	3	2		2	6	2	8
SINKHOLE			0			0				0	0	0			0			0			0	0	0	0
TRASH	77	101	178	64	123	187	64	78	142	205	302	507	84	98	182	71	132	203	79	103	182	234	333	567
WEEDS	112	226	338	109	199	308	118	193	311	339	618	957	108	157	265	44	55	99	3	16	19	155	228	383
ZONING SIGNS			0			0			0	0	0	0	1		1			0			0	1	0	1
TOTAL ABATEMENTS:	202	338	540	181	333	514	190	274	464	573	945	1518	200	260	460	118	191	309	86	120	206	404	571	975

First Half A	Abatemen	its	
Violation Category	Crew	Owner	Total
ANIMALS	0	5	5
BRUSH	0	0	0
CITY PROP	4	0	4
COMMERCIAL	0	0	0
CURBSIDE	5	8	13
GRAFFITI	2	2	4
LEAVES	1	2	3
MIXED	0	0	0
SHRUBBERY	31	18	49
SINKHOLE	0	0	0
TRASH	439	635	1074
WEEDS	494	846	1340
ZONING SIGNS	1	0	1
TOTAL ABATEMENTS:	977	1516	2493

							FY 17-	18 ABA	TEMI	ENT A	CTIVIT	Y - NO)RTHI	EAST V	VARD									
		January			February			March		Third Q	uarter Ab	atements		April			May			June		Fourth (Quarter A	batements
VIOLATION CATEGORY	Crew	Owner	Total	Crew	Owner	Total	Crew	Owner	Total	Crew	Owner	Total	Crew	Owner	Total	Crew	Owner	Total	Crew	Owner	Total	Crew	Owner	Total
ANIMALS		1	1			0		1	1	0	2	2			0		1	1		2	2	0	3	3
BRUSH			0			0			0	0	0	0			0			0			0	0	0	0
CITY PROP			0			0			0	0	0	0			0			0			0	0	0	0
COMMERCIAL			0			0			0	0	0	0			0			0			0	0	0	0
CURBSIDE			0	1		1	1	2	3	2	2	4			0			0			0	0	0	0
GRAFFITI	1		1			0		2	2	1	2	3			0			0	7	1	8	7	1	8
LEAVES			0		1	1		1	1	0	2	2		3	3	2	4	6			0	2	7	9
MIXED			0			0			0	0	0	0			0			0			0	0	0	0
SHRUBBERY			0	1		1			0	1	0	1		1	1	2	2	4	7	9	16	9	12	21
SINKHOLE			0			0			0	0	0	0			0			0			0	0	0	0
TRASH	74	174	248	63	109	172	66	186	252	203	469	672	77	175	252	67	94	161	67	91	158	211	360	571
WEEDS	2	17	19	1	4	5			0	3	21	24	10	25	35	83	173	256	102	213	315	195	411	606
ZONING SIGNS			0	3		3	1		1	4	0	4			0			0	3		3	3	0	3
TOTAL ABATEMENTS:	77	192	269	69	114	183	68	192	260	214	498	712	87	204	291	154	274	428	186	316	502	427	794	1221

Second Half	Abateme	ents		Annu	al Abater	nents
Violation Category	Crew	Owner	Total	Crew	Owner	Total
ANIMALS	0	3	3	0	8	8
BRUSH	0	0	0	0	0	0
CITY PROP	0	0	0	4	0	4
COMMERCIAL	0	0	0	0	0	0
CURBSIDE	2	0	2	7	8	15
GRAFFITI	8	1	9	10	3	13
LEAVES	2	7	9	3	9	12
MIXED	0	0	0	0	0	0
SHRUBBERY	10	12	22	41	30	71
SINKHOLE	0	0	0	0	0	0
TRASH	414	360	774	853	995	1848
WEEDS	198	411	609	692	1257	1949
ZONING SIGNS	7	0	7	8	0	8
TOTAL ABATEMENTS:	641	1292	1933	1618	2808	4426

INSPECTION ACTIVI	TY - NORTHWEST WARD
JUNE, 20 2	18 SUMMARY
VIOLATION CATEGORY	# OF INSPECTIONS
ABV-INTER	
ABV-OTHER	
ABV-PRIV	11
ANIMALS	
BRUSH	
CITY PROP	
COMMERCIAL	
CURBSIDE	22
GRAFFITI	
HOUSE NUMB	
HOUSING	16
LEAVES	1
MIXED	
NO DUMPING SIGN	
RODENTS	1
SHRUBBERY	12
SINKHOLE	
TRASH	4
WEEDS	84
Z-HOUSING	
Z-OCCU	
Z-SIGNS	1
Z-VEHICLES	
TOTAL INSPECTIONS:	152

					FY	17-18 INSI	PECTION	ACTIV	VITY - N	ORTHV	VEST W	ARD							
				First				Second					Third				Fourth	Second	Total
VIOLATION CATEGORY	July	August	September	Quarter	October	November	December	Quarter	First Half	January	February	March	Quarter	April	May	June	Quarter	Half	Annual
ABV-INTER	1			1				0	1				0				0	0	1
ABV-OTHER	1	1	1	3	2	1		3	6	1			1				0	1	7
ABV-PRIV	7	12	2	21	8	7	1	16	37	6	7	6	19	5	5	11	21	40	77
ANIMALS	1		2	3				0	3				0	1			1	1	4
BRUSH			1	1		1		1	2				0				0	0	2
CITY PROP				0				0	0				0	1	1		2	2	2
COMMERCIAL				0	1			1	1				0				0	0	1
CURBSIDE	32	21	16	69	19	22	10	51	120	10	18	16	44	12	12	22	46	90	210
GRAFFITI			1	1	1			1	2	1			1		1		1	2	4
HOUSE NUMB				0		1		1	1				0	1			1	1	2
HOUSING	12	13	8	33	7	3	5	15	48	6	9	5	20	10	3	16	29	49	97
LEAVES	3	1	1	5	3	5	4	12	17	1	1	5	7	12	1	1	14	21	38
MIXED				0				0	0				0				0	0	0
NO DUMPING SIGN				0				0	0				0				0	0	0
RODENTS	2	1		3	2			2	5				0		1	1	2	2	7
SHRUBBERY	8	15	12	35	4	5		9	44		2	1	3	1	4	12	17	20	64
SINKHOLE				0				0	0				0				0	0	0
TRASH	7	10	6	23	9	17	28	54	77	15	23	26	64	12	4	4	20	84	161
WEEDS	65	68	56	189	11	8		19	208			1	1	34	84	84	202	203	411
Z-HOUSING		2		2				0	2				0				0	0	2
Z-OCCU		1		1				0	1				0				0	0	1
Z-SIGNS	1	1	6	8	6	1	1	8	16	4	17	1	22	1		1	2	24	40
Z-VEHICLES		3	1	4	1	1		2	6		1	2	3				0	3	9
TOTAL INSPECTIONS:	140	149	113	402	74	72	49	195	597	44	78	63	185	90	116	152	358	543	1140

					FY 17-	18 CR	EW AB	BATEM	ENT/N	AINT	ENAN	CE AC'	TIVIT	Y - NO	RTHW	EST V	VARD							
		July			August		5	Septembe	r	First Qu	arter Aba	atements		October			November	•		December	•	Second (Quarter A	batements
VIOLATION CATEGORY	Crew	Owner	Total	Crew	Owner	Total	Crew	Owner	Total	Crew	Owner	Total	Crew	Owner	Total	Crew	Owner	Total	Crew	Owner	Total	Crew	Owner	Total
ANIMALS			0			0			0	0	0	0			0			0			0	0	0	0
BRUSH			0			0		1	1	0	1	1			0		1	1			0	0	1	1
CITY PROP			0			0			0	0	0	0			0	1		1			0	1	0	1
COMMERCIAL			0			0			0	0	0	0			0			0			0	0	0	0
CURBSIDE	1	4	5	2	7	9		10	10	3	21	24	1	2	3	6	4	10		4	4	7	10	17
GRAFFITI			0			0			0	0	0	0			0			0			0	0	0	0
LEAVES		1	1		3	3			0	0	4	4			0		1	1		1	1	0	2	2
MIXED			0			0			0	0	0	0			0			0			0	0	0	0
SHRUBBERY	2	4	6		6	6	1	6	7	3	16	19	1	6	7		1	1		1	1	1	8	9
SINKHOLE			0			0				0	0	0			0			0			0	0	0	0
TRASH	1	7	8	3	5	8		5	5	4	17	21	1	6	7		8	8	3	11	14	4	25	29
WEEDS	9	34	43	4	23	27	5	39	44	18	96	114	1	26	27	2	9	11	1	3	4	4	38	42
ZONING SIGNS			0			0	5		5	5	0	5	4		4	1		1			0	5	0	5
TOTAL ABATEMENTS:	13	50	63	9	44	53	11	61	72	33	155	188	8	40	48	10	24	34	4	20	24	22	84	106

First Half A	Abatemen	its	
Violation Category	Crew	Owner	Total
ANIMALS	0	0	0
BRUSH	0	2	2
CITY PROP	1	0	1
COMMERCIAL	0	0	0
CURBSIDE	10	31	41
GRAFFITI	0	0	0
LEAVES	0	6	6
MIXED	0	0	0
SHRUBBERY	4	24	28
SINKHOLE	0	0	0
TRASH	8	42	50
WEEDS	22	134	156
ZONING SIGNS	10	0	10
TOTAL ABATEMENTS:	55	239	294

FY 17-18 ABATEMENT ACTIVITY - NORTHWEST WARD																								
		January			February			March		Third Q	uarter Ab	atements		April			May			June	-	Fourth	Quarter A	batements
VIOLATION CATEGORY	Crew	Owner	Total	Crew	Owner	Total	Crew	Owner	Total	Crew	Owner	Total	Crew	Owner	Total	Crew	Owner	Total	Crew	Owner	Total	Crew	Owner	Total
ANIMALS			0			0			0	0	0	0			0		1	1			0	0	1	1
BRUSH			0			0			0	0	0	0			0			0			0	0	0	0
CITY PROP			0			0			0	0	0	0			0	2		2			0	2	0	2
COMMERCIAL			0			0			0	0	0	0			0			0			0	0	0	0
CURBSIDE	2	1	3		1	1		3	3	2	5	7		7	7			0		5	5	0	12	12
GRAFFITI			0			0			0	0	0	0			0			0			0	0	0	0
LEAVES		2	2		1	1			0	0	3	3	1	4	5		4	4			0	1	8	9
MIXED			0			0			0	0	0	0			0			0			0	0	0	0
SHRUBBERY			0		1	1			0	0	1	1		1	1		1	1		2	2	0	4	4
SINKHOLE			0			0			0	0	0	0			0			0			0	0	0	0
TRASH	7	22	29	2	8	10	2	24	26	11	54	65	2	14	16	2	7	9	1	2	3	5	23	28
WEEDS	1	3	4			0			0	1	3	4	1	8	9	1	30	31	5	36	41	7	74	81
ZONING SIGNS	3		3	18		18	1		1	22	0	22			0			0			0	0	0	0
TOTAL ABATEMENTS:	13	28	41	20	11	31	3	27	30	36	66	102	4	34	38	5	43	48	6	45	51	15	122	137

Second Half	Annual Abatements						
Violation Category	Crew	Owner	Total	Crew	Owner	Total	
ANIMALS	0	1	1	0	1	1	
BRUSH	0	0	0	0	2	2	
CITY PROP	2	0	2	3	0	3	
COMMERCIAL	0	0	0	0	0	0	
CURBSIDE	2	12	14	12	43	55	
GRAFFITI	0	0	0	0	0	0	
LEAVES	1	8	9	1	14	15	
MIXED	0	0	0	0	0	0	
SHRUBBERY	0	4	4	4	28	32	
SINKHOLE	0	0	0	0	0	0	
TRASH	16	23	39	24	65	89	
WEEDS	8	74	82	30	208	238	
ZONING SIGNS	22	0	22	32	0	32	
TOTAL ABATEMENTS:	51	188	239	106	427	533	

INSPECTION ACTIVITY - SOUTH WARD							
JUNE, 2018 SUMMARY							
VIOLATION CATEGORY	# OF INSPECTIONS						
ABV-INTER							
ABV-OTHER	1						
ABV-PRIV	12						
ANIMALS	5						
BRUSH							
CITY PROP							
COMMERCIAL							
CURBSIDE	19						
GRAFFITI	2						
HOUSE NUMB							
HOUSING	45						
LEAVES	1						
MIXED							
NO DUMPING SIGN	1						
RODENTS	3						
SHRUBBERY	18						
SINKHOLE							
TRASH	18						
WEEDS	63						
Z-HOUSING							
Z-OCCU							
Z-SIGNS	3						
Z-VEHICLES							
TOTAL INSPECTIONS:	191						

						FY 17-18	B INSPEC'	FION A	CTIVITY	- SOU	TH WAF	RD							
				First				Second					Third				Fourth	Second	Total
VIOLATION CATEGORY	July	August	September	Quarter	October	November	December	Quarter	First Half	January	February	March	Quarter	April	May	June	Quarter	Half	Annual
ABV-INTER				0				0	0				0				0	0	0
ABV-OTHER				0		2		2	2		2		2		1	1	2	4	6
ABV-PRIV	5	16	13	34	7	7	8	22	56	7	11	11	29	5	11	12	28	57	113
ANIMALS	1	2	2	5		5	1	6	11	2	3	1	6	3		5	8	14	25
BRUSH		1	1	2		1	1	2	4		1		1				0	1	5
CITY PROP	1	1		2			1	1	3		1		1				0	1	4
COMMERCIAL				0				0	0	1			1				0	1	1
CURBSIDE	16	23	13	52	12	10	15	37	89	13	12	15	40	11	18	19	48	88	177
GRAFFITI				0		1	1	2	2	2	1		3	1		2	3	6	8
HOUSE NUMB				0				0	0	2			2				0	2	2
HOUSING	24	11	15	50	22	10	13	45	95	23	10	9	42	12	14	45	71	113	208
LEAVES		1	3	4	2	2	3	7	11			3	3		3	1	4	7	18
MIXED				0				0	0				0				0	0	0
NO DUMPING SIGN	1			1		1		1	2	1			1	1		1	2	3	5
RODENTS	3	4	1	8	1	2		3	11		1	1	2	1	1	3	5	7	18
SHRUBBERY	13	9	6	28	3	1		4	32	6	1	3	10		7	18	25	35	67
SINKHOLE				0				0	0				0				0	0	0
TRASH	21	18	22	61	9	13	35	57	118	24	20	39	83	47	10	18	75	158	276
WEEDS	44	79	54	177	31	4	2	37	214	3			3	27	82	63	172	175	389
Z-HOUSING	1		1	2				0	2			1	1				0	1	3
Z-OCCU				0				0	0				0				0	0	0
Z-SIGNS	1	1		2	2	5	1	8	10		10		10	1	1	3	5	15	25
Z-VEHICLES	4	6	2	12	1	3	1	5	17	2	1	3	6	2	3		5	11	28
TOTAL INSPECTIONS:	135	172	133	440	90	67	82	239	679	86	74	86	246	111	151	191	453	699	1378

					FY	7 17-18	CREW	V ABAT	EME	NT/MA	INTEN	ANCE	ACTIV	/ITY - S	SOUTH	I WAR	D							
		July			August		:	Septembe	r	First Qu	uarter Aba	atements		October			November	•		December		Second	Quarter A	Abatements
VIOLATION CATEGORY	Crew	Owner	Total	Crew	Owner	Total	Crew	Owner	Total	Crew	Owner	Total	Crew	Owner	Total	Crew	Owner	Total	Crew	Owner	Total	Crew	Owner	Total
ANIMALS			0			0			0	0	0	0			0			0			0	0	0	0
BRUSH			0			0			0	0	0	0			0	1		1			0	1	0	1
CITY PROP	1		1	1		1			0	2	0	2			0			0	1		1	1	0	1
COMMERCIAL			0			0			0	0	0	0			0			0			0	0	0	0
CURBSIDE			0	12	1	13	12	1	13	24	2	26	3	1	4	7		7	6	1	7	16	2	18
GRAFFITI	1		1			0			0	1	0	1			0			0			0	0	0	0
LEAVES			0			0			0	0	0	0			0			0			0	0	0	0
MIXED			0			0			0	0	0	0			0			0			0	0	0	0
SHRUBBERY			0	3		3		1	1	3	1	4			0		1	1			0	0	1	1
SINKHOLE			0			0			0	0	0	0			0			0			0	0	0	0
TRASH	6	11	17	3	18	21	1	17	18	10	46	56	5	19	24	9	5	14	8	16	24	22	40	62
WEEDS	8	34	42	10	28	38	15	44	59	33	106	139	5	37	42	3	9	12	2	5	7	10	51	61
ZONING SIGNS			0			0			0	0	0	0	2		2	4		4			0	6	0	6
TOTAL ABATEMENTS:	16	45	61	29	47	76	28	63	91	73	155	228	15	57	72	24	15	39	17	22	39	56	94	150

First Half	Abatemen	ts	
Violation Category	Crew	Owner	Total
ANIMALS	0	0	0
BRUSH	1	0	1
CITY PROP	3	0	3
COMMERCIAL	0	0	0
CURBSIDE	40	4	44
GRAFFITI	1	0	1
LEAVES	0	0	0
MIXED	0	0	0
SHRUBBERY	3	2	5
SINKHOLE	0	0	0
TRASH	32	86	118
WEEDS	43	157	200
ZONING SIGNS	6	0	6
TOTAL ABATEMENTS:	129	249	378

							FY	17-18 A	BATE	EMENT	ACTI	VITY -	SOUT	H WA	RD									
		January			February			March		Third Q	uarter Ab	atements		April			May			June		Fourth	Quarter A	batements
VIOLATION CATEGORY	Crew	Owner	Total	Crew	Owner	Total	Crew	Owner	Total	Crew	Owner	Total	Crew	Owner	Total	Crew	Owner	Total	Crew	Owner	Total	Crew	Owner	Total
ANIMALS			0			0			0	0	0	0			0			0			0	0	0	0
BRUSH			0			0			0	0	0	0			0			0			0	0	0	0
CITY PROP			0	1		1			0	1	0	1			0			0			0	0	0	0
COMMERCIAL			0			0			0	0	0	0			0			0			0	0	0	0
CURBSIDE	2		2	2	2	4	3		3	7	2	9	4		4	5		5	7	1	8	16	1	17
GRAFFITI			0			0			0	0	0	0			0			0			0	0	0	0
LEAVES			0			0			0	0	0	0			0		1	1			0	0	1	1
MIXED			0			0			0	0	0	0			0			0			0	0	0	0
SHRUBBERY			0			0			0	0	0	0			0		1	1	1		1	1	1	2
SINKHOLE			0			0			0	0	0	0			0			0			0	0	0	0
TRASH	2	16	18	3	27	30	2	13	15	7	56	63	11	45	56	6	13	19		17	17	17	75	92
WEEDS			0		2	2			0	0	2	2		3	3	3	29	32	8	35	43	11	67	78
ZONING SIGNS			0	10		10			0	10	0	10	1		1	1		1			0	2	0	2
TOTAL ABATEMENTS:	4	16	20	16	31	47	5	13	18	25	60	85	16	48	64	15	44	59	16	53	69	47	145	192
								1																
								1																
								1																

Second Half	Abateme	nts		Annu	al Abater	nents
Violation Category	Crew	Owner	Total	Crew	Owner	Total
ANIMALS	0	0	0	0	0	0
BRUSH	0	0	0	1	0	1
CITY PROP	1	0	1	4	0	4
COMMERCIAL	0	0	0	0	0	0
CURBSIDE	23	1	24	63	5	68
GRAFFITI	0	0	0	1	0	1
LEAVES	0	1	1	0	1	1
MIXED	0	0	0	0	0	0
SHRUBBERY	1	1	2	4	3	7
SINKHOLE	0	0	0	0	0	0
TRASH	24	75	99	56	161	217
WEEDS	11	67	78	54	224	278
ZONING SIGNS	12	0	12	18	0	18
TOTAL ABATEMENTS:	72	205	277	201	454	655

INSPECTION ACTIVI	TY - SOUTHEAST WARD
JUNE , 20	18 SUMMARY
VIOLATION CATEGORY	# OF INSPECTIONS
ABV-INTER	
ABV-OTHER	2
ABV-PRIV	10
ANIMALS	2
BRUSH	1
CITY PROP	53
COMMERCIAL	
CURBSIDE	27
GRAFFITI	1
HOUSE NUMB	1
HOUSING	33
LEAVES	1
MIXED	
NO DUMPING SIGN	
RODENTS	3
SHRUBBERY	15
SINKHOLE	
TRASH	105
WEEDS	112
Z-HOUSING	
Z-OCCU	
Z-SIGNS	2
Z-VEHICLES	7
TOTAL INSPECTIONS:	375

					FY	17-18 IN	SPECTIO	N ACTIV	VITY - S	OUTHE	CAST WA	ARD							
				First				Second					Third				Fourth	Second	Total
VIOLATION CATEGORY	July	August	September	Quarter	October	November	December	Quarter	First Half	January	February	March	Quarter	April	May	June	Quarter	Half	Annual
ABV-INTER				0				0	0				0				0	0	0
ABV-OTHER	5	20	7	32	12	6	2	20	52	4	5	4	13		8	2	10	23	75
ABV-PRIV	11	9	7	27	4	7	4	15	42	5	5	10	20	13	9	10	32	52	94
ANIMALS	2	10	2	14	6	4	5	15	29	2		7	9	5	1	2	8	17	46
BRUSH				0				0	0				0			1	1	1	1
CITY PROP	38	46	21	105	38	18	24	80	185	25	37	21	83	51	28	53	132	215	400
COMMERCIAL				0				0	0				0				0	0	0
CURBSIDE	34	35	21	90	18	11	20	49	139	19	21	20	60	19	13	27	59	119	258
GRAFFITI	3	5	4	12	3	9	5	17	29	4	3		7	1	2	1	4	11	40
HOUSE NUMB	3		1	4		1	1	2	6			1	1	2		1	3	4	10
HOUSING	22	35	35	92	35	34	21	90	182	33	28	31	92	28	23	33	84	176	358
LEAVES		1	6	7	16	7	6	29	36	1	5	10	16	9	7	1	17	33	69
MIXED				0				0	0				0				0	0	0
NO DUMPING SIGN			1	1	1		1	2	3	1		1	2	1			1	3	6
RODENTS	5	5	2	12	3			3	15	1	2		3	1	1	3	5	8	23
SHRUBBERY	10	20	23	53	12	2	2	16	69	3	3		6	7	12	15	34	40	109
SINKHOLE				0	2			2	2				0				0	0	2
TRASH	169	149	117	435	132	101	197	430	865	98	106	169	373	115	77	105	297	670	1535
WEEDS	169	296	197	662	130	16	1	147	809	1	1	4	6	145	280	112	537	543	1352
Z-HOUSING		1		1			1	1	2				0				0	0	2
Z-OCCU	1			1	2			2	3	1			1				0	1	4
Z-SIGNS	2	7		9	11	12	14	37	46	8	33	17	58	10	1	2	13	71	117
Z-VEHICLES	3	5	7	15	2	9	2	13	28	2	4	7	13	6	5	7	18	31	59
TOTAL INSPECTIONS:	477	644	451	1572	427	237	306	970	2542	208	253	302	763	413	467	375	1255	2018	4560

					FY 17	'-18 CF	REW A	BATEN	IENT/	MAINT	TENAN	CE AC	TIVIT	Y - SO	UTHE	AST W	ARD							
		July			August			Septembe	r	First Qu	arter Ab	atements		October			November	r		December		Second (Quarter A	Abatements
VIOLATION CATEGORY	Crew	Owner	Total	Crew	Owner	Total	Crew	Owner	Total	Crew	Owner	Total	Crew	Owner	Total	Crew	Owner	Total	Crew	Owner	Total	Crew	Owner	Total
ANIMALS		2	2		3	3		1	1	0	6	6		1	1		2	2		1	1	0	4	4
BRUSH			0			0			0	0	0	0			0			0			0	0	0	0
CITY PROP	36		36	13		13	53		53	102	0	102	40		40	23		23	24		24	87	0	87
COMMERCIAL			0			0			0	0	0	0			0			0			0	0	0	0
CURBSIDE			0			0			0	0	0	0	1	1	2			0			0	1	1	2
GRAFFITI	4	3	7	4	3	7	1	1	2	9	7	16	2		2	1	2	3		3	3	3	5	8
LEAVES			0			0		3	3	0	3	3		2	2		17	17		6	6	0	25	25
MIXED			0			0			0	0	0	0			0			0			0	0	0	0
SHRUBBERY	7	5	12	2	3	5	5	4	9	14	12	26	1	10	11	5		5	1		1	7	10	17
SINKHOLE			0			0				0	0	0			0			0			0	0	0	0
TRASH	13	113	126	7	142	149	19	93	112	39	348	387	20	87	107	18	112	130	15	102	117	53	301	354
WEEDS		101	101	80	133	213	39	121	160	119	355	474	42	115	157	12	43	55	5	7	12	59	165	224
ZONING SIGNS	2		2	6		6			0	8	0	8	10		10	9		9	13		13	32	0	32
TOTAL ABATEMENTS:	62	224	286	112	284	396	117	223	340	291	731	1022	116	216	332	68	176	244	58	119	177	242	511	753

First Half	Abatemen	ts	
Violation Category	Crew	Owner	Total
ANIMALS	0	10	10
BRUSH	0	0	0
CITY PROP	189	0	189
COMMERCIAL	0	0	0
CURBSIDE	1	1	2
GRAFFITI	12	12	24
LEAVES	0	28	28
MIXED	0	0	0
SHRUBBERY	21	22	43
SINKHOLE	0	0	0
TRASH	92	649	741
WEEDS	178	520	698
ZONING SIGNS	40	0	40
TOTAL ABATEMENTS:	533	1242	1775

							FY 17	-18 AB	ATEM	ENT A	CTIVIT	TY - SC	OUTHE	EAST V	ARD									
		January			February			March		Third Q	uarter Ab	atements		April			May			June		Fourth (Quarter A	batements
VIOLATION CATEGORY	Crew	Owner	Total	Crew	Owner	Total	Crew	Owner	Total	Crew	Owner	Total	Crew	Owner	Total	Crew	Owner	Total	Crew	Owner	Total	Crew	Owner	Total
ANIMALS		2	2			0		3	3	0	5	5		2	2			0		1	1	0	3	3
BRUSH			0			0			0	0	0	0			0			0			0	0	0	0
CITY PROP	24		24	32		32	20		20	76	0	76	27		27	59		59	54		54	140	0	140
COMMERCIAL			0			0			0	0	0	0			0			0			0	0	0	0
CURBSIDE			0			0			0	0	0	0			0			0			0	0	0	0
GRAFFITI		1	1	1	3	4			0	1	4	5			0			0	2		2	2	0	2
LEAVES		1	1			0		5	5	0	6	6		5	5		5	5		3	3	0	13	13
MIXED			0			0			0	0	0	0			0			0			0	0	0	0
SHRUBBERY	3		3	1	1	2			0	4	1	5			0	1	8	9	2	5	7	3	13	16
SINKHOLE			0			0			0	0	0	0			0			0			0	0	0	0
TRASH	35	111	146	6	74	80	16	114	130	57	299	356	17	142	159	27	63	90	20	73	93	64	278	342
WEEDS	3	8	11		2	2		2	2	3	12	15	4	33	37	32	155	187	60	109	169	96	297	393
ZONING SIGNS	8		8	33		33	17		17	58	0	58	8		8	1		1		1	1	9	1	10
TOTAL ABATEMENTS:	73	123	196	73	80	153	53	124	177	199	327	526	56	182	238	120	231	351	138	192	330	314	605	919
														1										

Second Half	Abateme	nts		Annu	al Abater	nents
Violation Category	Crew	Owner	Total	Crew	Owner	Total
ANIMALS	0	3	3	0	13	13
BRUSH	0	0	0	0	0	0
CITY PROP	216	0	216	405	0	405
COMMERCIAL	0	0	0	0	0	0
CURBSIDE	0	0	0	1	1	2
GRAFFITI	3	0	3	15	12	27
LEAVES	0	13	13	0	41	41
MIXED	0	0	0	0	0	0
SHRUBBERY	7	13	20	28	35	63
SINKHOLE	0	0	0	0	0	0
TRASH	121	278	399	213	927	1140
WEEDS	99	297	396	277	817	1094
ZONING SIGNS	67	1	68	107	1	108
TOTAL ABATEMENTS:	513	932	1445	1046	2174	3220

INSPECTION ACTIVI	TY - SOUTHWEST WARD
JUNE, 20	18 SUMMARY
VIOLATION CATEGORY	# OF INSPECTIONS
ABV-INTER	
ABV-OTHER	
ABV-PRIV	12
ANIMALS	2
BRUSH	
CITY PROP	
COMMERCIAL	
CURBSIDE	15
GRAFFITI	
HOUSE NUMB	
HOUSING	17
LEAVES	
MIXED	
NO DUMPING SIGN	
RODENTS	3
SHRUBBERY	18
SINKHOLE	
TRASH	4
WEEDS	55
Z-HOUSING	
Z-OCCU	
Z-SIGNS	1
Z-VEHICLES	1
TOTAL INSPECTIONS:	128

					FY	17-18 INS	PECTION	ACTIV	VITY - S	OUTHW	EST WA	ARD							
				First				Second					Third				Fourth	Second	Total
VIOLATION CATEGORY	July	August	September	Quarter	October	November	December	Quarter	First Half	January	February	March	Quarter	April	May	June	Quarter	Half	Annual
ABV-INTER				0				0	0				0				0	0	0
ABV-OTHER				0	2			2	2		1	1	2				0	2	4
ABV-PRIV	7	8	6	21	3	5	4	12	33	5	12	17	34	9	12	12	33	67	100
ANIMALS	3		1	4		1		1	5	3	1		4		3	2	5	9	14
BRUSH			1	1				0	1				0				0	0	1
CITY PROP				0				0	0				0				0	0	0
COMMERCIAL	1	1		2				0	2				0				0	0	2
CURBSIDE	18	15	8	41	12	6	6	24	65	11	11	11	33	3	9	15	27	60	125
GRAFFITI				0				0	0		1		1		1		1	2	2
HOUSE NUMB				0				0	0				0				0	0	0
HOUSING	11	18	6	35	13	11	3	27	62	14	13	6	33	7	10	17	34	67	129
LEAVES		2		2	2	1	9	12	14			1	1	8			8	9	23
MIXED				0				0	0				0				0	0	0
NO DUMPING SIGN		1	2	3				0	3		1		1				0	1	4
RODENTS	3			3	6		2	8	11	1		1	2	1	4	3	8	10	21
SHRUBBERY	19	5	4	28	5	2	2	9	37	2		2	4	2	5	18	25	29	66
SINKHOLE				0				0	0				0				0	0	0
TRASH	16	14	27	57	7	12	20	39	96	29	31	18	78	9	10	4	23	101	197
WEEDS	63	36	19	118	17	6		23	141	3		3	6	19	73	55	147	153	294
Z-HOUSING				0	1			1	1				0				0	0	1
Z-OCCU				0				0	0				0				0	0	0
Z-SIGNS		3		3	1	2		3	6				0	2		1	3	3	9
Z-VEHICLES				0	2	2	1	5	5	1	1	2	4		2	1	3	7	12
TOTAL INSPECTIONS:	141	103	74	318	71	48	47	166	484	69	72	62	203	60	129	128	317	520	1004

					FY 17	-18 CR	EW A	BATEN	IENT/I	MAINT	ENAN	CE AC	TIVIT	Y - SO	UTHW	EST W	ARD							
		July			August			Septembe	r	First Q	uarter Aba	atements		October			November	r		December		Second (Quarter A	Abatements
VIOLATION CATEGORY	Crew	Owner	Total	Crew	Owner	Total	Crew	Owner	Total	Crew	Owner	Total	Crew	Owner	Total	Crew	Owner	Total	Crew	Owner	Total	Crew	Owner	Total
ANIMALS		1	1			0			0	0	1	1			0			0			0	0	0	0
BRUSH		1	1			0			0	0	1	1			0			0			0	0	0	0
CITY PROP			0			0			0	0	0	0			0			0			0	0	0	0
COMMERCIAL			0			0			0	0	0	0			0			0			0	0	0	0
CURBSIDE		1	1	3		3	3		3	6	1	7		1	1	1		1	3		3	4	1	5
GRAFFITI			0			0			0	0	0	0			0			0			0	0	0	0
LEAVES			0	1		1			0	1	0	1			0			0			0	0	0	0
MIXED			0			0			0	0	0	0			0			0			0	0	0	0
SHRUBBERY	2	1	3	2		2			0	4	1	5	1		1			0			0	1	0	1
SINKHOLE			0			0				0	0	0			0			0			0	0	0	0
TRASH		7	7	2	15	17	1	10	11	3	32	35	4	27	31	2	8	10	3	16	19	9	51	60
WEEDS	16	22	38	7	22	29	2	14	16	25	58	83	2	17	19	2	6	8		2	2	4	25	29
ZONING SIGNS			0	3		3			0	3	0	3			0	1		1			0	1	0	1
TOTAL ABATEMENTS:	18	33	51	18	37	55	6	24	30	42	94	136	7	45	52	6	14	20	6	18	24	19	77	96

First Half A	Abatemen	ts	
Violation Category	Crew	Owner	Total
ANIMALS	0	1	1
BRUSH	0	1	1
CITY PROP	0	0	0
COMMERCIAL	0	0	0
CURBSIDE	10	2	12
GRAFFITI	0	0	0
LEAVES	1	0	1
MIXED	0	0	0
SHRUBBERY	5	1	6
SINKHOLE	0	0	0
TRASH	12	83	95
WEEDS	29	83	112
ZONING SIGNS	4	0	4
TOTAL ABATEMENTS:	61	171	232

							FY 17-	-18 ABA	TEMI	ENT A	CTIVIT	Y - SO	UTHV	VEST V	VARD									
		January			February	,		March		Third Q	uarter Ab	atements		April			May			June		Fourth	Quarter A	batements
VIOLATION CATEGORY	Crew	Owner	Total	Crew	Owner	Total	Crew	Owner	Total	Crew	Owner	Total	Crew	Owner	Total	Crew	Owner	Total	Crew	Owner	Total	Crew	Owner	Total
ANIMALS			0			0			0	0	0	0			0			0			0	0	0	0
BRUSH			0			0			0	0	0	0			0			0			0	0	0	0
CITY PROP			0			0			0	0	0	0			0			0			0	0	0	0
COMMERCIAL			0			0			0	0	0	0			0			0			0	0	0	0
CURBSIDE	2	1	3	3		3	2	2	4	7	3	10			0			0	1		1	1	0	1
GRAFFITI			0			0			0	0	0	0			0			0			0	0	0	0
LEAVES			0			0			0	0	0	0			0			0	1		1	1	0	1
MIXED			0			0			0	0	0	0			0			0			0	0	0	0
SHRUBBERY			0			0			0	0	0	0			0			0			0	0	0	0
SINKHOLE			0			0			0	0	0	0			0			0			0	0	0	0
TRASH	2	4	6	5	3	8	3	20	23	10	27	37	6	17	23	1		1	4	9	13	11	26	37
WEEDS	1	3	4			0		1	1	1	4	5	1	3	4	3	4	7	11	36	47	15	43	58
ZONING SIGNS			0			0			0	0	0	0			0		12	12			0	0	12	12
TOTAL ABATEMENTS:	5	8	13	8	3	11	5	23	28	18	34	52	7	20	27	4	16	20	17	45	62	28	81	109
					1														1					

Second Half	Abateme	nts		Annu	al Abater	nents
Violation Category	Crew	Owner	Total	Crew	Owner	Total
ANIMALS	0	0	0	0	1	1
BRUSH	0	0	0	0	1	1
CITY PROP	0	0	0	0	0	0
COMMERCIAL	0	0	0	0	0	0
CURBSIDE	8	0	8	18	2	20
GRAFFITI	0	0	0	0	0	0
LEAVES	1	0	1	2	0	2
MIXED	0	0	0	0	0	0
SHRUBBERY	0	0	0	5	1	6
SINKHOLE	0	0	0	0	0	0
TRASH	21	26	47	33	109	142
WEEDS	16	43	59	45	126	171
ZONING SIGNS	0	12	12	4	12	16
TOTAL ABATEMENTS:	46	115	161	107	286	393

INSPECTION A	ACTIVITY - WEST WARD
JUNE,	, 2018 SUMMARY
VIOLATION CATEGORY	# OF INSPECTIONS
ABV-INTER	
ABV-OTHER	
ABV-PRIV	7
ANIMALS	4
BRUSH	
CITY PROP	
COMMERCIAL	
CURBSIDE	16
GRAFFITI	
HOUSE NUMB	
HOUSING	6
LEAVES	3
MIXED	
NO DUMPING SIGN	
RODENTS	2
SHRUBBERY	11
SINKHOLE	
TRASH	4
WEEDS	35
Z-HOUSING	
Z-OCCU	
Z-SIGNS	
Z-VEHICLES	1
TOTAL INSPECTIONS:	89

VIOLATION CATEGORY	July	August	September	First Quarter	October	November	December	Second Quarter	First Half	January	February	March	Third Quarter	April	May	June	Fourth Quarter	Second Half	Total Annual
ABV-INTER				0				0	0				0				0	0	0
ABV-OTHER			1	1				0	1		14		14				0	14	15
ABV-PRIV	5	6	2	13	1	4	5	10	23	5	7	2	14	2	4	7	13	27	50
ANIMALS	2			2	2	2		4	6			2	2	1	1	4	6	8	14
BRUSH	1			1		3	1	4	5				0				0	0	5
CITY PROP				0				0	0				0				0	0	0
COMMERCIAL				0				0	0				0				0	0	0
CURBSIDE	14	11	5	30	8	3	5	16	46	3	5	4	12	4	3	16	23	35	81
GRAFFITI				0				0	0				0				0	0	0
HOUSE NUMB				0				0	0				0				0	0	0
HOUSING	9	3	4	16	6	5	3	14	30		4	3	7	4	4	6	14	21	51
LEAVES	1		1	2		6	5	11	13	5	2	1	8		1	3	4	12	25
MIXED				0				0	0				0				0	0	0
NO DUMPING SIGN				0				0	0				0				0	0	0
RODENTS	1	1		2	1		1	2	4			1	1		2	2	4	5	9
SHRUBBERY	16	7	7	30	3	1	2	6	36		1	3	4	1	8	11	20	24	60
SINKHOLE				0				0	0				0				0	0	0
TRASH	4	2	2	8	6	2		8	16	4	3	9	16	4	4	4	12	28	44
WEEDS	44	30	15	89	13	7		20	109			1	1	12	29	35	76	77	186
Z-HOUSING				0				0	0				0				0	0	0
Z-OCCU				0				0	0				0				0	0	0
Z-SIGNS			2	2	1		2	3	5		1		1		1		1	2	7
Z-VEHICLES				0	2			2	2			1	1		1	1	2	3	5
TOTAL INSPECTIONS:	97	60	39	196	43	33	24	100	296	17	37	27	81	28	58	89	175	256	552

					F	Y 17-18	CREV	V ABA'	ГЕМЕ	NT/MA	INTEN	ANCE	ACTI	VITY -	WEST	' WARI	D							-
		July			August			Septembe	r	First Q	uarter Aba	atements		October]	November	•		December		Second (Quarter A	Abatements
VIOLATION CATEGORY	Crew	Owner	Total	Crew	Owner	Total	Crew	Owner	Total	Crew	Owner	Total	Crew	Owner	Total	Crew	Owner	Total	Crew	Owner	Total	Crew	Owner	Total
ANIMALS			0			0			0	0	0	0			0			0			0	0	0	0
BRUSH			0		1	1			0	0	1	1			0		2	2		1	1	0	3	3
CITY PROP			0			0			0	0	0	0			0			0			0	0	0	0
COMMERCIAL			0			0			0	0	0	0			0			0			0	0	0	0
CURBSIDE		1	1		2	2	1	2	3	1	5	6		1	1	1		1			0	1	1	2
GRAFFITI			0			0			0	0	0	0			0			0			0	0	0	0
LEAVES			0			0			0	0	0	0			0		1	1		1	1	0	2	2
MIXED			0			0			0	0	0	0			0			0			0	0	0	0
SHRUBBERY			0	1	1	2	1	3	4	2	4	6		1	1	2	1	3	1		1	3	2	5
SINKHOLE			0			0			0	0	0	0			0			0			0	0	0	0
TRASH		2	2		1	1		1	1	0	4	4		4	4	1	6	7	1		1	2	10	12
WEEDS	3	10	13		8	8	5	17	22	8	35	43		5	5	1	11	12		2	2	1	18	19
ZONING SIGNS			0			0	1		1	1	0	1			0			0			0	0	0	0
TOTAL ABATEMENTS:	3	13	16	1	13	14	8	23	31	12	49	61	0	11	11	5	21	26	2	4	6	7	36	43

First Half A	Abatemen	ts	
Violation Category	Crew	Owner	Total
ANIMALS	0	0	0
BRUSH	0	4	4
CITY PROP	0	0	0
COMMERCIAL	0	0	0
CURBSIDE	2	6	8
GRAFFITI	0	0	0
LEAVES	0	2	2
MIXED	0	0	0
SHRUBBERY	5	6	11
SINKHOLE	0	0	0
TRASH	2	14	16
WEEDS	9	53	62
ZONING SIGNS	1	0	1
TOTAL ABATEMENTS:	19	85	104

							FY	7 17-18	ABAT	EMEN'	Т АСТІ	VITY ·	WES	T WAR	RD.									
		January			February			March		Third Q	uarter Ab	atements		April			May			June		Fourth	Quarter A	batements
VIOLATION CATEGORY	Crew	Owner	Total	Crew	Owner	Total	Crew	Owner	Total	Crew	Owner	Total	Crew	Owner	Total	Crew	Owner	Total	Crew	Owner	Total	Crew	Owner	Total
ANIMALS			0			0			0	0	0	0			0			0			0	0	0	0
BRUSH		1	1			0			0	0	1	1			0			0			0	0	0	0
CITY PROP			0			0			0	0	0	0			0			0			0	0	0	0
COMMERCIAL			0			0			0	0	0	0			0			0			0	0	0	0
CURBSIDE			0			0			0	0	0	0	1	2	3		1	1		2	2	1	5	6
GRAFFITI			0			0			0	0	0	0			0			0			0	0	0	0
LEAVES		10	10			0		2	2	0	12	12		1	1			0		1	1	0	2	2
MIXED			0			0			0	0	0	0			0			0			0	0	0	0
SHRUBBERY		1	1			0		1	1	0	2	2	1	1	2			0	1	2	3	2	3	5
SINKHOLE			0			0			0	0	0	0			0			0			0	0	0	0
TRASH		1	1	1	2	3		4	4	1	7	8		7	7		5	5		2	2	0	14	14
WEEDS		1	1			0			0	0	1	1	1	1	2		14	14	2	12	14	3	27	30
ZONING SIGNS			0			0			0	0	0	0			0			0			0	0	0	0
TOTAL ABATEMENTS:	0	14	14	1	2	3	0	7	7	1	23	24	3	12	15	0	20	20	3	19	22	6	51	57

Second Half	Abateme	nts		Annu	al Abater	nents
Violation Category	Crew	Owner	Total	Crew	Owner	Total
ANIMALS	0	0	0	0	0	0
BRUSH	0	0	0	0	4	4
CITY PROP	0	0	0	0	0	0
COMMERCIAL	0	0	0	0	0	0
CURBSIDE	1	5	6	3	11	14
GRAFFITI	0	0	0	0	0	0
LEAVES	0	2	2	0	4	4
MIXED	0	0	0	0	0	0
SHRUBBERY	2	3	5	7	9	16
SINKHOLE	0	0	0	0	0	0
TRASH	1	14	15	3	28	31
WEEDS	3	27	30	12	80	92
ZONING SIGNS	0	0	0	1	0	1
TOTAL ABATEMENTS:	7	74	81	26	159	185

INSPECTION ACT	FIVITY - EAST WARD
MARCH, 2	018 SUMMARY
VIOLATION CATEGORY	# OF INSPECTIONS
ABV-INTER	
ABV-OTHER	8
ABV-PRIV	17
ANIMALS	2
BRUSH	
CITY PROP	11
COMMERCIAL	
CURBSIDE	10
GRAFFITI	4
HOUSE NUMB	37
HOUSING	25
LEAVES	1
MIXED	
NO DUMPING SIGN	
RODENTS	1
SHRUBBERY	3
SINKHOLE	
TRASH	69
WEEDS	
Z-HOUSING	
Z-OCCU	
Z-SIGNS	
Z-VEHICLES	2
TOTAL INSPECTIONS:	190

INSPECTION ACTIVITY - NORTH WARD					
MARCH, 2018 SUMMARY					
VIOLATION CATEGORY	# OF INSPECTIONS				
ABV-INTER					
ABV-OTHER	3				
ABV-PRIV	6				
ANIMALS					
BRUSH					
CITY PROP					
COMMERCIAL					
CURBSIDE	18				
GRAFFITI	1				
HOUSE NUMB					
HOUSING	27				
LEAVES	3				
MIXED					
NO DUMPING SIGN					
RODENTS					
SHRUBBERY	6				
SINKHOLE					
TRASH	83				
WEEDS					
Z-HOUSING					
Z-OCCU					
Z-SIGNS	21				
Z-VEHICLES	4				
TOTAL INSPECTIONS:	172				

INSPECTION ACTIVITY - NORTHEAST WARD					
MARCH, 2018 SUMMARY					
VIOLATION CATEGORY	# OF INSPECTIONS				
ABV-INTER					
ABV-OTHER	1				
ABV-PRIV	27				
ANIMALS	1				
BRUSH					
CITY PROP					
COMMERCIAL					
CURBSIDE	30				
GRAFFITI	9				
HOUSE NUMB					
HOUSING	24				
LEAVES	7				
MIXED					
NO DUMPING SIGN					
RODENTS	1				
SHRUBBERY	1				
SINKHOLE					
TRASH	210				
WEEDS	2				
Z-HOUSING					
Z-OCCU					
Z-SIGNS	2				
Z-VEHICLES	12				
TOTAL INSPECTIONS:	327				

INSPECTION ACTIVITY - NORTHWEST WARD					
MARCH, 2018 SUMMARY					
VIOLATION CATEGORY	# OF INSPECTIONS				
ABV-INTER					
ABV-OTHER					
ABV-PRIV	6				
ANIMALS					
BRUSH					
CITY PROP					
COMMERCIAL					
CURBSIDE	16				
GRAFFITI					
HOUSE NUMB					
HOUSING	5				
LEAVES	5				
MIXED					
NO DUMPING SIGN					
RODENTS					
SHRUBBERY	1				
SINKHOLE					
TRASH	26				
WEEDS	1				
Z-HOUSING					
Z-OCCU					
Z-SIGNS	1				
Z-VEHICLES	2				
TOTAL INSPECTIONS:	63				

INSPECTION ACTIVITY - SOUTH WARD					
MARCH, 2018 SUMMARY					
VIOLATION CATEGORY	# OF INSPECTIONS				
ABV-INTER					
ABV-OTHER					
ABV-PRIV	11				
ANIMALS	1				
BRUSH					
CITY PROP					
COMMERCIAL					
CURBSIDE	15				
GRAFFITI					
HOUSE NUMB					
HOUSING	9				
LEAVES	3				
MIXED					
NO DUMPING SIGN					
RODENTS	1				
SHRUBBERY	3				
SINKHOLE					
TRASH	39				
WEEDS					
Z-HOUSING	1				
Z-OCCU					
Z-SIGNS					
Z-VEHICLES	3				
TOTAL INSPECTIONS:	86				

INSPECTION ACTIVITY - SOUTHEAST WARD					
MARCH, 2018 SUMMARY					
VIOLATION CATEGORY	# OF INSPECTIONS				
ABV-INTER					
ABV-OTHER	4				
ABV-PRIV	10				
ANIMALS	7				
BRUSH					
CITY PROP	21				
COMMERCIAL					
CURBSIDE	20				
GRAFFITI					
HOUSE NUMB	1				
HOUSING	31				
LEAVES	10				
MIXED					
NO DUMPING SIGN	1				
RODENTS					
SHRUBBERY					
SINKHOLE					
TRASH	169				
WEEDS	4				
Z-HOUSING					
Z-OCCU					
Z-SIGNS	17				
Z-VEHICLES	7				
TOTAL INSPECTIONS:	302				

INSPECTION ACTIVITY - SOUTHWEST WARD					
MARCH, 2018 SUMMARY					
VIOLATION CATEGORY	# OF INSPECTIONS				
ABV-INTER					
ABV-OTHER	1				
ABV-PRIV	17				
ANIMALS					
BRUSH					
CITY PROP					
COMMERCIAL					
CURBSIDE	11				
GRAFFITI					
HOUSE NUMB					
HOUSING	6				
LEAVES	1				
MIXED					
NO DUMPING SIGN					
RODENTS	1				
SHRUBBERY	2				
SINKHOLE					
TRASH	18				
WEEDS	3				
Z-HOUSING					
Z-OCCU					
Z-SIGNS					
Z-VEHICLES	2				
TOTAL INSPECTIONS:	62				

INSPECTION ACTIVITY - WEST WARD					
MARCH, 2018 SUMMARY					
VIOLATION CATEGORY	# OF INSPECTIONS				
ABV-INTER					
ABV-OTHER					
ABV-PRIV	2				
ANIMALS	2				
BRUSH					
CITY PROP					
COMMERCIAL					
CURBSIDE	4				
GRAFFITI					
HOUSE NUMB					
HOUSING	3				
LEAVES	1				
MIXED					
NO DUMPING SIGN					
RODENTS	1				
SHRUBBERY	3				
SINKHOLE					
TRASH	9				
WEEDS	1				
Z-HOUSING					
Z-OCCU					
Z-SIGNS					
Z-VEHICLES	1				
TOTAL INSPECTIONS:	27				



This report reflects a list of commercial and residential multi family permits in Winston Salem with building costs greater than or equal to \$500,000.

PERMIT #	PROPERTY USE	ADDRESS	PRIMARY APPLICANT	DESCRIPTION OF WORK	VALUE
C1700706	CHILD DAY CARE CENTER	520 N CLEVELAND AVE	I. L. LONG CONST. CO., INC. BLDG GEN STATE	6736 SF ADDITION	1,200,000.00
	022.			LIEN AGENT: OLD REPUBLIC NATIONAL TITLE INSURANCE COMPANY	
C1800304	MANUFACTURING-B	3900 REIDSVILLE RD	I. L. LONG CONST. CO., INC. BLDG GEN STATE	2017 ASTG Upfit Project.	550,000.00
C1800017	HOSPITAL OR HEALTH CENTER	301 MEDICAL CENTER BLVD	FRANK L BLUM CONSTR. CO	Renovation of the existing OR locker and lounge areas. Includes cosmetic upgrades, along with PME.	1,849,748.00
				LIEN AGENT: INVESTORS TITLE INSURANCE COMPANY	
C1800136	SHELL (NEW)	3459 BURKE MILL RD	T.D FARRELL CONSTRUCTION	12,000 s.f. Empty Shell Building with utilities stubbed in and RTU only constructed by landlord for future tenant.	660,828.00
				LIEN AGENT: CHICAGO TITLE COMPANY	
C1800386	COLLEGE OR	1834 WAKE FOREST RD	I. L. LONG CONST. CO., INC.	Interior upfit of existing office building. Office renovation with addition	615,000.00
	UNIVERSITY	BLDG 17A	BLDG GEN STATE	of new toilet rooms, electrical and Mechanical in scope only.	
C1800493	OFFICES (W-F)	401 N MAIN ST	BALFOUR BEATTY CONST	Interior office renovation to include: demo, new construction, ceiling/lighting/HVAC and all associated engineering scope	895,000.00
				LIEN AGENT:CHICAGO TITLE COMPANY	
C1800416	OFFICES (W-F)	500 W FIFTH ST STE 1800	FRANK L BLUM CONSTR. CO	Renovation of 18th Floor of old GMAC building	840,000.00
				LIEN AGENT: INVESTORS TITLE INSURANCE COMPANY; ENTRY #860246	
C1800524	SCHOOL-PUBLIC	1215 N CAMERON AVE	SIMCON COMAPANY , LLC	Winston Salem prep Kitchen renovations.	776,599.00
C1800220	RETAIL STORE (W-F)	4550 KESTER MILL RD	MCCRORY CONSTRUCTION COMPANY	Interior Cosmetic Remodel	660,000.00
C1800458	MANUFACTURING-C	7201 DORAL DR	OMEGA CONSTRUCTION, INC.	The is an Upfit/Alterations of an existing manufacturing facility to create a new production room and transport area within the existing facility.	1,640,000.00
C1800461	WAREHOUSING	4991 MILLENNIUM DR	LANDMARK BUILDERS, INC.	Spec warehouse building used for II-B commercial use.	5,403,441.00
C1800264	HOTEL OR MOTEL	425 N CHERRY ST	CONSENSUS CONSTRUCTION & CONSULTING	Renovation of lobby, registration, "M Club" (club lounge). Conversion of pool to fitness center.[REC IDT REV 5-3-18 ADDED B,F	698,327.00
C1800517	SCHOOL-PUBLIC	2971 MAIN ST	SIMCON COMAPANY , LLC	LIEN AGENT: FIRST AMERICAN TITLE INSURANCE COMPANY Walkertown Elementary Renovations	792,200.00

Copyright © / City of Winston-Salem / 100 E First St / Winston-Salem, NC 27101



PERMIT #	PROPERTY USE	ADDRESS	PRIMARY APPLICANT	DESCRIPTION OF WORK	VALUE
C1800632	MANUFACTURING-B	950 REYNOLDS BLVD	LANDMARK BUILDERS, INC.	Replacement of steel platforms and building HVAC Equipment	2,180,000.00
C1800186	MANUFACTURING-B	600 W NORTHWEST BLVD	J.G. CORAM COMPANY INC	Slab and Structural Component Replacement	500,000.00
C1800481	SCHOOL-PUBLIC	2971 MAIN ST	MARTIN ROOFING SERVICES, INC	NEW MEMBRANE OKAY FJH WITH ON PLANS	664,030.00
C1800478	ACADEMIC MEDICAL CENTER	301 MEDICAL CENTER BLVD	FRANK L BLUM CONSTR. CO	Renovation of the digestive health department at Wake Forest Baptist Medical Center. Renovations include mechanical, electrical and finish upgrades for the installation of new equipment.	804,500.00
C1800281	RECREATION SERVICES-INDOOR	1150 S PEACE HAVEN RD	I. L. LONG CONST. CO., INC. BLDG GEN STATE	This is a three part project which includes a 11,000sf pool addition on the northeast side of the building next to the existing pool, a separate 1,500st Teen Room Addition on the back of the building and an 1900sf locker room renovation near the existing pool.	3,055,000.00
C1700768	HOSPITAL OR HEALTH CENTER	3333 SILAS CREEK PKWY	A C CORPORATION BLDG GEN STATE	COMMERCIAL UP-FIT O-R DEHUMIDIFICATION	2,915,684.00
C1800470	OFFICES (W-F)	500 W FIFTH ST STE 300	FRANK L BLUM CONSTR. CO	Renovation of 3rd floor	695,000.00
				LIEN AGENT: INVESTORS TITLE INSURANCE COMPANY; ENTRY #692665	
C1800326	COLLEGE OR UNIVERSITY	1834 WAKE FOREST RD BLDG 2	FRANK L BLUM CONSTR. CO	Interior maintenance & repair project for Taylor & Efird Halls at WFU. Similar to projects in past years: Kitchin, Poteat, Huffman, Davis. New mechanical outside air system throughout, new plumbing fixtures, some new wiring & light fixtures. Rework roof & storm on exterior of the building. New interior finishes and new courtyard landscaping & hardscapes for exterior For bldgs. 2 & 3	16,000,000.00
C1800208	SHELL (NEW)	6915 VILLAGE MEDICAL CIR	MAGNOLIA CONSTRUCTION LLC BLDG GEN STATE	Three story new construction for the shell of a new MOB building.	9,000,000.00
C1800141	RESTAURANT W/ DRIVE-IN SERVICE	110 HANES MALL CIR	VENTURE CONSTRUCTION	Site is being remodeled to allow for ADA Compliance on sidewalks and accessible parking. New Double Drive thru to be added to the site. Landscaping to be added as needed. Building is being remodeled for new exterior Facade. Small building addition. New decor within the dining area, restroom and crew room. Restrooms to be remodeled for ADA Compliance.[REC. IDT REV. 5-8-2018 ADDED REVIEWS A,B,M,E,P AND H	787,000.00
				LIEN AGENT: CHICAGO TITLE COMPANY	



PERMIT #	PROPERTY USE	ADDRESS	PRIMARY APPLICANT	DESCRIPTION OF WORK	VALUE
290570	OUTDOOR DISPLAY-RETAIL	425 SILAS CREEK PKWY	LANDMARK BUILDERS, INC.	ADDITION AND UPFIT OF EXISTING BUILDING AND PARKING LOT CONTACT RICK BALL PH 336 294 5052 X 202 EMAIL RICK@BRADLEYBALL.COM	1,376,000.00
				LIEN AGENT: CHICAGO TITLE COMPANY, LLC; ENTRY NUMBER #813496	
C1800496	ACADEMIC MEDICAL CENTER	301 MEDICAL CENTER BLVD	FRANK L BLUM CONSTR. CO	Renovation of existing 8th and 11th floor within the hospital, Reynolds Tower	17,100,000.00
C1800164	SHELL (NEW)	3169 GAMMON LN	VENTURE CONSTRUCTION COMPANY	Commercial New Construction: Building #4- multiple tenant retail Shell @ 6400 sq. ft.	512,000.00
C1800415	SCHOOL-PRIVATE	107 E SEVENTH ST	PREMIER COMMERICAL BUILDRS INC	Phase 1 addition for classrooms and bathrooms	500,000.00
C1800258	SHELL (NEW)	6340 CLEMMONS POINT DR	NEW ATLANTIC CONTRACTING, INC.	Building 3 shell Clemmons Town Center	2,002,100.00
C1800259	SHELL (NEW)	6350 CLEMMONS POINT DR	NEW ATLANTIC CONTRACTING, INC.	Building 4	2,346,900.00
C1800147	STADIUM COLISEUM EXHIBITION BL	401 DEACON BLVD	FRANK L BLUM CONSTR. CO	LIEN AGENT: CHICAGO TITLE COMPANY Second Floor Upfit	1,473,442.00
C1800306	VACANT (EXISTING STRUCTURE)	901 N TRADE ST	LMI BUILDERS, INC.	LIEN AGENT:INVESTORS TITLE INSURANCE COMPANY Shell ONLY Renovation and Parking Lot**NO CO TO BE ISSUED FOR THE BUILDING ON THIS PERMIT**	755,000.00
290570	OUTDOOR DISPLAY-RETAIL	425 SILAS CREEK PKWY	FLOW 425 SILAS CREEK LLC,	ADDITION AND UPFIT OF EXISTING BUILDING AND PARKING LOT CONTACT RICK BALL PH 336 294 5052 X 202 EMAIL RICK@BRADLEYBALL.COM	1,376,000.00
				LIEN AGENT: CHICAGO TITLE COMPANY, LLC; ENTRY NUMBER #813496	
C1700768	HOSPITAL OR HEALTH CENTER	3333 SILAS CREEK PKWY	ALEX HARWELL	COMMERCIAL UP-FIT O-R DEHUMIDIFICATION	2,915,684.00
				LIEN AGENT: CHICAGO TITLE COMPANY	



PERMIT #	PROPERTY USE	ADDRESS	PRIMARY APPLICANT	DESCRIPTION OF WORK	VALUE
C1800289	SCHOOL-PUBLIC	3125 WILLISTON RD	WINSTON SALEM/FORSYTH COUNTY BOARD OF EDUCATION	THE EXISTING 200 WING CONSISTS OF 11 CLASSROOMS. 6 CLASSROOMS ARE TO BE ALTERED TO HOUSE PRE-KINDERGARTEN STUDENTS ALONG WITH SHARED RESTROOMS, A CONFERENCE ROOM, RECEIVING KITCHEN, SNACK ROOM, AND AN OBSERVATION AREA. THERE IS AN ALTERNATE THAT IS FOR 5 SINGLE RESTROOMS THAT ARE TO BE ADDED TO THE 5 REMAINING CLASSROOMS TO HOUSE KINDERGARTEN STUDENTS. NO WORK TO BE DONE ON THE EXTERIOR OF BUILDING. MINIMAL WORK ON EXISTING CORRIDOR.	810,724.00
C1700903	SHELL (NEW)	4980 MILLENNIUM DR	LANDMARK BUILDERS, INC.	Construction of Spec Warehouse Building. ADDRESS MODIFICATION: WAS ORIGINALLY ADDRESSED AS 3290 TEMPLE SCHOOL ROAD; NEW ADDRESS IS OFF OF MILLENNIUM DUE TO THE NEW STREET BEING BUILT INSIDE THE DEVELOPMENT. DBG 3-22-2018	4,415,000.00
C1701073	RESTAURANT W/O DRIVE-IN SERVIC	200 W SECOND ST	FRANK L BLUM CONSTR. CO	Upfit for new restaurant.	844,000.00
C1800098	HOSPITAL OR HEALTH CENTER	1950 S HAWTHORNE RD	VANNOY CONSTRUCTION	Six existing operating rooms at Medical Park Hospital will be adding normal isolation power panels and normal isolated power receptacles. One of the operating rooms will have minor mechanical work done to confirm it has the required air changes.	591,750.00
C1800316	OFFICES (W-F)	401 N MAIN ST	BALFOUR BEATTY CONST	Renovation of interior parking to include new ceiling grid and tiles, traffic coating and striping, mechanical systems, plumbing line replacement, sprinkler system upgrades LIEN AGENT: CHICAGO TITLE COMPANY	760,096.00
C1800056	SCHOOL-PUBLIC	1600 BREWER RD	HAMLETT ASSOCIATES INC	Changes to the student drop off and pick up drive, new bus lot, addition to existing parking lot, addition to the existing main entrance canopy.	850,000.00
C1800436	RESIDENTIAL BUILDING-TWIN HME	1677 VILLAGE MEADOW CIR	WISHON & CARTER BUILDERS INC.	NEW TWIN HOME 75X40 1 STORY PLANS ON FILE CONTACT MARK 469 2706 LIEN AGENT CHICAGO TITLE CO	25,785,052.00



PERMIT #	PROPERTY USE	ADDRESS	PRIMARY APPLICANT	DESCRIPTION OF WORK	VALUE
C1800300	RETAIL STORE (W-F)	3459 BURKE MILL RD	TD FARRELL CONSTRUCTION, INC	TENANT IMPROVEMENT CONSISTING OF A TENANT IMPROVEMENT TO A NEW SHELL BUILDING FOR A NEW GUITAR CENTER STORE LEASE SPACE, WHICH INCLUDES NEW INTERIOR WALLS, NEW FLOORING AND WALL FINISHES, NEW DRYWALL AND ACOUSTICAL CEILINGS, NEW LIGHT FIXTURES THROUGHOUT, NEW DISPLAY FIXTURES, NEW H.C. ACCESSIBLE TOILET ROOMS. SEE ENGINEERING DRAWINGS FOR SCOPE OF MECHANICAL ELECTRICAL AND PLUMBING WORK. NO STRUCTURAL OR EXTERIOR WORK.	595,500.00

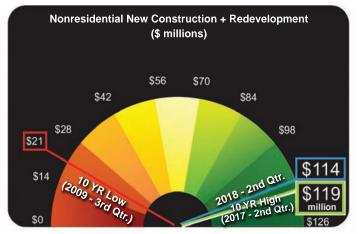


Nonresidential Permit Values Up from Last Quarter; Residential Values Steady

Permit values for nonresidential construction totaled \$114 million in the second quarter of 2018, which reflects \$37 million of new construction totaling 537,000 square feet and \$77 million of redevelopment of existing structures totaling 928,000 square feet. This \$114 million value represents an increase of \$14 million over last quarter. The 10-year quarterly high for nonresidential construction (\$119 million) was set in the second quarter of 2017 and the 10-year low (\$21 million) occurred in the third quarter of 2009.

Residential construction permit values for the second quarter of 2018 totaled \$63 million, \$5 million higher than the second quarter of 2017. The second quarter value of \$63 million reflects the issuance of permits for 359 single-family dwellings and 25 multifamily units. The 10-year quarterly high for residential construction (\$125 million) occurred in the third quarter of 2017, while the 10-year quarterly low (\$18 million) occurred in the first quarter of 2009.



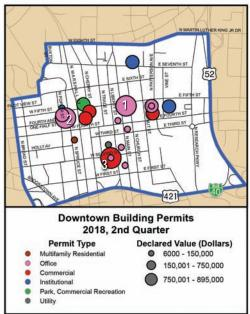


Office Renovations, Restaurant Upfit Lead Downtown Development

Permits for downtown development in the second quarter totaled \$6.9 million, with nonresidential construction making up the majority of the total. Projects included:

- 1. Renovations at the Reynolds American Building located at 401 N. Main Street, with a permit value of \$1.7 million.
- 2. Renovations at Flow Companies, 500 W. Fifth Street (formerly GMAC building), with a permit value of \$1.5 million.
- 3. Renovations at the BB&T Building for Providence Kitchen, a restaurant operated by Triad Community Kitchen (an outreach program of the Second Harvest Food Bank of Northwest North Carolina that trains chefs). This project had a permit value of \$844,000.

These three developments accounted for more than half of the total investment in Downtown this quarter.

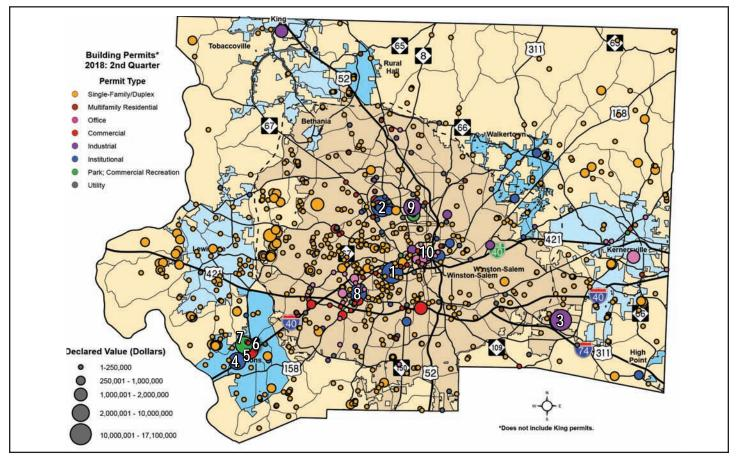


Page 101

Medical and Institutional Development Have Strong Second Quarter

The ten highest value developments permitted in the second quarter of 2018 are listed in the table below along with the development's numbered map location, development type, jurisdiction, and land use. These ten medical and other developments account for \$80.9 million (71%) of the total \$114 million in nonresidential development this quarter, led by institutional improvements totaling \$49.7 million. Three of the top ten highest value developments are related to medical centers: Wake Forest Baptist Hospital, Clemmons Medical Center, and Forsyth Medical Center. Four of the top ten highest value permits are in the Village of Clemmons in the Village Pointe development. These include a new building at Clemmons Medical Center, renovations to the Jerry Long YMCA, and two new buildings for retail tenants.

	Top 10 Highest Value Developments in Forsyth County - 2nd Quarter 2018										
Map # (See below)	Development Value (Millions)	Location, Business, or Institution	Development Type	Jurisdiction	Land Use Category						
1	\$20.1	Wake Forest Baptist Hospital	Campus Improvements	Winston-Salem	Instititional						
2	\$17.7	Wake Forest University	Campus Improvements	Winston-Salem	Instititional						
3	\$15.8	Temple School Road	Warehousing	Winston-Salem	Industrial						
4	\$ 9.0	Clemmons Medical Center (Novant)	Medical Building	Clemmons	Instititional						
5	\$ 4.5	6350 Clemmons Point	New Retail	Clemmons	Commercial						
6	\$ 3.9	6340 Clemmons Point	New Retail	Clemmons	Commercial						
7	\$ 3.1	Jerry Long YMCA	Building Renovations	Clemmons	Recreation						
8	\$ 2.9	Forsyth Medical Center (Novant)	Campus Improvements	Winston-Salem	Instititional						
9	\$ 2.2	950 Reynolds Blvd	Building Renovations	Winston-Salem	Industrial						
10	\$ 1.7	Reynolds American, Inc	Office Renovations	Winston-Salem	Office						



Permit values compiled in this report are based on declared values provided by site developers in permit applications. Development project values may include multiple permits.

City of Winston-Salem

Allen Joines, Mayor; Vivian H. Burke, Mayor Pro Tempore, Northeast Ward; Denise D. Adams, North Ward; Dan Besse, Southwest Ward; Robert C. Clark, West Ward; Jeff MacIntosh, Northwest Ward; John Larson, South Ward; Derwin L. Montgomery, East Ward; James Taylor Jr., Southeast Ward; Lee Garrity, City Manager Forsyth County Board of Commissioners

David R. Plyler, Chairman; Don Martin, Vice Chair; Fleming El-Amin, Richard V. Linville; Ted Kaplan; Gloria D. Whisenhunt; Everette Witherspoon; J. Dudley Watts, Jr., County Manager Planning and Development Services - Telephone: 336-727-8000 Fax: 336-748-3163 Website: www.cityofws.org/planning Email: planning@cityofws.org Director: A. Paul Norby, FAICP

Fourth Quarter Fiscal Year 2017-2018 Purchases Approved between \$20,000 and \$100,000

Date	M/WBE	Vendor	Vendor Address	Item Description	Dollar Amount	Department	Award Justification
04/02/18		Daas Art LLC	Jacksonville, FL	Sides Road Water Tank Mural	\$38,000.00	CHS - Planning Board	approved by City Manager
04/02/18		Modern Chevrolet Co LLC	Winston Salem, NC	Half Ton Pickup Crew Cab - Police SWAT	\$28,762.00	Fleet Services	Low bid
04/02/18		Asheville Ford	Asheville, NC	SUV SSV Police Package	\$80,440.00	Fleet Services	Low bid
04/02/18		HDR Constructors Inc	Charlotte, NC	Villa Dr & Canal St Sewer Replacement Design & Preconstruction Services	\$96,000.00	Utilities Admin	approved by City Manager
04/02/18		Davis - Martin - Powell &	Winston Salem, NC	Water & Sewer Relocation NCDOT Projects Const. Management Engineering	\$67,900.00	Utilities Admin	approved by City Manager
04/03/18	WF	Creative Design & Constr Inc	Tobaccoville, NC	Change Request - North Ward Park: Playground, Dog Park, Etc	\$43,010.00	CHS - Engineering	Change request
04/03/18		HDR Engineering Of the	Charlotte, NC	Change Request - General Engineering Support	\$96,200.00	Utilities Admin	Change request
04/09/18		Vulcan Const Materials LP	Winston-Salem, NC	Rocks & Rock Dust - Construction Purposes	\$99,000.00	PW-Utilities Constr & Maint	Low bid
04/10/18		Samaritan Ministries	Winston-Salem, NC	· · · · · · · · · · · · · · · · · · ·	\$24,939.00	Community Development	Grant
04/11/18	М	Team J Construction Co LLC	Winston Salem, NC	Construction Loan Agreement	\$54,848.55	Community Development	Grant
04/11/18		Tencarva Machinery Co Inc		Oil Lubricated Propeller Pump	\$26,250.00	M.Meads Waste Water Lab/Office	Commission approved
04/12/18		Transource Inc		Change Request - Parts & Outside Service	\$50,000.00	Fleet Services	Change request
04/16/18		Salvation Army -PO Box 1205		Grant Agreement	\$24,939.00	Community Development	Grant
04/16/18		Salvation Army -PO Box 1205	Winston-Salem, NC		\$21,235.00	Community Development	Grant
04/17/18		Ians Body Works		Change Request - Fleet Bodywork & Repairs		Police - Fleet Management	Change request
04/20/18		Downtown WS Partnership Inc		DWSP 2018 Summer Music Series	\$35,000.00	Budget & Evaluation Office	Grant
04/24/18	1	Kaleideum		Change Request - Grant Agreement		Budget & Evaluation Office	Change request
04/24/18		World Data Products Inc		Hardware & Smartnet Maintenance Tool	\$58,095.00	Police - Information Systems D	Low bid
04/25/18		Lynch, Jimmy R & Sons Inc	· · ·	Concrete Asphalt Brick Crushing	\$95,000.00	Utilities Admin	Low bid
04/26/18		Data Network Solutions Inc		Network Components	\$45,024.18	Information Systems	Low bid
04/27/18		Winston Salem Industries for	A	IFB Solutions Construction Loan Agreement	\$50,000.00	Community Development	Grant
05/01/18		ADI - Aquatic Designs Inc	Climax, NC	Pool Plaster Repairs, City-Wide	\$76,000.00	Recreation Warehouse	Low bid
5/1/2018		Ians Body Works		Change Request - Fleet Bodywork & Repairs		Police - Fleet Management	Change request
5/1/2018		ADI - Aquatic Designs Inc		Change Request - Pool Plaster Repairs, City-Wide	\$26,000.00	Recreation Warehouse	Change request
5/2/2018		Piedmont Ford Sterling Truck	Greensboro, NC	4WD Extended Cab-Utility Body		Fleet Services	Low bid
5/2/2018	+	Performance Cabling Tech Inc		Change Request - Fiber Ring Mapping Misc Materials	\$97,000.00		
	+	0		Three Qtr Ton With Tonneau - Utility C & M		Information Systems	Change request Low bid
5/2/2018 5/3/2018		Piedmont Ford Sterling Truck	Chapel Hill, NC		\$33,897.00 \$63,700.00	Fleet Services	
		Resolute Building Company	· ·	Change Request - M.C. Benton Convention Ctr. Renovations		CHS - Engineering	Change request
5/4/2018	1	Samaritan Ministries		Change Request - Grant Agreement	\$23,196.00	Community Development	Change request Low bid
5/7/2018	1	Keiger Graphing Communications		Bulky Item Postcards	\$23,274.74	Sanitation Administration	
5/7/2018	1	Process Group Inc		Business Process Analysis & Project Management Services	\$62,240.00	Information Systems	approved by City Manager
5/7/2018	1	M & R Enterprises	0 /	Demolition - Bid Package #2	\$47,600.00	Community Development	Low bid
5/8/2018	+	Freemans Construction	,	Construction Loan Agreement	\$20,547.45	Community Development	Grant
5/8/2018		Ledbetter Construction Co		Construction Loan Agreement	\$82,008.30	Community Development	Grant
5/9/2018	+	R P Murray Inc	Kernersville, NC	Change Request - Fire Station 7 Renovations	\$87,323.25	CHS - Engineering	Change request
5/11/2018	+	United Way of Forsyth County		Change Request - Grant Agreement	\$47,473.00	Community Development	Change request
5/11/2018	+	Greer Industries Incorporated	0	Change Request - Muddy Creek WWTP Hydrated Lime	\$24,000.00	Muddy Creek Wastewater Treatmt	Change request
5/15/2018		Black & Veatch		Change Request - WWTP Design Master Plan Engineering Services	\$61,000.00	Utilities Admin	Change request
5/15/2018	+	Premier Design Bldrs Inc		Demolitions - Bid Package #1	\$39,230.00	Community Development	Low bid
5/15/2018	+	Verizon Wireless		Networkfleet - GPS - Tracking System Monthly Service	\$44,381.10	Information Systems	Council Approved
5/16/2018	+	NWN Corporation		Network Components		Information Systems	Low bid
5/17/2018	1	Carolina Asphalt Paving Inc		Change Request - Ditch Maintenance As Needed	\$20,000.00	Streets Bld 23	Change request
5/17/2018	1	Babcock Laboratories Inc		UCMR4 Compliance Sampling	\$22,260.00	Swann Water Treatment Plant	approved by City Manager
5/18/2018		Carolina Tractor & Equip	Charlotte, NC	Change Request - Heavy Equipment Maintenance & Repair	\$55,000.00	Utilities Admin	Change request
5/21/2018				Change request - Recycling Services		Utilities Admin	Change request
5/23/2018		New Flyer Of America Inc		Bus Parts Blanket Order		WSTA - Admin & Maintenance	Blanket Order
5/24/2018		Wallace Farm Inc		Change Request - Yard Waste Processing	\$79,780.00	Utilities Admin	Change request
5/28/2018		Ideal Construction Corp		Construction Loan Agreement	\$55,440.00	Community Development	Grant
5/31/2018		Puraqua Products Inc		City Pools Chemical Accu-Tab Blue		Recreation Warehouse	Low bid
5/31/2018		Salvation Army -PO Box 1205	Winston-Salem, NC	5	\$96,814.00	Community Development	Grant
5/31/2018		AR General Contracting LLC		Grant Agreement - Emergency Forgivable	\$30,712.50	Community Development	Grant
5/31/2018		Zesto	Winston Salem, NC	Small Business Loan		Business Inclusion & Advancement	Grant
6/1/2018		Microsoft Corporation	Seattle, WA	Support Account Management	\$22,585.00	Information Systems	approved by City Manager
6/4/2018		NAPA Corp - Genuine Parts Comp	Winston-Salem, NC	Change Request - Parts Tools And Supplies		Fleet Services	Change request
6/6/2018	М	Jordan Consultants ASLA PA	Winston-Salem, NC	Professional Services	\$27,700.00	Business Inclusion&Advancement Utilities Admin	approved by City Manager
6/11/2018	WF	Southwestern Sales Company	Rogers, AK	Landfill Tarps	\$22,126.95	Utilities Admin	approved by City Manager

Fourth Quarter Fiscal	Year 2017-2018 Purchases	Approved between	\$20,000 and \$100,000

Date	M/WBE	Vendor	Vendor Address	Item Description	Dollar Amount	Department	Award Justification
6/12/2018		Carolina Envir Systems Inc	Kernersville, NC	Change Request - Parts	\$20,000.00	Fleet Services	Change request
6/12/2018		Benevate Inc	Atlanta, GA	Neighborly Software & Implementation Fees	\$34,200.00	Information Systems	Low bid
6/12/2018	WF	NWN Corporation	Greensboro, NC	VMWare Maintenance And Support Renewal	\$35,617.95	Information Systems	approved by City Manager
6/13/2018		Ramey Incorporated	Winston-Salem, NC	Bethania Water Line Abandonment	\$75,220.00	Utilities Admin	Low bid
6/13/2018	М	Jordan Consultants ASLA PA	Winston-Salem, NC	Professional Services	\$83,400.00	Business Inclusion&Advancement	approved by City Manager
6/14/2018		Lynch, Jimmy R & Sons Inc	Pilot Mountain, NC	Change Request - Concrete Asphalt Brick Crushing	\$85,000.00	Utilities Admin	Change request
6/14/2018		Nextbus Inc	Emeryville, CA	One Year Service Renewal	\$57,465.50	WSTA - Admin & Maintenance	approved by City Manager
6/18/2018		Evoqua Water Technologies	Waukesha, WI	Construction To Install H40ALT Circular Drive	\$70,000.00	Muddy Creek Wastewater Treatmt	approved by City Manager
6/19/2018		Piedmont Triad Film Commission	Winston-Salem, NC	Grant	\$32,310.00	Budget & Evaluation Office	Grant
6/19/2018		Stevens Fire Equipment Inc	Morganton, NC	Viking Life Saving Equipment Coats, Wash Bags	\$31,518.00	Fire - Administration	Council Approved
6/19/2018		Harrisons Workwear	Winston-Salem, NC	Winter Shirts & Blouses	\$68,688.00	Police and Fire	Term Extension
6/21/2018		Wake Forest Baptist Health	Winston-Salem, NC	2018 Biometric Screening	\$98,600.00	Human Resources	approved by City Manager
6/25/2018		Performance Cabling Tech Inc	Asheboro, NC	Fiber Optic Cable Maintenance	\$35,000.00	Transportation	Low bid
6/26/2018		May Heavy Equipment LLC	Lexington, NC	Excavator - Utilities C&M 6072	\$35,347.00	Fleet Services	Low bid
6/27/2018		NC League Of Municipalities	Raleigh, NC	1/3 Salary Study 2nd Half NCLM Springsted Sub	\$80,000.00	Human Resources	approved by City Manager
6/27/2018		US Tire Recycling	Concord, NC	Change Request - Scrap Tire Recycling Service	\$20,000.00	Utilities Admin	Change request
6/29/2018	WF			Demolition - Bid Package 2	\$53,267.00	Community Development	Low bid
6/29/2018		Hospitality Venture Mngt-Wire	Winston-Salem, NC	Employee Excellence Program Catering	\$28,174.18	Human Resources	approved by City Manager
				Total Dollars \$20,000 - \$100,000	\$3,760,222.65		

CityLink Dashboard Report April 2018

	<u>April</u>	<u>March</u>		<u>April</u>	<u>March</u>
Total # Inbound Calls Handled:	27,905	27,572	Web Requests:	422	411
Total # Service Requests Created:	34,271	33,650	CityLink 311:	4,591	4,264
Total # Outbound Calls Handled:	5,415	5,331	Chats:	88	76
Total # of Agents:	21	22	See Click Fix:	120	109
Average # of Calls Per Agent:	1,587	1,496			
Average Length Call Per Customer (Seconds):	234	238			
Average Hold Time Per Customer: (Seconds):	43	47			
Total Open Requests @ End of Month:	311	319			

Service Requests by Location	Created	Open	Service Requests by Department		
EAST General Inquiry-Ward Not Specified NORTH NORTHEAST NORTHWEST SOUTH SOUTHEAST SOUTHWEST UNINCORP WEST	2,874 12,210 2,330 2,826 1,764 2,032 2,426 1,747 4,685 1,377 34,271	40 9 33 40 40 26 26 27 45 25 311	CBD City Link City/County Utilities DOT Engineering Finance Human Resources Non City Service Other Planning Property & Facilities Management Public Safety Recreation & Parks Sanitation Unknown Total:	524 6,321 17,059 524 118 596 168 1,938 243 768 1,938 243 768 1,938 243 768 243 769 1,002 3,834 827 34,271	1.5% 18.4% 49.8% 1.5% 0.5% 0.5% 2.2% 0.5% 2.2% 0.5% 2.9% 11.2% 2.4% 100.0%

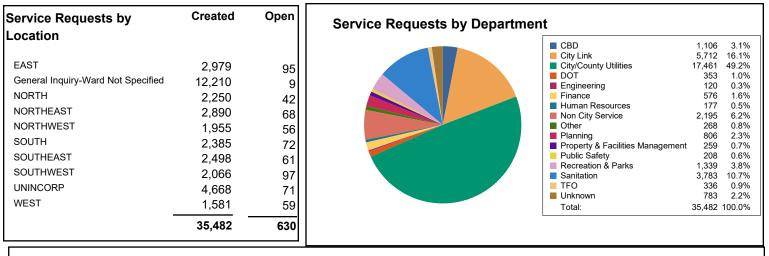
Number of Service Requests By Ward

	EAST	<u>NORTH</u>	NORTHEAST	NORTHWEST	<u>SOUTH</u>	<u>SOUTHEAST</u>	SOUTHWEST	<u>WEST</u>
CBD	97	65	110	40	63	88	40	15
City Link	38	21	34	26	23	23	33	16
City/County Utilities	2,076	1,582	1,923	1,016	1,488	1,860	1,213	896
DOT	56	32	38	64	44	32	46	31
Engineering	7	3	7	4	0	2	4	5
Finance	43	3	4	4	2	1	1	3
Human Resources	24	0	0	0	0	0	0	0
Other	8	6	9	8	10	6	8	3
Planning	10	1	2	2	0	2	0	4
Property & Facilities Management	13	14	6	13	8	12	13	8
Public Safety	0	1	1	2	1	3	4	0
Recreation & Parks	68	7	11	27	7	4	13	10
Sanitation	327	520	590	460	303	318	299	328
Unknown	107	75	91	98	83	75	73	58
- Ward Totals:	2,874	2,330	2,826	1,764	2,032	2,426	1,747	1,377

CityLink Dashboard Report

May 2018

	<u>May</u>	<u>April</u>		May	<u>April</u>
Total # Inbound Calls Handled:	28,452	27,905	Web Requests:	528	422
Total # Service Requests Created:	35,482	34,271	CityLink 311:	4,468	4,591
Total # Outbound Calls Handled:	7,610	5,415	Chats:	95	88
Total # of Agents:	22	21	See Click Fix:	157	120
Average # of Calls Per Agent:	1,639	1,587			
Average Length Call Per Customer (Seconds):	236	234			
Average Hold Time Per Customer: (Seconds):	53	43			
Total Open Requests @ End of Month:	630	311			

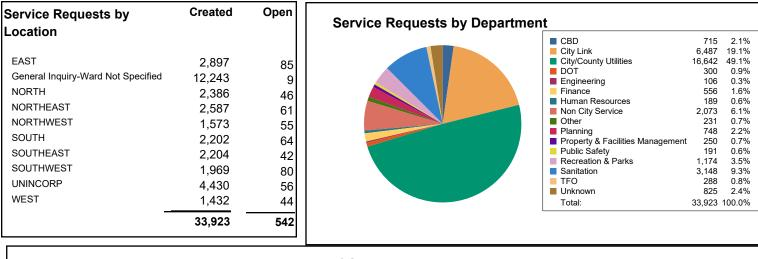


Number of Service Requests By Ward

	<u>EAST</u>	<u>NORTH</u>	NORTHEAST	NORTHWEST	<u>SOUTH</u>	SOUTHEAST	SOUTHWEST	<u>WEST</u>
CBD	152	158	227	104	140	147	117	49
City Link	83	26	60	36	51	46	45	33
City/County Utilities	1,958	1,607	1,970	1,194	1,688	1,852	1,345	934
DOT	73	13	21	28	18	8	16	9
Engineering	9	3	6	8	5	4	7	4
Finance	37	2	4	6	1	3	6	4
Human Resources	18	0	0	0	0	0	0	0
Other	13	8	11	1	7	4	6	1
Planning	4	0	1	1	2	0	7	0
Property & Facilities Management	27	19	23	17	12	8	18	13
Public Safety	3	0	0	1	1	1	1	0
Recreation & Parks	94	9	11	19	8	1	39	11
Sanitation	374	303	411	412	340	336	339	401
TFO	36	36	43	41	35	27	53	33
Unknown	98	66	102	87	77	61	67	89
Ward Totals:	2,979	2,250	2,890	1,955	2,385	2,498	2,066	1,581

CityLink Dashboard Report June 2018

June <u>May</u> June May Web Requests: 481 528 28,452 Total # Inbound Calls Handled: 27,336 Total # Service Requests Created: 33,923 35,482 CityLink 311: 4,314 4,468 Total # Outbound Calls Handled: 7,610 6,338 Chats: 95 95 22 See Click Fix: 127 Total # of Agents: 23 157 1,639 Average # of Calls Per Agent: 1,464 Average Length Call Per Customer (Seconds): 236 241 Average Hold Time Per Customer: (Seconds): 53 53 630 Total Open Requests @ End of Month: 542



Number of Service Requests By Ward

	<u>EAST</u>	<u>NORTH</u>	NORTHEAST	NORTHWEST	<u>SOUTH</u>	SOUTHEAST	SOUTHWEST	WEST
CBD	104	111	127	59	93	99	77	41
City Link	80	47	46	36	58	27	49	31
City/County Utilities	1,984	1,746	1,935	1,016	1,547	1,639	1,294	888
DOT	54	9	12	36	14	7	11	4
Engineering	10	5	9	5	5	6	2	4
Finance	55	1	3	3	3	2	3	2
Human Resources	24	0	0	0	0	0	1	0
Other	14	9	6	3	14	8	3	2
Planning	6	1	0	0	3	2	0	2
Property & Facilities Management	31	16	29	22	25	11	21	14
Public Safety	2	2	1	1	2	0	1	4
Recreation & Parks	123	8	12	15	9	12	62	13
Sanitation	266	351	295	277	315	300	327	324
TFO	29	21	37	22	42	28	26	28
Unknown	115	59	75	78	72	63	92	75
Ward Totals:	2,897	2,386	2,587	1,573	2,202	2,204	1,969	1,432

Quarterly HR Performance Report

Fourth Quarter FY2018

	<u>April</u>		M	ау	Ju	ne
	2018	<u>2017</u>	<u>2018</u>	2017	<u>218</u>	<u>2017</u>
Authorized positions (full time)	2,474	2,474	2,474	2,474	2,474	2,474
Position vacancies	188	246	209	241	215	258
Vacancy percentage	7.60%	9.97%	8.40%	9.74%	8.70%	10.43%
Number of positions posted	22	40	36	57	39	49
Number of applications processed	1,761	2,652	1,759	2,012	2,056	2,879
Applications processed per position	80	66.3	75	35.3	73	58.76
Number of retirements	10	4	2	6	3	6
Number of promotions	19	6	37	19	20	7
Separations_	January - J	<u> January - June, 2018</u>		lune, 2017		
Voluntary	47		70			
Involuntary	2	5	1	3		

New Hires					
Employee Name	Department	Job Title	Hire Month		
ABBEY, KEVIN L	POLICE SUPPORT SER	POLICE OFFICER TRAINEE	APR		
ARAYA, MAURICIO R	POLICE SUPPORT SER	POLICE OFFICER TRAINEE	APR		
BEAN, DARRELL M	SANITATION OPER	LABORER-SANITATION	APR		
CANTY, TEWAYNE A	PFM VEGETATION MGT	VEHICLE OPERATOR-PFM	APR		
CHEATHAM, MATTHEW G	PFM VEGETATION MGT	CREW COORDINATOR-PFM	APR		
COLLINS, BETHANY S	RECREATION CTRS	TOUR GUIDE - TEMP	APR		
DODD, KAITLIN E	RECREATION CTRS	TOUR GUIDE - TEMP	APR		
DUNLAP, ELIJAH J	PFM VEGETATION MGT	VEHICLE OPERATOR-PFM	APR		
EISERMAN, KATRINA N	POLICE SUPPORT SER	POLICE RECORDS SPECIALIST	APR		
GRIFFIN, LORRI D	CITY ATTORNEY	LEGAL ASSISTANT	APR		
HUTCHINS, REID W	TRANSPORTATION	SR ENGINEERING TECHNICIAN	APR		
LITTLE, CASEY L	PFM VEGETATION MGT	VEHICLE OPERATOR-PFM	APR		
MARSHALL, STUART H	RECREATION CTRS	TOUR GUIDE - TEMP	APR		
MATTHEWS, TERRANCE W	PFM CITY HALL MAINT	CUSTODIAL ASSISTANT	APR		
ORR, THOMAS L	SANITATION OPER	SANITATION EQUIP OPERATOR	APR		
PATTERSON, CHRISTINE H	RECREATION CTRS	TOUR GUIDE - TEMP	APR		
PRITCHARD, ADRIANA M	POLICE SUPPORT SER	POLICE OFFICER TRAINEE	APR		
ROBERSON, BETTY P	PFM CITY HALL MAINT	CUSTODIAL ASSISTANT	APR		
ROBERTS, BRIAN K	RECREATION CTRS	TOUR GUIDE - TEMP	APR		
ROSEBORO Jr, SAMUEL W	PFM CITY HALL MAINT	CUSTODIAL ASSISTANT	APR		
TAMER, MATTHEW B	RECREATION POOL	ASST AQUATICS SUPVR	APR		
TAYLOR, KEITH D	PFM VEGETATION MGT	VEHICLE OPERATOR-PFM	APR		
WALKER Jr, CHARLES E	RECREATION ADM	LABORER-RECREATION	APR		
WALLS, KAMEKO L	PFM CITY HALL MAINT	CUSTODIAL ASSISTANT	APR		
WILLIAMS, CHRISTOPHER A	PFM VEGETATION MGT	VEHICLE OPERATOR-PFM	APR		
ALLEN, BRITTANY L	RECREATION POOL	LIFEGUARD - TEMP	MAY		
ANGLIN, DARIUS J	RECREATION POOL	SWIM POOL COORDINATOR	MAY		
BRADDY, CANDACE A	RECREATION POOL	PLAYFIELD LEADER -TEMP	MAY		
BRADSHER, INDIA G	RECREATION POOL	PLAYFIELD LEADER -TEMP	MAY		
BRENDLE, LILLIAN V	RECREATION POOL	ASST SWIM POOL COORD	MAY		
BRENDLE, STELLA A	RECREATION POOL	LIFEGUARD - TEMP	MAY		
BUFF, IAN C	RECREATION POOL	LIFEGUARD - TEMP	MAY		
BUSSELL, NICHOLAS A	RECREATION POOL	LIFEGUARD - TEMP	MAY		
BUSSELL, RYAN A	RECREATION POOL	ASST SWIM POOL COORD	MAY		
CANDELORA, MARIAH S	RECREATION POOL	LIFEGUARD - TEMP	MAY		
CLELAND, CHRISTOPHER W	RECREATION POOL	SWIM POOL COORDINATOR	MAY		
CORNELL, DEMETRIOUS M	RECREATION POOL	PLAYFIELD LEADER -TEMP	MAY		
CREASON, CARLY R	RECREATION POOL	LIFEGUARD - TEMP	MAY		
CUDDY, MICHAEL G	POLICE SUPPORT SER	POLICE OFFICER TRAINEE	MAY		
DAVIS, SHYNKALIA J	POLICE SUPPORT SER	POLICE OFFICER TRAINEE	MAY		
DONADIO, BRIGITTA V	RECREATION POOL	LIFEGUARD - TEMP	MAY		
DOWELL, ANTHONY S	RECREATION POOL	PLAYFIELD LEADER -TEMP	MAY		
DURHAM Jr, STEVEN D	POLICE SUPPORT SER	POLICE OFFICER TRAINEE	MAY		
DURLING, THALIA A	RECREATION POOL	SWIM POOL COORDINATOR	MAY		
EDWARDS, WESTON C	RECREATION POOL	SWIM POOL COORDINATOR	MAY		

New Hires				
Employee Name	Department	Job Title	Hire Month	
EVANS, TYRIQ A	RECREATION CTRS	SENIOR LIFEGUARD -TEMP	MAY	
FISHER-TRINGALE, REBECCA	RECREATION POOL	LIFEGUARD - TEMP	MAY	
GARDNER, TRENTON J	RECREATION POOL	LIFEGUARD - TEMP	MAY	
GLASS, HOLLY D	RECREATION CTRS	PLAYFIELD LEADER -TEMP	MAY	
GLENNEY, BREANNA J	RECREATION POOL	LIFEGUARD - TEMP	MAY	
GRABS IV, OMNIE O	RECREATION POOL	LIFEGUARD - TEMP	MAY	
GRAHAM Jr, JAMES H	TRANSPORTATION	PLANNING DEV COORD	MAY	
GRAY, CALEB	POLICE SUPPORT SER	POLICE OFFICER TRAINEE	MAY	
GRAY, GAGE L	RECREATION POOL	LIFEGUARD - TEMP	MAY	
HALL, AMAYA C	RECREATION POOL	ASST SWIM POOL COORD	MAY	
HILL, JACKSON E	RECREATION POOL	SENIOR LIFEGUARD -TEMP	MAY	
HOFFMAN, JAMES J	PFM VEGETATION MGT	MED EQ OP-PFM	MAY	
JESTER, JANE W	RECREATION CTRS	PLAYFIELD LEADER -TEMP	MAY	
JOHNSON, CATHERINE G	RECREATION POOL	ASST SWIM POOL COORD	MAY	
JOHNSON, D'ANDRE M	RECREATION POOL	ASST SWIM POOL COORD	MAY	
KETCHUM, JESSECA E	UTILITIES WATER PLANTS	UTIL PLNT OP-WTRTRMT	MAY	
KNOWLES, HUNTER J	RECREATION POOL	LIFEGUARD - TEMP	MAY	
LAMBSON, ANGELA G	RECREATION CTRS	PLAYFIELD LEADER -TEMP	MAY	
MADIGAN, MICHAEL J	RECREATION POOL	ASST SWIM POOL COORD	MAY	
MAYHALL, KYLIE R	RECREATION POOL	LIFEGUARD - TEMP	MAY	
MCGOWAN, THERESA J	RECREATION POOL	LIFEGUARD - TEMP	MAY	
MORALES, JESSICA	RECREATION POOL	SWIM POOL COORDINATOR	MAY	
MUELLER, MATTHEW R	RECREATION POOL	ASST SWIM POOL COORD	MAY	
PEARSON, SARAH A	RECREATION POOL	SWIM POOL COORDINATOR	MAY	
PERSIANI, ANDREW B	RECREATION POOL	SWIM POOL COORDINATOR	MAY	
PULLIAM, CASSIDY L	RECREATION POOL	LIFEGUARD - TEMP	MAY	
REED, ERICA D	POLICE SUPPORT SER	POLICE OFFICER TRAINEE	MAY	
ROBINSON, CASEY N	UTILITIES WATER PLANTS	UTIL PLNT OP-WTRTRMT	MAY	
RUTHERFORD, MICHAEL N	RECREATION POOL	LIFEGUARD - TEMP	MAY	
SEARS, DELANEY M	RECREATION POOL	SENIOR LIFEGUARD -TEMP	MAY	
SEARS, WILLIAM J	RECREATION POOL	ASST SWIM POOL COORD	MAY	
SHEPHERD, MARIA E	RECREATION POOL	LIFEGUARD - TEMP	MAY	
SISK, JOSHUA C	RECREATION POOL	SENIOR LIFEGUARD -TEMP	MAY	
SYKES Jr, ERIC	RECREATION POOL	LIFEGUARD - TEMP	MAY	
TROTTER, AMBER M	RECREATION CTRS	SR RECREATION LEADER	MAY	
TRZECIAK, SEBASTIAN	POLICE SUPPORT SER	POLICE OFFICER TRAINEE	MAY	
TSCHORN, ANNA M	POLICE SUPPORT SER	P S COMMUNICATIONS OPERATOR	MAY	
WATTS, TAYLOR G	RECREATION POOL	LIFEGUARD - TEMP	MAY	
WELCH, SHANNA M	RECREATION POOL	ASST SWIM POOL COORD	MAY	
WIGGINS, MALCOLM L	RECREATION POOL	SENIOR LIFEGUARD -TEMP	MAY	
WOODS, DANIEL	RECREATION POOL	PLAYFIELD LEADER -TEMP	MAY	
YANCEY, GRETIA J	RECREATION POOL	LIFEGUARD - TEMP	MAY	
YANCEY, JAMES R	RECREATION POOL	LIFEGUARD - TEMP	MAY	
ZIGLAR, DONTRELL L	RECREATION POOL	PLAYFIELD LEADER -TEMP	MAY	
ADAMS Jr, CASSIUS L	RECREATION CTRS	PLAYFIELD LEADER -TEMP	JUNE	

New Hires				
Employee Name	Department	Job Title	Hire Month	
ANTAL, KEVIN A	POLICE SUPPORT SER	POLICE OFFICER TRAINEE	JUNE	
ARMSTRONG, DEANDRE J	POLICE SUPPORT SER	POLICE OFFICER TRAINEE	JUNE	
ASHLEY, WILLIAM J	RECREATION POOL	LIFEGUARD - TEMP	JUNE	
ATWATER, BRITTANY D	RECREATION CTRS	PLAYFIELD LEADER -TEMP	JUNE	
BARNES, ARIANA M	RECREATION CTRS	PLAYFIELD LEADER -TEMP	JUNE	
BARNES, TRAVIS D	RECREATION CTRS	PLAYFIELD LEADER -TEMP	JUNE	
BARR, ADAM J	RECREATION CTRS	PLAYFIELD LEADER -TEMP	JUNE	
BERNAL-BANOS, LUZ D	RECREATION POOL	PLAYFIELD LEADER -TEMP	JUNE	
BULLARD, BLESSING I	RECREATION CTRS	PLAYFIELD LEADER -TEMP	JUNE	
BURNS, RYAN C	POLICE SUPPORT SER	POLICE OFFICER TRAINEE	JUNE	
BUSH, LILLIAN F	RECREATION POOL	LIFEGUARD - TEMP	JUNE	
CARTER, IEISHA L	FINANCE ACCT & FIN REPT	SR FINANCIAL ANALYST	JUNE	
CAVANAUGH III, WILLIAM J	POLICE SUPPORT SER	POLICE OFFICER TRAINEE	JUNE	
CICERELLI, CHRISTOPHER J	POLICE SUPPORT SER	POLICE OFFICER TRAINEE	JUNE	
COOPER, MORGAN E	POLICE SUPPORT SER	POLICE OFFICER TRAINEE	JUNE	
CROALL, DANIEL E	POLICE SUPPORT SER	POLICE OFFICER TRAINEE	JUNE	
DAVIS, WILLIAM C	POLICE SUPPORT SER	POLICE OFFICER TRAINEE	JUNE	
EDWARDS, MATTHEW R	RECREATION CTRS	PLAYFIELD LEADER -TEMP	JUNE	
EVANOFSKI, MERCEDES A	POLICE SUPPORT SER	POLICE OFFICER TRAINEE	JUNE	
GAINEY, ANNEA-MARIE B	RECREATION CTRS	PLAYFIELD LEADER -TEMP	JUNE	
GIBBS, TERRENCE K	POLICE SUPPORT SER	POLICE OFFICER TRAINEE	JUNE	
GONZALEZ, JOHN S	POLICE SUPPORT SER	POLICE OFFICER TRAINEE	JUNE	
GRANT, THOMAS P	POLICE SUPPORT SER	POLICE OFFICER TRAINEE	JUNE	
GULLICK JR., NORRIS L	RECREATION CTRS	PLAYFIELD LEADER -TEMP	JUNE	
HAILE, TRAVIS A	POLICE SUPPORT SER	POLICE OFFICER TRAINEE	JUNE	
HAMBY, ANDREW C	POLICE SUPPORT SER	POLICE OFFICER TRAINEE	JUNE	
HARGRAVE, DERWIN D	MARKETING & COM	ADMINISTRATVE INTERN	JUNE	
HARPER, GREGORY A	RECREATION CTRS	PLAYFIELD LEADER -TEMP	JUNE	
HARTLEY, KYLE A	POLICE SUPPORT SER	POLICE OFFICER TRAINEE	JUNE	
HARTSFIELD, BYRON C	RECREATION CTRS	PLAYFIELD LEADER -TEMP	JUNE	
HARTWICH, ANNABELLE V	RECREATION POOL	LIFEGUARD - TEMP	JUNE	
HESTER, JACOB M	POLICE SUPPORT SER	POLICE OFFICER TRAINEE	JUNE	
HOLMES, KESHIA C	RECREATION CTRS	PLAYFIELD LEADER -TEMP	JUNE	
HOOKER, MASON L	POLICE SUPPORT SER	POLICE OFFICER TRAINEE	JUNE	
HOPWOOD, MICAH D	RECREATION POOL	LIFEGUARD - TEMP	JUNE	
JOHNSON Jr, RICKY V	RECREATION CTRS	PLAYFIELD LEADER -TEMP	JUNE	
KEENAN, CULIN R	POLICE SUPPORT SER	POLICE OFFICER TRAINEE	JUNE	
KIMSEY, KAITLIN H	RECREATION POOL	SWIM POOL COORDINATOR	JUNE	
LAMB, LANE N	POLICE SUPPORT SER	POLICE OFFICER TRAINEE	JUNE	
LANE, JOSHUA B	RECREATION CTRS	PLAYFIELD LEADER -TEMP	JUNE	
LARSON, CHERYL A	POLICE SUPPORT SER	POLICE OFFICER TRAINEE	JUNE	
LITTLE, JOSHUA R	POLICE SUPPORT SER	POLICE OFFICER TRAINEE	JUNE	
MABE, STEVEN J	POLICE SUPPORT SER	POLICE OFFICER TRAINEE	JUNE	
MAGER, GREGORY J	POLICE SUPPORT SER	POLICE OFFICER TRAINEE	JUNE	
MARTIN, JACQUELINE P	PFM VEGETATION MGT	VEHICLE OPERATOR	JUNE	

New Hires				
Employee Name	Department	Job Title	Hire Month	
MAST, MICHAEL C	POLICE SUPPORT SER	POLICE OFFICER TRAINEE	JUNE	
MCBRIDE, DAKOATA S	PFM VEGETATION MGT	VEHICLE OPERATOR	JUNE	
MCCORKLE, JOJUAN K	RECREATION CTRS	PLAYFIELD LEADER -TEMP	JUNE	
MCGRIFF, TRAVIS T	RECREATION CTRS	PLAYFIELD LEADER -TEMP	JUNE	
MEYER, CHRISTOPHER J	POLICE SUPPORT SER	POLICE OFFICER TRAINEE	JUNE	
MIHELICH, JACOB F	RECREATION CTRS	PLAYFIELD LEADER -TEMP	JUNE	
MILLER, AMBER B	POLICE SUPPORT SER	POLICE OFFICER TRAINEE	JUNE	
MITCHELL, ALEXANDRA M	RECREATION POOL	LIFEGUARD - TEMP	JUNE	
MUSSETTER, DAKOTA J	RECREATION POOL	SENIOR LIFEGUARD -TEMP	JUNE	
NAPPER, DE'QUAN J	RECREATION CTRS	PLAYFIELD LEADER -TEMP	JUNE	
NAPPER, DESTINY M	RECREATION CTRS	PLAYFIELD LEADER -TEMP	JUNE	
NAVERIA, JOSE G	POLICE SUPPORT SER	POLICE OFFICER TRAINEE	JUNE	
NOFZIGER, JESSICA A	RECREATION POOL	LIFEGUARD - TEMP	JUNE	
NOFZIGER, JOSHUA L	RECREATION POOL	LIFEGUARD - TEMP	JUNE	
PATRICK, MATTHEW J	POLICE SUPPORT SER	POLICE OFFICER TRAINEE	JUNE	
PENNYPACKER, ERIC C	POLICE SUPPORT SER	POLICE OFFICER TRAINEE	JUNE	
PRINGLE, WILLIAM L	RECREATION CTRS	PLAYFIELD LEADER -TEMP	JUNE	
RALSTON, JAMES R	MANAGEMENT SER	ADMINISTRATVE INTERN	JUNE	
RAYNOR, MAGNOLIA Z	RECREATION CTRS	PLAYFIELD LEADER -TEMP	JUNE	
ROQUE-ROSALES, DIANA V	POLICE SUPPORT SER	POLICE OFFICER TRAINEE	JUNE	
SANTULLI, SARA C	POLICE SUPPORT SER	POLICE OFFICER TRAINEE	JUNE	
SIMMONS, TRAVIS L	RECREATION CTRS	PLAYFIELD LEADER -TEMP	JUNE	
SMITH, BRIAN N	RECREATION CTRS	PLAYFIELD LEADER -TEMP	JUNE	
SPENCER, TAYLOR B	RECREATION POOL	LIFEGUARD - TEMP	JUNE	
STAFFORD, DYANNA T	RECREATION CTRS	PLAYFIELD LEADER -TEMP	JUNE	
TATE, ASHLEY B	RECREATION CTRS	PLAYFIELD LEADER -TEMP	JUNE	
VANN, BAILEY R	POLICE SUPPORT SER	POLICE OFFICER TRAINEE	JUNE	
WATERS, ASHLEY D	RECREATION CTRS	PLAYFIELD LEADER -TEMP	JUNE	
WHITE, JUSTIN C	POLICE SUPPORT SER	POLICE OFFICER TRAINEE	JUNE	
WOODS, TANAZIA A	RECREATION CTRS	RECREATION LEADER	JUNE	
WOOTEN, DANIELLE C	RECREATION CTRS	PLAYFIELD LEADER -TEMP	JUNE	
WRIGHT, KYLE A	RECREATION CTRS	PLAYFIELD LEADER -TEMP	JUNE	
YORK, ANITA M	POLICE SUPPORT SER	POLICE RECORDS SPECIALIST	JUNE	

Retirements					
Employee Name	Department	Job Title	Service Years	<u>Month</u>	
CARTER, MICHAEL R	SUPPORT SER	BACKGRND INVESTIGATR	20	APR	
CLOWERS JR., JOHN H	SANITATION OPER	SANITATION LABORER	10	APR	
GRINTON, KEVIN D	VEGETATION MGT	CREW COORDINATOR-PFM	9	APR	
JOHNSON, CHARLOTTE J	SUPPORT SER	SR OFFICE ASSISTANT	18	APR	
NEGRON II, ALBERT M	INVESTIGATIVE	POLICE OFFICER	16	APR	
OLIVER, WILLIAM S	FIELD SER BUREA	POLICE CORPORAL	23	APR	
PATTEN, DARLENE	VEGETATION MGT	MAINTENANCE WORKER	16	APR	
POLLARD, DAVID A	FIRE SUPPRESS	FIRE ENGINEER	23	APR	
SCALES, CHERYL D	SANITATION OPER	SANITATION SUPV	28	APR	
SIGMON, STEPHEN D	FIELD SER BUREA	POLICE SERGEANT	23.5	APR	
ANTHONY, DELRAY L	FIELD SER BUREA	POLICE LIEUTENANT	27	MAY	
WELBORN, KAREN C	SUPPORT SER	SR CRIME ANALYST	31	MAY	
DOUGLAS, DEBORAH A	VEGETATION MGT	MAINTNCE WRK-LNDSCPE	16.5	JUNE	

Separations				
Employee Name	Department	Job Title	Month	
ANDERSON, ALLYSON W	POLICE SUPPORT SER	FIREARMS & TM EXAMINER	APR	
BIER, ALEA N	POLICE FIELD SER BUREA	POLICE OFFICER	APR	
DUNLAP, ELIJAH J	PFM VEGETATION MGT	VEHICLE OPERATOR-PFM	APR	
FLOREZ, OLIVIA D	UTILITIES METER SHOP	METER READER	APR	
HAITH, FREDRICK D	TRANSPORT OPERA	PLANNING DEV COORD	APR	
MONROE, CHRISTOPHER J	POLICE SUPPORT SER	POLICE OFFICER TRAINEE	APR	
ORR, THOMAS L	SANITATION OPER	SANITATION EQUIP OP	APR	
RIDDLEBERGER, ZACHARY	RECRE GEN MAIN	PARKS MAINT SUPV	APR	
SAPP, DAPHNE W	POLICE SUPPORT SER	POLICE PROCESSING TECH	APR	
STEWART, CHRISTOPHER J	FIRE SUPPRESS	FIREFIGHTER	APR	
TOMPKINS, JAMES L	UTILITIES SEWER PLANTS	LIGHT EQ OP-SEWER	APR	
WOLFFE, JAMES S	COMM BUS DEVELO	SR REHAB CONST ADVISOR	APR	
AIKENS, MARCUS T	UTILITY C & M	MAINTNCE WKR-C&M	MAY	
BELL, RICHARD W	TRAFFIC FLD OPR	MED EQ OP-TRANSPRT	MAY	
BROWN, DALTON C	FIRE SUPPRESS	FIREFIGHTER TRAINEE	MAY	
CARTER III, CLARENCE W	ENGINEERING ADM	CONST INSPECTOR	MAY	
COLEMAN, CARL D	UTILITY C & M	MED EQ OP-C&M	MAY	
EVANS, EUGENE R	UTILITY C & M	CREW LEADER-C&M	MAY	
FETHERSON, GREGORY L	SANITATION OPER	SAN EQUIP OPER, SR	MAY	
GENTRY, MARK C	RECREATION CTRS	RECREATION LEADER	MAY	
GORDINEER, MICHAEL W	TRAFFIC FLD OPR	MED EQ OP-TRANSPRT	MAY	
HARDIN, WENDELL D	PFM PROP MGT ADMI	SUSTAINABILITY PRG MGR	MAY	
HARGROVE, WARREN E	SANITATION OPER	SANITATION EQUIP OP	MAY	
HARRIS, KALVIN C	PFM CITY HALL MAINT	CUSTODIAL ASSISTANT	MAY	
HAWKS, JEFFREY D	TRAFFIC FLD OPR	LIGHT EQ OP-TRANSPOR	MAY	
LEONARD, TOBIN S	TRAFFIC FLD OPR	MED EQ OP-TRANSPRT	MAY	
PATTERSON, CHRISTINE H	RECREATION CTRS	TOUR GUIDE - TEMP	MAY	
READER, BOBBY L	PFM CITY HALL MAINT	CUSTODIAL ASSISTANT	MAY	
RUNDIN, ASHLEY A	POLICE SUPPORT SER	FORNSC SVCS TECHNICN	MAY	
SCHUMAKER, JAMES L	RECREATION CTRS	SR RECREATION LEADER	MAY	
VANREED, AMANI L	INSPECTIONS ADM	CUSTOMER SVC CLERK	MAY	
WORKMAN, RICHARD E	POLICE INVESTIGATIVE	POLICE DETECTIVE	MAY	
WRIGHT, DAVID M	TRAFFIC FLD OPR	MED EQ OP-TRANSPRT	MAY	
ABBEY, KEVIN L	POLICE SUPPORT SER	POLICE OFFICER TRAINEE	JUNE	
BECK, JACOB D	UTILITY C & M	LIGHT EQ OP-C&M	JUNE	
DAVIS, SHYNKALIA J	POLICE SUPPORT SER	POLICE OFFICER TRAINEE	JUNE	
DAVIS, WILLIAM C	POLICE SUPPORT SER	POLICE OFFICER TRAINEE	JUNE	
DUNNO, CARLY H	SANITATION ADM	GIS ADMIN - SANITATION	JUNE	
FRELITZ, CHRISTINA M	HUMAN RESOURCES	HR ANALYST	JUNE	
GRANT, THOMAS P	POLICE SUPPORT SER	POLICE OFFICER TRAINEE	JUNE	
HAMBY, ANDREW C	POLICE SUPPORT SER	POLICE OFFICER TRAINEE	JUNE	
HUDSON-SORRELL, SARAH	RECREATION ADM	ACCOUNTING CLERK	JUNE	
JOHNSON, APRIL M	PLANNING	PROJECT PLANNER	JUNE	
JOHNSON, SCHYLER T	POLICE FIELD SER BUREA	POLICE OFFICER	JUNE	
JONES III, ALFRED T	FIRE SUPPRESS	FIREFIGHTER	JUNE	

<u>Separations</u>					
Employee Name	Department_	Job Title	<u>Month</u>		
LEONARD, ADAM C	MARKETING & COM	VIDEO PRODUCTIONS SPEC	JUNE		
MACK, WESLEY R	UTILITY C & M	CREW LEADER-C&M	JUNE		
MASSARO, NICHOLAS P	POLICE FIELD SER BUREA	POLICE OFFICER	JUNE		
NAVERIA, JOSE G	POLICE SUPPORT SER	POLICE OFFICER TRAINEE	JUNE		
OLIVO, WALESKA	CITY LINK	CUST CONTACT SVC REP	JUNE		
PETERSON, OMARI K	FIRE SUPPRESS	FIREFIGHTER	JUNE		
PETTIFORD, DERRICK U	PFM CITY HALL MAINT	CUSTODIAN	JUNE		

Promotions					
Employee	Department	Job Title	Month		
BRADSHAW, TAMRA R	COMM ASSISTANCE	COMM ASSIST LIAISON	APR		
DAVILA SR., MARCO A	POLICE FIELD SER BUREA	POLICE CORPORAL	APR		
FELLAND, IAN M	FIRE SUPPRESS	FIREFIGHTER	APR		
GOLKIEWICZ, JASON D	FIRE SUPPRESS	FIREFIGHTER	APR		
GORDON, TORRIAN V	FIRE SUPPRESS	FIREFIGHTER	APR		
HEDGES, DAVID H	FIRE SUPPRESS	FIREFIGHTER	APR		
JOHNSON, STEVEN S	FIRE SUPPRESS	FIREFIGHTER	APR		
LADD, TIFFANY A	ENGINEERING ADM	ENGINEERING TECH	APR		
LANGDON, SAMUEL L	POLICE FIELD SER BUREA	POLICE SERGEANT	APR		
MARSO, CHRISTOPHER A	FIRE SUPPRESS	FIREFIGHTER	APR		
MCPHATTER, TONYA H	CITY SECRETARY	SR ADM COUNCIL CLK	APR		
MOSER, LEE A	FIRE SUPPRESS	FIREFIGHTER	APR		
MUNOZ, CESAR P	FIRE SUPPRESS	FIREFIGHTER	APR		
PATINO, YADIRA E	FIRE SUPPRESS	FIREFIGHTER	APR		
ROBERTS, GARRETT C	FIRE SUPPRESS	FIREFIGHTER	APR		
TAYLOR II, VICTOR M	FIRE SUPPRESS	FIREFIGHTER	APR		
VENABLE, CALVIN R	NSPECTIONS CON	ELECTRICAL INSPECTOR	APR		
VONCANNON, GREGORY	UTILITY C & M	UTIL OPS SPEC-C&M	APR		
WATSON, JACOB T	FIRE SUPPRESS	FIREFIGHTER	APR		
WOODBERRY, WILLIS D	RECREATION CTRS	CREW LEADER-REC	APR		
ABRAMS, AARON M	POLICE FIELD SER BUREA	POLICE OFFICER	MAY		
ALLRED, LUCAS C	POLICE FIELD SER BUREA	POLICE OFFICER	MAY		
BOLEN, BRYCE D	POLICE FIELD SER BUREA	POLICE OFFICER	MAY		
BROWN, LAUREN M	POLICE FIELD SER BUREA	POLICE OFFICER	MAY		
FERRELL, NICHOLAS C	POLICE FIELD SER BUREA	POLICE OFFICER	MAY		
FISHER, CHRISTOPHER D	POLICE FIELD SER BUREA	POLICE OFFICER	MAY		
FRANKLAND, LOGAN K	POLICE FIELD SER BUREA	POLICE OFFICER	MAY		
GEOGHEGAN, PATRICK D	POLICE FIELD SER BUREA	POLICE OFFICER	MAY		
HARPER, TIM D	PFM FLEET MAINT	TEAM LEADER	MAY		
HAYNES, CONNOR R	POLICE FIELD SER BUREA	POLICE OFFICER	MAY		
HESTER, ALEX W	POLICE FIELD SER BUREA	POLICE OFFICER	MAY		
HIATT, JACOB T	POLICE SUPPORT SER	POLICE OFFICER	MAY		
INMAN Jr, SHANNON W	POLICE FIELD SER BUREA	POLICE OFFICER	MAY		
JOHNSON, WILLIAM G	POLICE FIELD SER BUREA	POLICE OFFICER	MAY		
KESLER, BRIAN G	POLICE FIELD SER BUREA	POLICE OFFICER	MAY		
KLEIN, EVAN L	POLICE FIELD SER BUREA	POLICE OFFICER	MAY		
KLOS, JASON R	POLICE FIELD SER BUREA	POLICE OFFICER	MAY		
LANCASTER, JOSHUA C	POLICE FIELD SER BUREA	POLICE OFFICER	MAY		
MANNING, LUCAS C	POLICE FIELD SER BUREA	POLICE OFFICER	MAY		
MINTZ, JOHNATHAN D	POLICE FIELD SER BUREA	POLICE OFFICER	MAY		
PACE, SETH A	POLICE FIELD SER BUREA	POLICE OFFICER	MAY		
PENDER, DARIEN D	POLICE FIELD SER BUREA	POLICE OFFICER	MAY		
PETTET, CALEB N	POLICE FIELD SER BUREA	POLICE OFFICER	MAY		
PRISK, JONATHON H	POLICE FIELD SER BUREA	POLICE OFFICER	MAY		
ROCHELLE, MATTHEW D	POLICE FIELD SER BUREA	POLICE OFFICER	MAY		

Promotions				
Employee	Department	Job Title	Month	
SCHAEFER, BRADLEY S	POLICE FIELD SER BUREA	POLICE OFFICER	MAY	
SEREIKA, ALEX J	POLICE FIELD SER BUREA	POLICE OFFICER	MAY	
SMITH, ALEXANDER B	POLICE FIELD SER BUREA	POLICE OFFICER	MAY	
SOMERVILLE, TANNER J	POLICE FIELD SER BUREA	POLICE OFFICER	MAY	
STIDHAM, JESSE D	POLICE FIELD SER BUREA	POLICE OFFICER	MAY	
TAYLOR, JUSTIN B	PFM VEGETATION MGT	MED EQ OP-PFM	MAY	
TEAGUE, JACOB G	POLICE FIELD SER BUREA	POLICE OFFICER	MAY	
TEMAS, JENNIFER C	POLICE FIELD SER BUREA	POLICE OFFICER	MAY	
TEW, MARY E	CITY SECRETARY	DEPUTY CITY SECRETRY	MAY	
TUCKER, CURTIS R	POLICE FIELD SER BUREA	POLICE OFFICER	MAY	
WALKER IV, WILLIAM J	POLICE FIELD SER BUREA	POLICE OFFICER	MAY	
WRIGHT, SHAKILYA L	CITY LINK	CUST CONTACT SVC REP	MAY	
BAILIFF, WALTER B	COMM BUS DEVELO	SENIOR PROJECT SUPER	JUNE	
BRENDLE, LILLIAN V	RECREATION POOL	ASST SWIM POOL COORD	JUNE	
BROWN, OLA A	COMM BUS DEVELO	HOUSING INSPECTR SUP	JUNE	
CAMPBELL, JOHNITA C	SANITATION ADM	ASST SANITATION DIR	JUNE	
DOSS, JOSEPH S	POLICE FIELD SER BUREA	POLICE LIEUTENANT	JUNE	
EVANS, TYRIQ A	RECREATION CTRS	SENIOR LIFEGUARD -TEMP	JUNE	
HANKS, TIMOTHY S	POLICE FIELD SER BUREA	POLICE CORPORAL	JUNE	
HARRIS, TIFFANY N	COMM BUS DEVELO	SR ADMIN ASST	JUNE	
HARVEY, COREY D	SANITATION OPER	SAN EQUIP OPER, SR	JUNE	
JOHNSON, CATHERINE G	RECREATION POOL	ASST SWIM POOL COORD	JUNE	
JOHNSON, ERIKA R	COMM BUS DEVELO	SR OFFICE ASSISTANT	JUNE	
OLIVO, CHARLES D	POLICE FIELD SER BUREA	POLICE SERGEANT	JUNE	
PERSIANI, ANDREW B	RECREATION POOL	SWIM POOL COORDINATOR	JUNE	
SAUNDERS JR., MICHAEL	TRANSPORT OPERA	SR TRAFFIC SGNL TECH	JUNE	
SHOOKMAN JR., WILLIAM	UTILITY C & M	UTIL CUST SVC MGR	JUNE	
SLOAN Jr, TIMOTHY D	FIRE SUPPRESS	FIRE ENGINEER	JUNE	
SMITH, MICHAEL F	POLICE SUPPORT SER	POLICE OFFICER TRAINEE	JUNE	
STORY III, JAMES C	NSPECTIONS CON	PLANS EXAMINER	JUNE	
STRATTON, ELIZABETH M	UTILITIES WATER PLANTS	SR OFFICE ASSISTANT	JUNE	
WHITE, TIFFANY N	PLANNING	PROJECT PLANNER	JUNE	



Economic Vitality and Diversity

ID	Work Item	Assignee 1	Assignee 2	Due Date	Status
1496	Report on options for reinstituting workforce develop program	Evan Raleigh ment		October 2017	Delayed
1649	Annex HVAC improvements	Robert Mulhearn		October 2017	Completed
1497	Merge the City's current Youth Build and Successful Outcomes After Release (SOAR) programs.	Evan Raleigh		December 2017	Completed
1498	Work with Piedmont Triad Regional Council to provid report on Northwest Piedmont Workforce Developme Board's activities and outcomes.		Derwick Paige	December 2017	Completed
1647	Development of a sponsorship program for the Winston-Salem Fairgrounds and Annex facilities	Robert Mulhearn		January 2018	Completed
1499	Convene a meeting with the Winston-Salem Chambe Commerce, Winston-Salem/Forsyth County School Board, and local universities and colleges.	Evan Raleigh er of		February 2018	Completed
1648	Evaluate Farmers Market improvements	Robert Mulhearn		March 2018	Completed
1453		Ben Rowe		April 2018	Completed

	Management Agreement to reflect current practices				
1500	Identify parcels for potential development.	Evan Raleigh	Paul Norby	May 2018	Canceled
1501	Identify funding for a land banking initiative.	Evan Raleigh	Patrice Toney	May 2018	Canceled
1502	Present land banking concept to City Council.	Evan Raleigh		May 2018	Canceled
1454	Continue to work towards the sale of Bowman Gray Stadium to WSSU	Ben Rowe		June 2018	Ongoing
1481	Coordinate meeting with Winston-Salem Business Ir Winston-Salem Chamber of Commerce, Downtown Winston-Salem Partnership, and Wake Forest Innov Quarter to discuss gaps in current policies regarding non-capital investments and other revisions	vation		June 2018	Completed
1482	Evaluate policy for economic development projects based upon median salary instead of average salary	Derwick Paige		June 2018	Completed
1483	Present recommendations to City Council regarding policies related to non-capital investments and other revisions			June 2018	Canceled
1484	If approved, promote new economic development por related to non-capital investments and other revision			June 2018	Canceled
1485	Research feasibility of regional industrial park development	Derwick Paige		June 2018	Completed
1486	Identify and enhance economic development opportunities with Piedmont Triad Regional Council Piedmont Triad Partnership	Derwick Paige and		June 2018	Completed

Draft a new Benton Convention Center Qualified

1487	Derwick Paige		June 2018	Completed
	Expand efforts to promote aviation industry in the Piedmont Triad area			
1488	Derwick Paige Work with regional economic development organizations to identify opportunities for regional economic development		June 2018	Completed
1489	Derwick Paige Support and provide staff assistance as appropriate for infrastructure needs and business marketing strategies		June 2018	Completed
1490	Derwick Paige Oversee economic development projects		June 2018	Completed
1503	Evan Raleigh Assist Downtown Winston-Salem Partnership with retail and commercial recruitment efforts.	Derwick Paige	June 2018	Completed
1507	Evan Raleigh Develop partnerships to promote entrepreneurship and the creative economy.		June 2018	Completed
1508	Evan Raleigh Continue efforts to develop Brookwood Business Park at the Smith Reynolds Airport.	Derwick Paige	June 2018	Completed
1509	Evan Raleigh Identify partnerships with local workforce development agencies.	Derwick Paige	June 2018	Completed
1510	Evan Raleigh Report on best practices for recruiting small businesses.		June 2018	Completed
1511	Evan Raleigh Evaluate policies and procedures related to small businesses.		June 2018	Completed
1512	Evan Raleigh Report on status of existing local efforts to create maker or incubator spaces	Derwick Paige	June 2018	Completed

1513	Develop a new marketing strategy for small business	Evan Raleigh		June 2018	Completed
	assistance programs.				
1520	Provide regular updates on Whitaker Park developme	Greg Turner ent.	Derwick Paige	June 2018	Completed
1600	Infill development design standards report—possible UDO amendment	Paul Norby		June 2018	Completed
1601	Give priority assistance for zoning, permitting, plan review, inspections, and other City development revie functions to Whitaker Park projects	Paul Norby	Derwick Paige	June 2018	Completed
1630	Continue implementation of RUCA Phase II and Phase projects	Evan Raleigh se III	Ken Millett	June 2018	Completed
1650	Develop a Winston-Salem Fairgrounds Operation Ma	Robert Mulhearn nual		June 2018	Completed
1707	Implement a pilot site(s) for a student information technology internship program for City WinstonNet la	Tom Kureczka bs.	Derwick Paige	June 2018	Completed
1514	Complete and present revisions to M/WBE program guidelines	Evan Raleigh		December 2018	Completed
1515	Draft proposal for M/WBE contract-based lending program	Evan Raleigh		December 2018	On Hold
1516	Recommend policy raising non-competitive spending threshold to \$30,000	Evan Raleigh		December 2018	On Hold

Healthy Environment

ID	Work Item	Assignee 1	Assignee 2	Due Date	Status
1552	Complete private property drainage reports for Cass Street and 1401 N. Main Street for City Council	Keith Huff ell		August 2017	Completed
1521	Recommend ordinance revisions for recycling conta accommodations at new commercial developments	Greg Turner iner		September 2017	Completed
1553	Start construction on the Lockland Park infrastructur improvement project	Keith Huff e		September 2017	Completed
1554	Complete and submit the City's NPDES annual repo	Keith Huff ort to		October 2017	Completed
1450	Draft an ordinance for consideration by City council mandate business recycling	Angela Carmon to	Johnnie Taylor	November 2017	Completed
1470	Issue NTP for South Mill Creek Outfall project	Courtney Driver		November 2017	Completed
1522	Revise City policies to require recycling stations as pof site plan approvals.	Greg Turner part	Johnnie Taylor	November 2017	Completed
1544	Consider the use of an availability fee for business a multi-family recycling.	Johnnie Taylor and		November 2017	Completed
1555	Complete riser structure modification construction at Central District stormwater management facility	Keith Huff		November 2017	Completed
1471		Courtney Driver		January 2018	Completed

	Begin Maximo upgrades for Water and Wastewater facilities		
1558	Keith Huff Start updates on the Upper Mill Creek watershed master planning document	February 2018	Completed
1559	Keith Huff Conduct follow-up methane monitoring of properties around Bowman Gray Stadium to determine effectiveness of methane remediation systems	March 2018	Completed
1556	Keith Huff Complete NPDES stormwater program gap analysis for all permit sections	April 2018	Completed
1557	Keith Huff Bennett Drive and Commonwealth Drive infrastructure repair projects consultant RFQ and selection	April 2018	Completed
1560	Keith Huff Obtain right-of-entry and complete environmental study at the Clemmons Gun Range	April 2018	Completed
1472	Courtney Driver Evaluate the HHW contract and analyze alternatives to increase efficiency of the program	May 2018	Completed
1473	Courtney Driver Complete Linville Springs Lift Station Relocation design	May 2018	Completed
1561	Keith Huff Complete design and obtain permits for the Washington Park stream restoration and dog park pollutant reduction project	May 2018	Completed
1474	Courtney Driver Complete Level 2 design for Neilson WTP Modernization project	June 2018	Completed
1475	Courtney Driver Complete 90% design for South Fork Interceptor #3	June 2018	Completed

1476		Courtney Driver		June 2018	Completed
	Complete a strategic communication plan for the Utili	ties			
1477		Courtney Driver		June 2018	Completed
	Successful completion of Collection System Improvement Program (CSIP) Year 2	,			
1478		Courtney Driver		June 2018	Completed
	Complete the next level of analysis on the alternative cover pilot project	-			
1523		Greg Turner		June 2018	Completed
	Research best practices and policies in other	·			
	jurisdictions that have transit-oriented development				
	incentives and green incentives for construction proje	cts.			
1563		Keith Huff		June 2018	Completed
	Complete designs, obtain permits and start constructi	on			• • • • • • • • • • • • • • • • • • • •
	on the Spring Park infrastructure improvement projec				
1564		Keith Huff		June 2018	Completed
	Coordinate with Inactive Hazardous Site Branch (IHS	B)			
	on remediation activities for the 28th Street groundwa	,			
	pollution plume				
1718		Toneq McCullough	Paul Norby	June 2018	Completed
	Provide additional study of parking requirements for transit development.		,		

Livable Neighborhoods

ID	Work Item	Assignee 1	Assignee 2	Due Date	Status
1651	Complete Sedge Garden Spray Ground	Robert Prestwood		August 2017	Completed
1652	Complete Rupert Bell Spray Ground	Robert Prestwood		August 2017	Completed
1653	Award construction contract for Winston Lake Golf Course cart paths	Robert Prestwood		September 2017	Completed
1654	Complete construction of Quarry Park	Robert Prestwood		September 2017	Completed
1783	Initiate quarterly meetings with Winston Lake patrons/golfers group	William Royston		September 2017	Completed
1784	Develop communications plan to share information across the recreation department	William Royston		September 2017	Completed
1534	Complete tennis court resurfacing (Ardmore)	lan Huffman	William Royston	October 2017	Completed
1631	Develop strategies to ensure compliance with all fun source requirements (CDBG, HOME, Bond, etc.)	Marla Newman ding		October 2017	Completed
1455	Report on SNAP/EBT usage at the Fairgrounds Farr Market	Ben Rowe ners	Eddie McNeal	November 2017	Completed
1785	Initiate Training Development/Team Building Prograr the senior staff of the recreation department	William Royston n for		November 2017	Completed

1517	Report on Liberty Street Vendors Market activity.	Evan Raleigh	Eddie McNeal	December 2017	Completed
1602	UDO amendment allowing multifamily residential by r in addition non-residential zoning districts	Paul Norby right		December 2017	Completed
1632	Ensure successful start-up of the FY 17-18 Youth Bu Grant, if awarded or continue working with eligible participants via the former Construction Training Proc			December 2017	Completed
1658	Award construction contract for the North Ward Park	Robert Prestwood		December 2017	Completed
1659	Award construction contract for Kimberley Park	Robert Prestwood		December 2017	Completed
1772	Work with the Community and Business Developmer Department to provide subject matter expertise in fair housing for the City's Affirmatively Furthering Fair Housing Report and present the to City Council		Ritchie Brooks	December 2017	Completed
1786	Complete Corpening Plaza to allow fountain usage	William Royston	Derwick Paige	December 2017	Completed
1787	Complete master plan for Hobby Park	William Royston		December 2017	Completed
1788	Complete business plans for community centers	William Royston		December 2017	Completed
1456	Complete the City's engagements with the What Wor Cities initiative	Ben Rowe rks		January 2018	Completed
1491	Hire new Community Development Director	Derwick Paige		January 2018	Completed
1603	Report on potential Historic Landmark sites in centra city	Paul Norby I		January 2018	Completed

1656	Award construction contract for Miller Park	Robert Prestwood		January 2018	Completed
1660	Complete Salem Lake Marina	Robert Prestwood		January 2018	Completed
1781	Continue MLK Helping Hands program for city emplo community engagement.	Wanda Allen-Abraha yee		January 2018	Completed
1524	Present results of due diligence work on Lucia Site Library to City Council	Greg Turner		March 2018	Completed
1633	Complete the first phase of the Ansonia, Manchester Machine St. Area Improvement Project	Marla Newman ,		March 2018	Completed
1634	Complete the Lake Park Development assessment a present recommendations to the City Council	Marla Newman nd		March 2018	Completed
1635	Continue to assist the City Attorney's Office on draftir a code amendment to address mold	Marla Newman Ig		March 2018	Completed
1657	Award construction contract for Hanes Park	Robert Prestwood		March 2018	Completed
1636	Sponsor the annual Neighborhood Association meeting	Marla Newman ng		April 2018	Completed
1655	Complete Winston Lake Golf Course Comfort Station	Robert Prestwood		April 2018	Completed
1661	Complete Polo Spray Ground	Robert Prestwood	William Royston	April 2018	Completed
1662	Complete Mineral Springs Spray Ground	Robert Prestwood	William Royston	April 2018	Completed
1663	Award construction contract for 2nd Street Park	Robert Prestwood		April 2018	Completed

1773	Explore engagement of additional community partne	Wanda Allen-Abraha ers in	April 2018	Completed
1774	the Affordable and Fair Housing Summit. Continue the Fair Housing Media Campaign to incre public awareness regarding fair housing laws.	Wanda Allen-Abraha ase	April 2018	Completed
1792	Complete Reynolds Park Golf Course Cart Path Improvements	William Royston	April 2018	Completed
1604	West Suburban Area Plan update completion	Paul Norby	May 2018	Completed
1605	Install 2 new historic markers	Paul Norby	May 2018	Completed
1793	Bring at least 5 additional recreation centers online u E-Trak to process payments for rentals	William Royston using	May 2018	Completed
1457	Increase contribution of occupancy tax revenues to t Public Art Fund	Ben Rowe the	June 2018	Completed
1519	Explore partnerships with local organizations to prov public education and marketing of food banks, pantr and community gardens to minimize duplication of services.		June 2018	Completed
1525	Present a public art set aside policy for City construc projects.	Greg Turner ction	June 2018	Completed
1545	Report on the feasibility to allow residents the opportunity to get a weekly brush collection service l calling in the location and paying a fee for the extra service	Johnnie Taylor by	June 2018	Completed
1665		Robert Prestwood	June 2018	Canceled

	Course bunkers			
1666	Award construction contract for Happy Hills Park	Robert Prestwood	June 2018	On Schedule
1775	Work with the Marketing and Communications Department to expand marketing efforts for Human Relations department events and programs.	Wanda Allen-Abraha	June 2018	Completed
1776	Explore potential partnerships with the LGBTQIA community for community/fair housing outreach.	Wanda Allen-Abraha	June 2018	Completed
1777	Provide an update to the City Council on the Winston-Salem Building Integrated Communities Pipeline.	Wanda Allen-Abraha	June 2018	Completed
1778	Continue leading the Youth Advisory Council on a community service leadership project	Wanda Allen-Abraha	June 2018	Completed
1779	Continue leading the College Advisory Board on a community service leadership project.	Wanda Allen-Abraha	June 2018	Completed
1780	Develop digital community resource center to enhan communications and promote civic participation.	Wanda Allen-Abraha Tom Kureczka ce	June 2018	Completed
1794	Complete master plan for Washington Park	William Royston	June 2018	Completed
1790	Complete master plan for Long Creek Golf Course	William Royston	August 2018	On Schedule
1518	Consider requests for reuse of City lots for urban farming, community gardens, and orchards.	Marla Newman	September 2018	Ongoing
1664	Complete Parkland Swimming Pool/Spray Ground	Robert Prestwood	September 2018	On Schedule

1637	Evaluate implementation of affordable housing study	Marla Newman		October 2018	Ongoing
	recommendations				
1640		Marla Newman		October 2018	Ongoing
	Evaluate and make recommendations for expansion on the In Rem Repair Program	of			
1641		Marla Newman		November 2018	Ongoing
	Present report on Transforming Urban Residential Neighborhoods (TURN) Program, including program modifications				
1791		William Royston		November 2018	On Schedule
	Undertake a comprehensive review of Parks and Recreation infrastructure needs and make recommendations for improvements.				
1606		Paul Norby	William Royston	December 2018	On Schedule
	Assist City/County Planning with Parks/Open Space Master Plan Update				
1644		Marla Newman		December 2018	Ongoing
	Complete an assessment of department division's and initiate changes to ensure successful administration o programs (Housing Rehabilitation, Code Enforcement Community Services)	f			
1667		Robert Prestwood		December 2018	Completed
	Complete Winston Lake Aquatic Center				
1642	Continue implementation of FY 16-18 CBD Bond Projects.	Marla Newman		March 2019	Ongoing
1639		Marla Newman		April 2019	Ongoing
	Evaluate best practices in concentrated blight reduction efforts			- p	
1638		Marla Newman		April 2019	On Hold
	Incorporate recommendations from the housing study onto the Consolidated Housing and Community Development Plan				

1643	Marla Newman	June 2019	Ongoing
	Complete all appropriate actions relating to the demolition of properties approved by City Council in FY 16-17.		
1645	Marla Newman	June 2019	Ongoing
	Provide assistance with development projects (Lake Side, Ujima, New Hope Manor, and others)		

Quality Transportation

ID	Work Item	Assignee 1	Assignee 2	Due Date	Status
1720	Provide quarterly reports analyzing transit ridership b route.	Toneq McCullough by		September 2017	Completed
1721	Complete Bond Concrete Base Street Repair Project	Toneq McCullough		September 2017	Completed
1671	Submit plans to NCDOT for review for Miller Street Sidewalk	Robert Prestwood		October 2017	Completed
1719	Bring the plan for conversion of First, Second, Main, Liberty Streets to Council for approval. Include desig aspects for enhanced traffic calming measures and additional on-street parking.			October 2017	Completed
1722	Implement Free Bus Pass Program	Toneq McCullough		October 2017	Completed
1670	Submit 75% plans to NCDOT on Piedmont Regional Greenway	Robert Prestwood		November 2017	Completed
1725	Complete the Hinshaw Avenue Traffic Calming Proje	Toneq McCullough ct		November 2017	Completed
1526	Evaluate potential of moving street sweeping operation in-house	Greg Turner ons		December 2017	Completed
1673	Complete wetland delineation and subsurface investigation for Brushy Fork Greenway	Robert Prestwood		December 2017	Completed
1728	Award Retaining Wall Repair project	Toneq McCullough		December 2017	Completed

1760	Toneq McCullough Award contract for Old Salem Infrastructure project	December 2017	Completed
1674	Robert Prestwood Complete Ebert Road Sidewalk	January 2018	Completed
1677	Robert Prestwood Complete Hollyrood Street Sidewalk	January 2018	Completed
1678	Robert Prestwood Provide a status update to City Council on Union Station as a multi-modal transit facility.	January 2018	Completed
1723	Toneq McCullough Provide a report benchmarking the City's resurfacing level against peer cities. Include an evaluation of revenue options to increase street resurfacing schedule.	January 2018	Completed
1727	Toneq McCullough Report on Sidewalk Program	January 2018	Completed
1730	Toneq McCullough Present projects for consideration from the Biennial Call for Projects	January 2018	Completed
1731	Toneq McCullough Complete Hearthside Sidewalk Construction project	January 2018	Completed
1732	Toneq McCullough Implement Expanded Bus Routes	January 2018	Completed
1733	Toneq McCullough Provide a report on increased coordination efforts with Piedmont Area Regional Transit Authority.	January 2018	Completed
1679	Robert Prestwood Complete Muddy Creek Greenway Trailhead	March 2018	Completed
1734	Toneq McCullough Make Project recommendations to City Council from the Downtown Parking Study	March 2018	Completed
1735	Toneq McCullough Purchase Replacement Pay Stations	March 2018	Completed

1736	Development of Evaluation Criteria for WSTA Operati	Toneq McCullough	March 2018	Completed
1591	Identify additional revenue sources for pedestrian transportation Capital improvements	Patrice Toney	April 2018	Completed
1672	Complete WFIQ Rails to Trails	Robert Prestwood	April 2018	Completed
1675	Complete Bethabara Road Sidewalk	Robert Prestwood	April 2018	Completed
1676	Complete Ardmore Road Sidewalk	Robert Prestwood	April 2018	Completed
1739	Provide connectivity and safety analysis of future pedestrian transportation improvements including bot sidewalks and greenways.	Toneq McCullough	April 2018	Completed
1527	Award construction contract for Meadowlark Drive widening	Greg Turner	June 2018	Ongoing
1680	Send out RFQ for artist for MLK Jr. Streetscape	Robert Prestwood	June 2018	Delayed
1681	Complete Reynolds Park Road bridge replacements	Robert Prestwood	June 2018	Completed
1740	Work with Greenbrier Farm on their traffic calming petition	Toneq McCullough	June 2018	Ongoing
1741	Work with Robinhhood Road Traffic Calming Task Fo	Toneq McCullough rce	June 2018	Completed
1743	Coordinate on Bike Month Activities	Toneq McCullough	June 2018	Completed
1744	Complete Walk and Roll Event	Toneq McCullough	June 2018	Completed

1745	Add Traffic Camera images to TV 13 and City Websit	Toneq McCullough e	Eddie McNeal	June 2018	Completed
1747	Coordinate with Marketing and Communications Complete W. First Street Bridge Repair	Toneq McCullough		June 2018	Completed
1748	Evaluate the viability and potential revenue generated allowing advertising on bus shelters	Toneq McCullough d by	Angela Carmon	June 2018	Completed
1749	Award contract for bicycle and pedestrian project on s Street and Old Greensboro Road	Toneq McCullough 5th		June 2018	Completed
1750	Award contract for bicycle and pedestrian project on Cleveland Avenue	Toneq McCullough		June 2018	Completed
1751	Award contract for bicycle and pedestrian project on Liberty Street	Toneq McCullough		June 2018	Completed
1752	Award contract for bicycle and pedestrian project on Trade Street	Toneq McCullough		June 2018	Completed
1753	Award contract for bicycle and pedestrian project on Northwest Blvd and 14th Street	Toneq McCullough		June 2018	Completed
1754	Award contract for bicycle and pedestrian project on Hawthorne Road	Toneq McCullough		June 2018	Completed
1755	Award contract for bicycle and pedestrian project on Academy Street	Toneq McCullough		June 2018	Completed
1757	Award contract for child pedestrian safety project on Silas Creek Parkway	Toneq McCullough		June 2018	Completed

1758	Toneq McCullough Request municipal agreement for work on Robinhood	June 2018	Delayed
	Road connecting sidewalk to greenway		
1759	Toneq McCullough Award Curb Cuts project on Liberty St and Main Street (MLK Jr. Dr to 6th St)	June 2018	On Hold
1682	Robert Prestwood Complete Lantern Ridge Greenway	August 2018	On Schedule
1737	Toneq McCullough Complete Development of Program Management Plan (PMP) for all Federal Transit Programs	September 2018	On Schedule
1738	Toneq McCullough Complete Revisions to Public Transportation - Human Service Coordination Plan Update	September 2018	On Schedule
1746	Toneq McCullough Downtown Traffic Signal Cabinet Relocation Project - Provide plans and coordinate change out for 10 intersections	November 2018	On Schedule
1761	Toneq McCullough Complete Annual resurfacing contract projects	November 2018	On Schedule
1683	Robert Prestwood Complete Union Station	December 2018	On Schedule
1762	Toneq McCullough Request for Proposals for Feasibility Study for Current and Future WSTA Transit Needs	December 2018	Completed
1742	Toneq McCullough Complete Bicycle Master Plan	June 2019	On Schedule
1763	Toneq McCullough Complete Old Salem Infrastructure Project (extra time to get tree plantings in based on seasons)	December 2019	On Schedule

Safe and Secure Community

ID	Work Item	Assignee 1	Assignee 2	Due Date	Status
1646	Co-sponsor the annual Neighborhood Association-C Watch Recruitment Fair	Marla Newman Crime		August 2017	Completed
1684	Complete Fire Station 8 construction	Robert Prestwood		September 2017	Completed
1685	Complete District 1 Station	Robert Prestwood		September 2017	Completed
1492	Hire new Police Chief	Derwick Paige		October 2017	Completed
1542	Identify future actions that could increase the City's overall STAR Community score.	James T. Mitchell		November 2017	Completed
1608	Report on additional strategies that can be undertak reduce gang affiliation and violence	Catrina Thompson en to		November 2017	Completed
1764	Evaluate the creation of a Community Education Tea provide additional resources for community education programming.		Marlene Kostyrka	November 2017	Completed
1609	Report and implement expanded recruiting efforts and review current hiring standards to enhance WSPD's recruitment, diversity, and retention		Eddie McNeal	December 2017	Completed
1687	Complete Fire Station #7	Robert Prestwood		December 2017	Completed
1688	Complete Fire Station #9	Robert Prestwood		December 2017	Completed

1765	Work with community partners to create a plan to provide targeted fire and emergency medical services risk reduction programs to schools, universities, laboratory facilities, and senior populations.	Trey Mayo s	Marlene Kostyrka	December 2017	Completed
1782	Expand Trust Talks in partnership with Police	Wanda Allen-Abraha	Catrina Thompson	December 2017	Completed
1460	Provide a report to City Council on the SOAR Progra	Ben Rowe m	Evan Raleigh	January 2018	Completed
1580	Revise the multi-agency Emergency Operations Cen 24 hour per day working team	Robert A. Reece ter		January 2018	Completed
1610	Complete moves into District 1 and District 3	Catrina Thompson		January 2018	Completed
1611	Coordinate a meeting with the Forsyth County DA's Office and other local government jurisdictions to discuss incarceration diversion programs	Catrina Thompson	Angela Carmon	January 2018	Completed
1612	Report on community relations programs, events, and strategies	Catrina Thompson d		January 2018	Completed
1613	Increase neighborhood watch sign-ups and members	Catrina Thompson ships		January 2018	Completed
1614	Engage the community through the expansion of the Police Athletic League	Catrina Thompson		January 2018	Completed
1615	Increase Police Department's capabilities in Spanish language and cultural competency	Catrina Thompson		January 2018	Completed
1616	Provide officer training in implicit bias, community policing, and other community relations strategies	Catrina Thompson		January 2018	Completed

1617	Continue to develop outreach efforts to specific	Catrina Thompson		January 2018	Completed
	populations				
1618		Catrina Thompson		January 2018	Completed
	Expand existing community policing programs such a Trust Talks, Walk and Talk, and Community Priority Patrolling				
1581		Robert A. Reece		March 2018	Completed
	Provide a report on the transition of Emergency Management Department operations and Emergency Operations Center to the Forsyth County Public Safe Facility.				-
1717		Tom Kureczka	Trey Mayo	March 2018	On Hold
	Replace current obsolete Fire Department records management system.				
1583		Robert A. Reece		May 2018	Completed
	Strengthen and re-invigorate the Forsyth County Inci Management Team and the Winston-Salem/Forsyth County Emergency Management Advisory Council	dent			
1469		Carmen Caruth		June 2018	Completed
	Review and implement strategies related to public sa pay included in the most recent compensation study	ıfety			
1532		Greg Turner		June 2018	Ongoing
	Identify an area suitable for providing driver training f Police and Fire Departments and secure funding.	or			
1533		Greg Turner	Trey Mayo	June 2018	Completed
	Review the need for an additional, more centrally loc fire skills enhancement facility. Provide design specifications and identify potential sites.	ated			
1543	STAR Staffing	James T. Mitchell		June 2018	Completed
1584	Coordinate the Complex Coordinated Terrorist Attack grant activities for the next three years	Robert A. Reece		June 2018	Completed

1619	Catrina Tho Conduct department wide de-escalation training for	mpson	June 2018	Completed
	sworn personnel			
1620	Catrina Tho Partner with Human Relations to hold Clergy Trust Talks	mpson Wanda Allen-Abraha	June 2018	Completed
1621	Catrina Tho Partner with Human Relations and local universities to hold Collegiate Trust Talks	mpson Wanda Allen-Abraha	June 2018	Completed
1622	Catrina Tho Report on gang prevention in schools through the SRO program to the gang steering committee	mpson	June 2018	Completed
1623	Catrina Tho Enhance crime reduction strategies to reduce part I (violent and property) crimes	mpson	June 2018	Completed
1624	Catrina Tho Enhance traffic safety initiatives and education to reduce traffic fatalities	mpson	June 2018	Completed
1625	Catrina Tho Review entire department's staffing and deployment in an effort to ensure maximum efficiency and service delivery	mpson	June 2018	Completed
1626	Catrina Tho Review the implementation plan for a fourth police district and provide additional analysis regarding enhanced services and expected outcomes / Continue redeployment study of a Central District and implement, if feasible	mpson	June 2018	Completed
1627	Catrina Tho Continue critical incident training for sworn and select non-sworn personnel	mpson	June 2018	Completed
1628	Tom Kurecz Complete installation of the first phase of the downtown public safety camera project	ka Catrina Thompson	June 2018	Ongoing
1629	Catrina Tho Evaluate mobile command center needs	mpson Robert A. Reece	June 2018	Completed

1700		Scott Tesh		June 2018	Completed
	Perform an Evidence Management (Police Departmer compliance audit	nt)			
1766	Develop a management system for public education materials used by the Operations Division, including order, delivery, and inventory.	Тгеу Мауо	Marlene Kostyrka	June 2018	Completed
1767	Select and implement a functional, job-related fitness program for the fire department.	Trey Mayo	Marlene Kostyrka	June 2018	Completed
1768	With assistance from the Office of Performance and Accountability, conduct a cost-benefit analysis of an in-house fire apparatus maintenance facility.	Тгеу Мауо	Marlene Kostyrka	June 2018	On Hold
1769	Create and implement an active customer satisfaction survey tool.	Тгеу Мауо	Marlene Kostyrka	June 2018	Completed
1770	Develop minimum qualifications and, in concert with the Training Division, implement an acting division chief a battalion chief training program.		Marlene Kostyrka	June 2018	Completed
1771	Conduct a fire deployment needs analysis to include a station location assessment.	Trey Mayo a	Marlene Kostyrka	June 2018	Completed
1686	Award construction contract for the Public Safety Cent	Robert Prestwood ter		September 2018	On Schedule
1578	Perform a regional, coordinated, multi-agency terrorist attack training event.	Robert A. Reece		December 2018	Ongoing
1579	Hold a large community wide drill that includes elected officials	Robert A. Reece		December 2018	Ongoing

1582		Robert A. Reece	December 2018
	Conduct comprehensive elected official emergency		
	operations training		

Ongoing

Service Excellence

ID	Work Item	Assignee 1	Assignee 2	Due Date	Status
1493	Create a "State of the City" video to illustrate how the mission, vision, and values of the City are promoted carried out in everyday operations.			August 2017	Completed
1528	Propose Small-Cell ordinance for City Council Consideration	Greg Turner		September 2017	Completed
1535	Backup AVL manager	James T. Mitchell		September 2017	Completed
1566	Complete employee listening tour	Lee Garrity		September 2017	Completed
1708	Complete the core ring for the City Fiber Network.	Tom Kureczka		September 2017	Completed
1458	Submit an application for the Bloomberg Philanthrop 2017 Mayors Challenge	Ben Rowe ies'		October 2017	Completed
1461	Develop and implement improvements to the automa benefits (open) enrollment tool for better data management and consistency, as well as process improvements.	Carmen Caruth ated		October 2017	Completed
1536	Conduct a study on reorganization of Fleet Services	James T. Mitchell		October 2017	Completed
1551	Evaluate and implement enhanced enforcement of signage within right-of-ways	Johnnie Taylor		October 2017	Completed
1586		Melanie Johnson		October 2017	Completed

	Collaborate with N.C. Dept. of Cultural Resources to determine indispensable archives being kept in storage at 6th/Cherry/Trade Parking Deck.	ge			
1592	Prepare a report analyzing the city's current revenue structure and identify any additional revenue sources			October 2017	Completed
1691	Perform analysis of City Link calls/SRs and provide mapping of calls/SRs	Scott Tesh		November 2017	Canceled
1692	Complete a contract audit of street sweeping services	Scott Tesh s		November 2017	Completed
1701	Evaluate best practices for citizen contact centers. Include a report on resident feedback mechanisms	Shantell Davis		November 2017	Completed
1702	Develop a strategy to train City Link staff to be social media liaisons	Shantell Davis	Eddie McNeal	November 2017	Completed
1537	Conduct a Fleet Services Customer Satisfaction Surv	James T. Mitchell /ey		December 2017	Completed
1538	Standardization of Fleet vehicle purchasing	James T. Mitchell		December 2017	Completed
1541	Contract for comprehensive security assessment of a City facilities (except new and public safety buildings)			December 2017	Completed
1567	Complete Smith Systems pilot program in Sanitation	Lisa Saunders		December 2017	Completed
1568	Implementation of Safety Incentive Program in Utilitie	Lisa Saunders		December 2017	Completed
1569	Evaluate electronic auctions as process for sale of surplus equipment	Lisa Saunders		December 2017	Completed
1570		Lisa Saunders		December 2017	Completed

	Complete financing of \$60 million Water & Sewer Revenue Bonds				
1571	Complete Request for Proposal for Financial Advisor	Lisa Saunders y		December 2017	Completed
1709	Enhance the citizen feedback loop within the CSR system	Tom Kureczka	Shantell Davis	December 2017	Completed
1795	Present a report to City Council on utilization of recreation centers and recommended improvements	William Royston		December 2017	Completed
1462	Complete year two of the classification and compensation study and provide implementation recommendations.	Carmen Caruth		January 2018	Completed
1463	Engage a consultant to evaluate current employee performance appraisal tools and provide recommendations for new metrics based tools with a focus on adhering to performance standards, increas accountability, and instrument validity. Implement recommendations.			January 2018	Completed
1464	Review quarterly supervisor training programs to pro the City's mission and vision	Carmen Caruth mote		January 2018	Completed
1529	Provide a report to City Council on proposed bond projects and associated costs.	Greg Turner	Ben Rowe	January 2018	Completed
1530	Work with Citizens' Capital Needs Committee on possible 2018 bond package	Greg Turner		January 2018	Completed
1572	Report to City Council on 2014 Bond Project Spendir	Lisa Saunders		January 2018	Completed

1574	Report on Debt Service Fund	Lisa Saunders	January 2018	Completed
1593	Prepare an annual report on Community Agency performance	Patrice Toney	January 2018	Completed
1465	Review the customer service excellence initiative	Carmen Caruth	February 2018	Completed
1479	Re-align utility billing and metering operations within Utilities Department to provide comprehensive overs of customer service operations		February 2018	Completed
1573	Prepare fund balance report for fiscal year ended 2016/2017	Lisa Saunders	February 2018	Completed
1539	Complete Central Warehouse enhancements	James T. Mitchell	March 2018	Completed
1575	Review/revise the Purchasing Administrative Policy	Lisa Saunders	March 2018	Completed
1576	Develop and implement the City's "on call" process t services	Lisa Saunders for	March 2018	Completed
1577	Amend City ordinance to revise WSPORS Commiss Members to reflect representation of the membershi		March 2018	Completed
1693	Complete What Works Cities engagements related t performance management and open data	Scott Tesh o	March 2018	Completed
1695	Conduct a City-wide citizen satisfaction survey	Scott Tesh	March 2018	Completed
1710	In collaboration with the Sunlight Foundation, the creation and adoption of an effective Open Data pol	Tom Kureczka	March 2018	Completed

1594	Patrice Toney Prepare and present a trial balanced budget to City	April 2018	Completed
1587	Council Melanie John Complete 2009, 2010, 2011 Official Minutes (Hard Copy to be Bound) – carryover from FY16-17 (Beginning with 2012 strictly digital)	son April 2018	Completed
1696	Scott Tesh Identify potential cost savings through a benchmarking efficiency study	April 2018	Canceled
1451	Angela Carmo Amend the UDO and City Code to incorporate changes due to state law	on May 2018	Completed
1595	Patrice Toney Present the recommendations of the CAAC to the City Manager	May 2018	Completed
1596	Patrice Toney Develop a marketing strategy to notify the public about the FY 2018-19 proposed budget and public hearing	May 2018	Completed
1597	Patrice Toney Prepare and present the FY 2018-19 Balanced Budget	May 2018	Completed
1598	Patrice Toney Present the 2019-2024 Capital Plan	May 2018	Completed
1459	Ben Rowe Review information request mechanism for elected officials and make recommendations to increase the timeliness of feedback	June 2018	Ongoing
1466	Carmen Caru Utilizing Employee Wellness Committee resources, develop and implement a more robust wellness education curriculum designed to address health concerns discovered through biometric screening and reflecting employee health and wellness interests.	th June 2018	Completed

1467	Develop and implement a strategy for diffusion of the City's mission, vision and values into the organizatio culture.			June 2018	Completed
1468	Develop and implement innovative strategies to effectively recruit for hard to fill position, particularly public safety and labor/trades/crafts classifications.	Carmen Caruth in	Eddie McNeal	June 2018	Completed
1480	Begin implementation of Automated Meter Infrastruc (AMI) by hiring program manager.	Courtney Driver ture	Tom Kureczka	June 2018	Completed
1494	Establish a regular and robust marketing campaign t Recreation and Parks	Eddie McNeal for		June 2018	Completed
1495	Develop a plan to improve signage on City buildings	Eddie McNeal		June 2018	Ongoing
1531	Conduct ribbon cuttings for bond projects	Greg Turner	Eddie McNeal	June 2018	Completed
1540	Complete an AVL Cost/Benefit Analysis	James T. Mitchell		June 2018	Completed
1546	Re-routing of refuse routes to improve efficiency by use of automated collection vehicles.	Johnnie Taylor more		June 2018	Completed
1547	Implement plan to improve the appearance of the Cemeteries. (New Evergreen and Woodland)	Johnnie Taylor		June 2018	Completed
1548	Implement plan to improve mowing schedule and maintenance at Winston Lake	Johnnie Taylor		June 2018	Completed
1549	Improve level of custodial maintenance at Clark Can Transportation Center	Johnnie Taylor npbell		June 2018	Completed

1550	Prepare a report on deferred maintenance needs.	Johnnie Taylor	June 2018	Completed
1599	Facilitate the work plan and present the recommendations of the Citizens' Budget Advisory Council (CBAC)	Patrice Toney	June 2018	Completed
1607	Community Appearance Awards program	Paul Norby	June 2018	Completed
1689	Re-design monthly performance indicators report	Scott Tesh	June 2018	Delayed
1690	Establish focus area and objective-level key performa indicators	Scott Tesh ance	June 2018	Delayed
1698	Develop performance management continuous improvement model and open data reporting strategi	Scott Tesh es.	June 2018	On Schedule
1703	Expand utilization of City Link 311 chat feature throug implementation of chat queue, web pop-ups, and increased marketing	Shantell Davis gh	June 2018	Completed
1704	Enhance, expand, and market the City's Web Self-Service Application, add additional SR types and reconfiguration of site to ensure site is more citizen-friendly, include Spanish speaking options	Shantell Davis	June 2018	Completed
1705	Activate reverse calling feature and re-instate phone surveys to improve Customer Satisfaction	Shantell Davis	June 2018	Completed
1714	Increase the usability of the City website's search function.	Tom Kureczka	June 2018	Completed
1715	Connect all remaining City facilities to the City Fiber Network as funding and staff resources are available	Tom Kureczka	June 2018	Completed

1716		Tom Kureczka		June 2018	Completed
	Identify and implement opportunities for consolidation information technology support services.	ו of			
1706	Implement new CSR system to enhance citizen engagement, data utilization and reporting and GIS mapping functionality	Shantell Davis		August 2018	On Schedule
1694	Produce semi-annual strategic plan monitoring repor	Scott Tesh t		September 2018	On Schedul
1697	Provide framework for basic data academy coursewo	Scott Tesh ork		September 2018	On Schedul
1699	Update strategies in the FY 2017-2021 Strategic Pla establish FY 2019 short-term priorities	Scott Tesh n to		September 2018	On Schedule
1711	Support the M/WBE Division with solutions for certification submission, online vendor listings, and tracking P-Card purchases.	Tom Kureczka		September 2018	Ongoing
1713	Review City website needs and propose redesigning website to provide better communication strategies. Complete the replacement of the site's core platform		Eddie McNeal	September 2018	Ongoing
1452	Update the City's ADA/Transition Plan	Angela Carmon		October 2018	On Schedul
1588	Find alternative storage for archives and move said archives to new location	Melanie Johnson		December 2018	Ongoing
1589	Scan archived documents into Laserfiche system	Melanie Johnson		December 2018	Ongoing
1590	Investigate and begin process for Board/Commissior maintenance utilizing Granicus software	Melanie Johnson		December 2018	Ongoing